BUNKER CALLERS TO THE PORT OF DURBAN

A RESEARCH INTO HOW TO GAIN BACK THIS LOST BUSINESS

BY

ROB GARDNER Student No. 204517332

Submitted in fulfilment of the requirements for the degree of MASTER IN BUSINESS ADMINISTRATION

Graduate School of Business, faculty of management

University of KWAZULU – NATAL

Supervisor Professor W Geach

2006

DECLARATION

This research has not been previously accepted for any degree and is not being currently submitted for any degree

Signed Date 2/8/2co7

ACKNOWLEDGEMENTS

The efforts put into completing my MBA have not been mine alone and I would be amiss if I did not acknowledge the patience and support provided by my wife Debbie and my children, Richard, Tatum, Lauren and Natalee, without their encouragement I would not have completed the course.

The groups to which I was a part of during the first two years consisted of some very talented people who pulled me through on subjects where I was floundering and I thank them for their support.

The work that has gone into this dissertation has been a shared experience. I have had the support from numerous organisations and individuals, who have all given freely of their time and expertise. ASABOSA, IBIA, the NPA, SAPREF, and many private individuals have all given me their assistance in compiling this dissertation.

Professor Walter Geach was kind enough to take on the job of supervisor and I thank him for his help and guidance

Executive Summary

The dissertation sets out to identify the reasoning behind why there has been a decline in bunker callers to the port of Durban at a time when there has been an increase in shipping activity and other ports around the world have experienced rapid growth in their bunker markets.

It was first necessary to establish that there has been a fall off, what the economic impact of the fall off was and then to analyse the current operational procedure and the strengths and weaknesses of the port.

The ports of Singapore and Gibraltar are looked at as they are two ports where bunkering has grown over the period Durban has seen a decline. The SWOT analysis of Durban takes into account the survey that was conducted by IBIA to ascertain what were perceived to be the main factors behind South African ports losing bunker business

The type of ship that calls at Durban for bunkering and what is the most common voyage route are identified. It was found to be a handy size ship with the last port of call being a South American port. The cost for the voyage and the port call at Durban are calculated to work out the maximum time the ship should be at Durban from arriving outside to once again sailing. It is found to be twelve hours.

The relationships of the parties to the bunker operation are analysed to see where it would be possible to introduce efficiencies to the supply chain and how to reduce the overall port stay to under twelve hours. Over an above this the port costs are reviewed as there are areas where discounting could be introduced to once more encourage owners to call

A major stumbling block to the whole process is the unreliability of supply with the port being unable to provide bunkers 11% of the time. The need to address the stock management problems experienced by the majors is vital to the success of promoting Durban as a bunker port and ways of achieving this are proposed.

TABLE OF CONTENTS

		Page
Chapte	er 1	
1.1	Introduction	1
1.2	Background of the study	3
1.3	Motivation for the research	10
1.4	Value of the research	11
1.5	Problem statement	11
1.6	Objectives of the study	13
1.7	Research methodology	14
1.8	Limitations of the research	15
1.9	Structure of the dissertation	15
1.9.1	Chapter 2	15
1.9.2	Chapter 3	16
1.9.3	Chapter 4	17
1.9.4	Chapter 5	17
1.10	Conclusion	18
Chapte	er 2	
2.1	Introduction	19
2.2	Singapore	20
2.3	Gibraltar	22
2.4	Argentina	24
2.5	Durban bunker market	25
2.6	SWOT analysis of Durban	26
2.6.1	Strengths	27
2.6.2	Weaknesses	28
2.6.3	Opportunities	33
2.6.4	Threats	34
265	Summation of the SWOT	35

2.7	Supply chain management	36
2.8	Strategy	38
2.9	Conclusion	39
Chapter	3	
3.1	Introduction	40
3.2	Bunker market determinants	41
3.3	Bunker supply chain relationships	41
3.4	Bunkering decision	45
3.5	Ships routing	45
3.6	Voyage costs basis Durban bunkering option	46
3.7	Revenue saved or earned by using Durban	48
3.8	Supply	49
3.9	Delays by supply chain participants	51
3.10	Conclusion	52
Chapter	4	
4.1	Introduction	54
4.2	Current modus Operandi	54
4.2.1	Voyage routing decisions	54
4.2.2	Agency function	55
4.2.3	National Port Authority Function	56
4.2.3.1	Pilot Service	56
4.2.3.2	Tugs	57
4.2.4	SAPREF Bunker Control	57
4.2.5	Sailing	58
4.3	Bunker barge option	59
4.4	Port costs	61
4.5	Agency costs	63
4.6	conclusion	64

Chapter 5		
5.1	Introduction	65
5.2	Platts-Gregory Procedure	65
5.2.1	Stage 1	65
5.2.2	Stage 2	67
5.2.3	Stage 3	70
5.3	Port Efficiencies	71
5.4	Port costs	73
5.5	Bunker supply	74
5.6	Conclusion	75
Reference	es	77
Glossary		79

List of Tables

		Page
3.1	Port costs basis GRT 16442	47

List of Figures

		Page
1.1	Freight market Index	1
1.2	Bunker callers in the port of Durban 1996-2004	6
1.3	Total sales, period 1991-2004	7
1.4	Rand/Dollar exchange rate	9
2.1	Durban bunker prices	20
2.2	Singapore bunker sales	22
2.3	Gibraltar annual bunker sales	23
2.4	Routing of bunker ships	26

Appendices

1.	IBIA Summary of Bunker Shrinkage Survey
2.	SAFREP Report sample
3.	NPA Durban Daily Port list sample
4	Chevron typical results for MFO 180 cst
5	Ship's Agents record of times for bunker ships as provided by ISS-Voigt and John T Rennies
6	Port Slot Berthing Records
7	Ethical Clearance

1.1 INTRODUCTION

World shipping activity over the last three years has seen an increase in demand for ships and freight rates have climbed considerably on the back of that rising demand.¹ World trade has increased and with South Africa's strategic positioning, it would be reasonable to expect that a spin off of the increase in shipping activity would be an increase in ships calling at South African ports for bunkers and replenishment of stores.

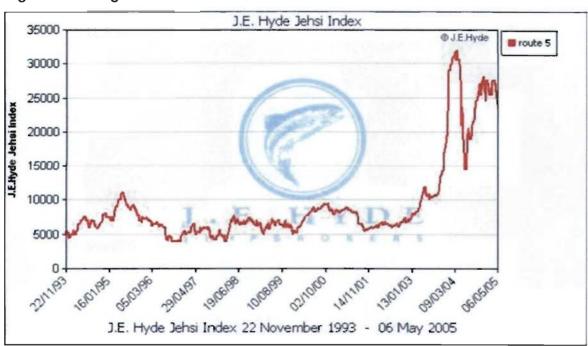


Figure 1.1 Freight market index

Bunkering is the supply of fuel oils to ships. The word originates from the days of coal fired engines, with the bunker being the place on board the ship where the coal was stored. Today it refers to marine fuel products such as the following:

Heavy fuel oil (HFO/IFO/MFO): usually in the range of 120cst through to 380cst, this product is used for the running of the ship's main engine whilst on sea

_

¹ JE Hyde Jehsi Index

passage, with the average ship burning around 22 metric tons per day². The trend today is for more and more ships to use 380cst and in Singapore, the world's biggest bunker port, we are seeing an increase in the sale of this product.³

Marine Gas Oil (MGO): this product is a distillate and is fairly well refined. The ship's generators are run on it and when the ship is looking to come into port the main engines are changed over to gas oil, as it allows for quicker responses from the main engine. A ship will burn around 1.8 to 2.5 metric tons per day⁴.

Marine Diesel Oil (MDO): this is not as refined as gas oil but costs around \$10.00 less than MGO. It serves the same function as MGO.

Modern ships are being built so as to limit their need for MGO and MDO and are now able to maneuver whilst still burning heavy fuel oils⁵.

Geographically South Africa is ideally positioned to take advantage of the east – west trade of ships opting not to use the Suez Canal on their way up to Europe, as well as the increase in shipping activity from the Far East to the west coast of the African continent and the trade between the east coast of South America and the Far East.

The port of Durban handles approximately 70% of all the bunker ships that call at South African ports⁶ and will appropriately be the focus of the study into the decline of the number of bunker callers. The other bunker ports are Cape Town and Richards Bay, although the latter caters mostly to the supply of ships that are working cargoes in the port. It is interesting to note that the bunker volumes from

⁴ Average figures taken from records of Congen Charter Parties reflecting agreed consumption rates

² Figures as supplied by Atlas Trading & Shipping a grain trader operating ships trading South America & South Africa

³ Port of Singapore bunker statistics

⁵ European Commission – Study/C.1/101/2002. Advice on impact of Reduction in sulphur content of marine fuels marketed in the EU

⁶ Ian Grayston September 2005 IBIA South Africa circular to members

this port have increased by some 25% which is attributable to the increase port activity both on the coal export and the general cargo. South Africa has very little opposition in bunker supply on a cost basis from it neighbours, extending as far up as Lagos on the west coast and Aden on the east coast of Africa. South Africa is in fact the cheapest supplier of bunker fuel in the Southern Hemisphere. The main competitor for the trade going through to Europe is from the Canary Islands.

1.2 BACKGROUND OF THE STUDY

There has been a marked decline in the number of ships calling for the sole purpose of bunkering¹⁰. The Association of Ships Agents and Brokers of Southern Africa, (ASABOSA), whose members rely on the bunker ship market as a significant contributor to their overall revenue, felt that it was essential to establish what the economic impact of a bunker caller was to the city of Durban¹¹. At this point it is important to mention that this situation is not restricted just to Durban, it has also had a serious impact on the bunker business in Cape Town.

Durban however handles approximately 70% of the South African bunker business¹² and it was felt that as the main economic factors, being the cost of bunkers and the NPA charges are common to both ports that the study of the main port would suffice as a model for both. Information from the IBIA, South Africa (International Bunker Industry Association) suggest that the problem is also greater in Durban which in 2004 saw a decline in overall bunker sales of 20% whilst Cape Town is down by 5% for the same period.

⁷ Ian Grayston's September 2005 IBIA South Africa circular to members

⁸ Taken from regularly published bunker prices from companies such as OW Bunkers and Cockett Marine

⁹ OW Bunkers bunker price records

¹⁰ NPA statistical records

¹¹ Minutes of ASABOSA National Council and branch meetings recorded this fact.

¹² Ian Grayston's September 2005 IBIA South Africa circular to members

impact of the loss of bunker callers to Durban is calculated at R488.7million in direct first round expenditure and if a multiplier effect is taken into consideration then the total loss equated to 2005 figures is R838 million per annum.

Coupled to the report conducted by Professor Jones, the IBIA South Africa (International Bunker Industry Association) has also noted with concern that there is an overall decline in the sales of bunker fuel in South Africa

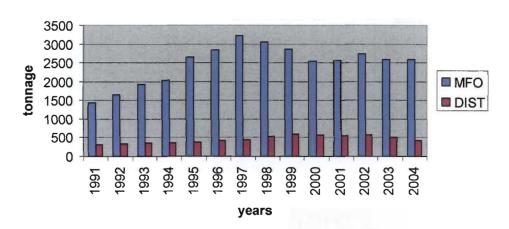


Figure 1.3: Total Sales Period 1991 -2004 000mts

Source IBIA South Africa September 2005

Their figures indicate that there has been no effective and sustained growth in the industry over the last 10 years, with total sales in 2004 being less than what was achieved in 1995. There was steady growth from 1991 to 1997, thereafter sales have declined and are now in fact 25% less than what they were in 1997. During the period 2000 to 2004, whilst it appears that sales are recovering it has in fact been a case of 7% increase in the 2001/2002 period, followed by a decrease of 6% in 2002/2003 and a recovery of 6.8% in 2004. This in effect means that sales have grown by only 2% overall over this period. At this growth

-8-

rate it will take the industry a further 12 to 13 years to get back to where they were in 1997¹⁵

It is felt by industry¹⁶ that a contributing factor to the recent decline in bunker business (since 2002) is that the National Port Authorities did away with the concession given by discounting pilot services. Up until the end of the financial year 2002 the NPA gave a 50% discount on the cost of the pilot¹⁷.

Example: vessel with a gross tonnage of 18000mt

Pilot service in 2002 cost R3200.04

Pilot service in 2005 cost R14757.86

This equates to an increase of 350%

More importantly is the fact that in 2002 the NPA looked to realign their port charges to realistic figures and to do away with the wharfage charge that had been raised against cargo interests¹⁸. The goal was to charge ship related costs against the ship. The drive to restructure the tariff occurred at a time of a steeply depreciating Rand¹⁹, which served to absorb much of the impact of the tariff increases that were implemented.

According to figures obtained from Nedbank in September 2005, the exchange rate in January 2002 was in the range of R8.50 to the USD, in July of the same year the Rand had lost value and was trading at R12.00 to the USD. This equated to a 40% decline in value. At the same time the port costs were increased by an average of 31%²⁰ and so the impact of the increase in tariff was not initially felt by the shipping lines.

¹⁶ ASABOSA petitioning to the NPA at the regular meetings between the two parties in this regard is in their minutes of those meetings

¹⁵ IBIA Circular September 2005

¹⁷ NPA published tariffs reflected this discount and its demise over the years that it was phased out

¹⁸ ASABOSA /NPA meeting minutes record this change of tact by the NPA or Portnet as it was then referred to.

¹⁹ Nedbank September 2005 exchange rate figures as reflected in figure 1.4

²⁰ NPA annually published tariff book

Singapore is the number one bunker port in the world²³ and as a large percentage of world trade is now generated in the Far East, ship owners sailing to or from this region will always consider every port against Singapore.

The Canary Islands are the next logical place to bunker if the ship has bunkered at Singapore and wants to avoid calling Durban on the way to Europe. They are also an option if calling West African ports, as the sailing distance is not far depending on the ships next intended port of call.

San Lorenzo and Santos are recorded as frequent last port of calls in research carried out on the number of laden bunker ships calling Durban on their way to the east,²⁴ as well as many of the ships returning from the east empty.

Bunker statistical figures²⁵ reveal that South Africa is competitive on the price of IFO 180cst, with the only area where there is a short coming is that we do not supply fuel of 380cst. The cost of distillates, MGO and MDO is however far higher than Singapore or Rotterdam but is competitive with the price offered in South American ports.

All of the above factors have had a role to play in the declining bunker business and it would not be possible to conduct research into how to encourage bunker callers unless all of the above are taken into consideration.

1.3 Motivation for the Research

The motivation behind this research is to identify what factors relating to bunker ports can be considered from a South African context and utilized, so as to make

²⁵ OW Bunkers price lists 2002 to 2006

²³ European Commission – Study/C.1/101/2002. Advice on impact of Reduction in sulphur content of marine fuels marketed in the EU

²⁴ NPA SAFREP records of port callers August – November 2005

the choice of bunkering at Durban one that owners will always take into consideration when considering voyage routing and costs.

1.4 Value of the Research

It is the goal of this research to find ways of encouraging ships to once more call at Durban for their bunker requirements. If this can be achieved not only will there be a positive economic impact to the city, but there will also be a greater level of communication between all role players who presently appear to work in isolation.

1.5 Problem Statement

All of the factors outlined in the background information are not controllable by the ships agency companies. The National Port Authority is able to assist in offering a discount on the port dues, but they cannot offer discounts on actual operations, as these have a cost factor which needs to be covered²⁶. It is also the NPA's opinion that they should not be the party discounting their services for the benefit of everyone else and they would like to see other parties in the chain offer incentives²⁷.

In a meeting between ASABOSA, Engen's Drikus Kotze and IBIA's Chairman, Andre Baard to discuss the bunker problems in February 2006, Engen advised that the bunker fuel price is based upon international crude oil prices. It is a byproduct of the refining process and is not the oil majors' main concern. Their aim is to obtain as much white oil products from the crude oil and to minimize the amount of residue left. The final quantity of bunker fuel produced is dependent upon the crude slate and what white oil requirements need to be met. This apparently makes it difficult for the majors to predict what volume of fuel oil they

²⁶ NPA/ASABOSA bunker meeting October 2005

²⁷ Bunker forum meeting April 2006

will have for sale each month. The sale of this commodity as bunker fuel is the cheapest option to the majors. The alternative is to export it to other ports, but with the present world shipping prices²⁸ this is a more expensive option. It is therefore in their best interest to keep the price competitive and encourage bunkering activities.

The Rand Dollar exchange rate is not something we can depend upon, it is rather something we need to take into consideration as a short term factor. The tendency in the past to look at the Rand's decline against the dollar as a long range factor has perhaps contributed to the present decline in business that we now have.

A survey was conducted by IBIA (Appendix 1) into what was felt to be the major factors responsible for the decline in bunker sales and whilst there are many factors reflected in this survey, two factors stood out well above the rest. Interestingly enough they are only two factors that it is possible to control, the feast or famine effect of bunker supply from the majors and the time/cost factor. A bunker call is a cost call; there is the cost of the port charges, the cost of the bunkers and the cost in terms of time that the ship loses whilst she is in port taking bunkers. The cost of a ships time in port is quantifiable, it is the daily charter price that the owner could obtain or that the charterer is paying.

This research will look at the hypothesis that if we can decrease the time the ship spends in Durban receiving bunkers we will make the overall cost to the owners cheaper and thereby encourage them to use Durban as their bunker port of choice. Effectively this will mean looking at the supply chain in its current form and identifying processes within the operation that can be streamlined or changed to improve overall efficiency.

-

²⁸ JE Hyde Jehsi Index

Unfortunately if we do not have a reliable stock of the product then regardless as to how fast we can deliver we will be viewed as unreliable²⁹. The promotion of Durban as a world bunker port can only be achieved if both of these factors are resolved.

1.6 Objectives of the Study

This study will look to achieving the following

- Identify the types of vessels that call at Durban for bunkering
- Identify the trade routes for the most common bunker callers
- Analyse all service providers current modus operandi and supply chain
- Analyse other ports, particularly Singapore and Gibraltar as to how they
 provide service to the bunker trade and determine whether there are any
 efficiencies that could be adapted to improve turn around time at Durban.
- Review the options of barge verses pipeline delivery
- Analyse the supply chain and the parties involved and their relationships
- Establish what value added services Durban can and does presently offer
- Establish workable ways in which all role players in the bunker operation can shorten the time the ship spends in port.

1.7 Research Methodology

The research will be mainly of a quantitative nature, in that it will seek to evaluate relationships using numerical techniques such as statistics. Most of the information that will be relied upon will be of a secondary data nature. Such data will consist of written text, published and unpublished articles, minutes of meetings held between various role players and case studies. It is hoped to be able to collect primary data directly from ship owners and charterers, although

²⁹ Email communications received by ASABOSA members from principals confirm that they view our bunker supply as unreliable

- 14 -

past experience in this regard has however yielded very little information³⁰. Case study information on other ports which have successfully built up their reputations as bunker ports will be reviewed. The quantitative research will also be backed up with interviews of the main players within the industry to ensure that the research is addressing the important issues.

An advantage of using more than one method is that it allows for triangulation to take place. By using different data collection methods within this research project it ensures that what the data is saying is properly interpreted.

1.8 Limitations of the Research

The research being undertaken is new to the South African context and will be of an exploratory nature. The shipping industry is one that is governed by supply and demand³¹ and the world markets are constantly evolving and changing. The port of Durban does have restrictions on the size of ships that are able to use the port and so the focus of the research will have to be kept within these boundaries³².

Durban Port restrictions

Daylight

Length Overall - 244 meters

Beam - 35 meters

Draft - 11.90 meters

Night time

Length Overall - 200 meters

Beam – 30 meters

Draft -11.90 meters

³⁰ Past requests by ASABOSA to its members requesting feedback from their principals has not yielded significant repsonse
Tutorship Economics of carriage by sea

³² NPA published port restrictions in Ports of Southern Africa 2006 edition

Even within these boundaries there is still a wide spectrum of examples to be chosen from which may not give the same answers. This research will therefore focus on the handysize market of ships which are able to use Durban as a port of call and have a gross tonnage in the 15000 to 20000mt range. This range was noted from port lists to be the most common group of bunker callers over a three month period.³³

The agency industry is also very competitive and obtaining information from other agents may not always be possible and so any research will have to be based on neutral organisations statistics and to a degree generalistation of world trade factors.

It is envisaged that the nature of change that will need to be embarked upon will be capital intensive and that there will need to be structural changes as to the way the bunker fuel is delivered. None of these proposed changes can be accomplished overnight and so whilst the hypothesis might be proved in theory there will be a considerable time lag before we see any experimentation confirming the recommendations.

1.9 Structure of the Dissertation

1.9.1 – Chapter 2

In this chapter the available literature on the subject of the economic impact of bunker ships on a port and why they are beneficial to the port will be reviewed. In this regard work by Professor Trevor Jones: The Provision of services to Bunker Callers in the port of Durban – A Survey of the Economic Impact on the Durban Metropolitan Economy, University of KwaZulu – Natal, 2005, and the Bureau of Transport (BTE) Regional

³³ NPA SAFREP reports August to November 2005

Impact of the Port of Mackay, February 2001 will be used to establish the fact that the area being researched is of importance.

Other literature commenting on the success and failure of certain policies adopted by ports in the handling of bunker business will also be reviewed as this will help to establish exactly where Durban is in respect to her opposition. A SWOT analysis on Durban as a bunker port will be carried out to identify her strengths and weaknesses. The supply chain and its current dynamics will be analyzed to see where there is scope for improvement through operational efficiencies or through vertical integration both forward and back along the chain. This will be used in conjunction with the Platts-Gregory procedure to give a good base as to the extent of the problem and to identify what the current supply chain is offering and what in fact the ship owner wants. This will allow the formulation of a strategy in how to analyze the present situation and what factors need to be considered in the research methodology.

• 1.9.2 – Chapter 3

The background and history of Durban bunkering will be reviewed in this chapter, as will world trade patterns and voyage costs for a typical bunker caller. Qualitative survey figures supplied by the NPA will be used to give the present and past position of Durban and confirm that there has been a decline in the bunker callers. These figures will also be used to establish what type and size of ship, as well as her trading routes can be used as a model for the discussion on reducing time in port and thereby reducing costs. The figures supplied by the IBIA and from various publications such as Fairplay will be used for accurate data on world bunker prices and the charter market.

Research into actual costs over the period where a recorded decline of bunker callers was noted will be calculated and the potential savings possible by implementing time saving techniques will be reviewed to ascertain their significance.

The role players within the bunker industry will be identified and the part that they play will be reviewed. This will be done taking into cognizance the delays along the supply chain that are reflected in the sample of 71 bunker callers that called over the period of the first ten months of 2006

1.9.3 – Chapter 4

The hypothesis of this research is that less time in port will be a considerable saving to the ship owner. The strategy formulated in chapter 2 will need to be put to the test. The Platt – Gregory model analyzed in chapter two will be completed to reflect the bunker market requirements and achieved or envisaged performance. There is no possibility of implementing the proposed changes within the short term and so this testing with be of a theoretical nature. Nevertheless the figures used will be from the world market and will have a realistic bearing on the problem.

• 1.9.4 - Chapter 5

The research that has so far been collated is put into practice and the results of the research are then verified to see if in fact the findings will make a difference to the number of bunker callers that come to Durban. From the theoretical results obtained it will be possible to approach the major role players within the industry and the city to try and fast track some of the areas of improvement that have been identified. This chapter is of great importance in that it highlights future areas of study in an area where very little study has been undertaken before. Future areas of

research that can be reviewed are the bunker products that the port supplies, the berthing options provided for bunker ships and the proposed widening of the harbour entrance, which will result in a change in the types of ships able to call at Durban.

1.10 Conclusion

The research into how to encourage owners and charterers to view Durban as their bunker port of choice when they are calculating voyage estimates is one that will prove beneficial to the economy not just of Durban but also of South Africa.

A theoretical model will be developed that will take cognizance of all the cost factors and will focus on reducing those costs. The reasoning for this approach is that the cost implications to shipping are the only quantifiable factors that are controllable.

It is hoped that by giving the theoretical hypothesis, the major role players within the port and the city will be encouraged to embark on their practical requirements. This in turn will ensure that Durban is a successful bunker port

Chapter 2

2.1 Introduction

The significance of the bunker industry and the benefits that it brings to the local economy has not been lost on numerous ports around the world and these ports have been very active in trying to encourage this business³⁴. The Bureau of Transport Economic Report on the Regional Impact of the Port of Mackay indicates that for every \$1 million of output generated within the port, there is a direct effect of 7.4 jobs generated, with a flow on effect of 10.1 making a total impact of 17.5 jobs generated. It goes on to suggest that each cargo working vessel that calls in the port is responsible for the creation of 3.3 jobs per year.

The Jones report³⁵ indicated that the direct loss to the port of Durban in monetary terms for each bunker ship that did not call was in the region of R1.3million. This was based on a bunker price of \$240/tonne for fuel oil and \$430/tonne for gas oil. As Fig 2.1 illustrates the average price of bunkers today is \$317/tonne for fuel oil and \$580/tonne for gas oil³⁶, which makes the loss revenue per ship at R1.5 million.

Port Costs R75215.00

Bunker costs @ R7.00 to the USD R1430730.00

Agency Costs³⁷ R10040.00

Total R1515985.00

³⁴ Marketing correspondence from the ports of Singapore and Gibraltar as well as the IBIA port reports show there is an emphasis on promoting bunker callers

³⁵ The Provision of services to bunker callers in the port of Durban

³⁶ OW Bunker Figures 2002 -2006

³⁷ As per figures established by Professor Jones in his report to ASABOSA

The significance of the impact of these lost ships in terms of job opportunities lost is high, if the BTE report figures are used as it equates to 643 direct jobs and 1522 overall.

In order to highlight the efforts that need to be made to encourage the growth of bunker business the ports of Singapore and Gibraltar will be discussed as will the efforts of other closer ports to obtain business away from Durban.

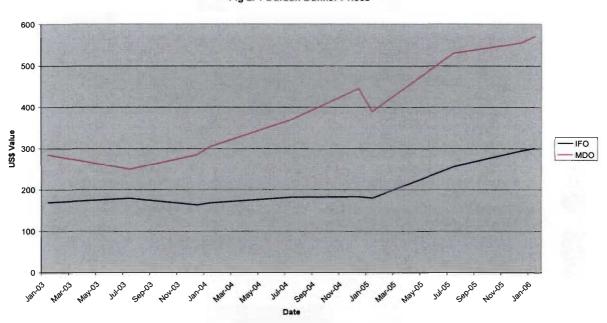


Fig 2. 1 Durban Bunker Prices

The graph illustrates the somewhat rapid rise in the price of distillates at Durban and the increase in IFO since January 2005

2.2 Singapore.

Singapore is the world's busiest port, attracting 135386 calls in 2003.³⁸ It is the dominant player in the bunker industry due to its geographical position, its role as

-

³⁸ Singapore Port Authority published figures

a major refinery and as a hub port for containers. It has a refining capacity of 1.2million barrels per day which allows for the sale of 20.4 mt of bunkers. From 1999 through to 2003 the port has shown a 15.2% increase in bunker volumes sold³⁹.

The port actively encourages bunker callers and has introduced 380cst to meet the growing demand for this product. Sales figures suggest that the volume of IFO 380cst has a higher sales potential than the IFO 180cst⁴⁰. They have also introduced a special bunkering anchorage scheme, known as SBA. These have proved popular in keeping the cost to ship owners down and some 7 million tons of bunkers sold, have been through the SBA slots. The port added a further four of these slots in February 2006 due to the demand from owners who enjoy a 40% rebate on port costs when opting for these slots⁴¹.

The Maritime and Port Authority of Singapore, the equivalent to our National Port Authority, has introduced the Singapore Standard for Bunkering. This is known as the Code of Practice for Bunkering by Bunker Tankers, or CP60, and as of May 2005 all bunker suppliers, bunker craft and surveyors had to comply with these regulations. GAC Bunker Fuels Representative, Madeline Lee has stated in the IBIA web site port report on Singapore, that this initiative has been copied by other ports. Correspondence from the Gibraltar Port Authority indicates that they are one such port that has followed this initiative 42.

⁴² IBIA port report on Gibraltar

³⁹ European Commission – Study/C.1/101/2002. Advice on impact of Reduction in sulphur content of marine fuels marketed in the EU

⁴⁰ Singapore Economic Development Board 2004

⁴¹ Welcome address by the Singapore Minister of State Finance & Transport, Mrs Lim Hwee Hua, at the 14th Singapore International Bunkering Conference 27th September 2006

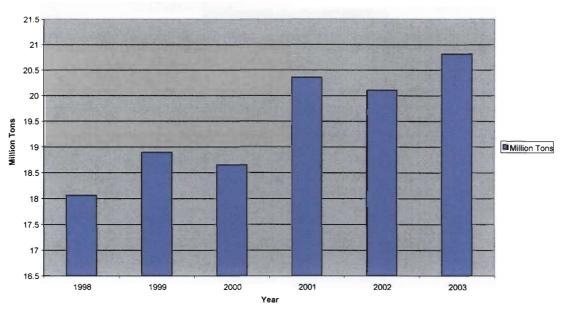


Figure 2.2 Singapore Bunker sales

Source: Singapore Economic Development Board, Feb 2004

2.3 Gibraltar.

The Government of Gibraltar stepped in to promote the port as a bunker port and whilst the initial success was based on gaining bunker business away from Spanish ports, the growth has more to do with the proactive input of all the role players. The Minister for Trade, Joe Holliday, states in an interview with Gibraltar Shipping Show case, 2005, that whilst part of their success is related to their geographical position, it has more to do with their reputation for efficient service, high quality and competitively priced bunkers, as well as the implementation of the Bunkering Code of Practice.⁴³

One of the attractions of the port's position is that vessels do not need to deviate from their course in order to obtain bunker services. The fact that bunkers can be

_

⁴³ Interview of the Minister of Trade, Joe Holiday with the Gibraltar Shipping Showcase June 2006

taken by barge at anchorage is also an asset. The bunker business at this port has grown from 1617 ships in 1991 to 5367 bunker callers in 2005.⁴⁴

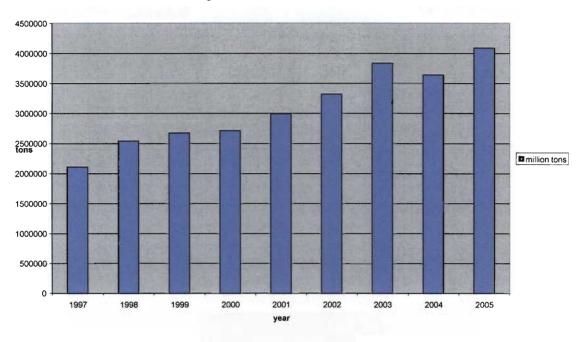


Fig 2.3 Gibraltar Annual Bunker sales

Source: Gibraltar Port Authority

The above graph reflects an increase of 94% in bunkers sold over a period where sales in South Africa have shown a 25% decline (figure 1.2). Gibraltar is not seen as a competitor to South Africa in the supply of bunkers, but is used as an example due to the fact that it too, is strategically positioned. Admittedly with over 80000 ships sailing through the Western Entrance to the Mediterranean it has a far larger target market⁴⁵, but it also has more competitors for bunkers than South Africa, in that ships calling there have the option of bunkering Singapore, Colombo, Aden, Port Said, Rotterdam and numerous other ports, both in the

⁻

⁴⁴ IBIA port report on Gibraltar, with a cross check using the European Commission – Study/C.1/101/2002. Advice on impact of Reduction in sulphur content of marine fuels marketed in the EU

⁴⁵ European Commission – Study/C.1/101/2002. Advice on impact of Reduction in sulphur content of marine fuels marketed in the EU

Mediterranean and the European coast. Yet despite this, it is showing a healthy industry that is growing both in number of ships and tonnage sold⁴⁶.

2.4 Argentina

Research of the ships calling at Durban for bunkers⁴⁷ shows that a large portion of these ships are either on their way from or on their way to ports in Argentina. The option is always there for the owner to load sufficient bunkers at Singapore for refueling in Argentina and there again taking sufficient so that there is no need for the ship to stop here on its way East. Research figures show that this does not always happen, with there being a fairly large quantity of these ships calling at Durban. Knowledge of the bunker market there is needed in order to ascertain the reasons for this and hopefully capitalize on it.

The IBIA port report on Argentina states that ninety percent of the bunker trade is based around the ports on the Parana River, Rosario, San Lorenzo, and Buenos Aires. Bahia Blanca, which is to the South of Buenos Aires, is also an active load port and offers bunker facilities. It caters for 20% of the country's bunker business with the ports on the Parana River accounting for the other 80%. The country handles in the region of 650000mt of bunkers per annum. The bunker market is a free market with the majority of the fixtures being spot⁴⁸. The price is based on the WTI crude index and the fuel prices in the US Gulf. Prices quoted are higher than South Africa which links its price to the Singapore price.⁴⁹

According to the IBIA report the market is not growing and recent crisis with the economy and the bunker market have not helped with building the reputation for

⁴⁶ Gibraltar Port Authority figures

⁴⁷ NPA SAFREP statistics over the period August to November 2005.

⁴⁸ IBIA Port Report on Argentinean Ports and bunkers

⁴⁹ Regular presentation of bunker prices by publications such as Fairplay and Cockett Marine bunker Market Report for example Sept 7 2005 which reflects a difference in MFO of \$10.00 per ton

From this it will be possible to ascertain some of the opportunities and threats that are available or are posed to the port. This is important as the Platts-Gregory procedure will be used to ascertain the current market position of the industry.

The Platts-Gregory procedure has three phases. It firstly looks to identify the threats and opportunities of the market, what the market wants and how the present operation functions. The second phase is to look at how the existing operation is working and finally to identify what needs to be done in order to improve the service being offered to the customer.

2.6.1 Strengths

- Geographical position: The port is ideally situated to cater for trade coming from the Far East and India through to Africa and South America. Trade from West Africa through to the Far East and up to the Middle East. Similarly ships loading in South America for the Far East and India can make use of Durban for bunkering. The distance from Bahia Blanca to Durban at 4540 nautical miles is approximately midway between the load ports and Singapore, a further 4843 nautical miles, thereby allowing ships to maximize cargo intake.
- Durban is the home to two of the countries biggest refineries, SAPREF refines on behalf of BP and Shell and is responsible for 35% of the country's refining capacity and Engen which refines a further 30%.⁵¹The bunker fuel produced is of a good quality and there are seldom disputes as to the quantity supplied⁵²
- The bunker industry complies with the IMO Marpol Annex VI and all other International safety and quality standards. Of significance here is that the

51 Creamer Media publishers of Engineering News 12/09/03

⁵² On going communications with owners and SAPREF reveal that the disputes as to quality are minimal and where there are problems these are quickly resolved. This was evidenced in October 2006 when off spec IFO was supplied and SAPREF immediately contacted all affected parties to resolve the problem.

South African Government has still to become a signatory of the is agreement⁵³

- Safe harbour with highly trained pilots, powerful tugs and secure quays
- Safe anchorage with no danger of pirate attacks. Vessel Tracking System (VTS) also assists in advising the ship should they be in danger of dragging the anchor or coming too close to other vessels.
- High standard of agency service is offered.⁵⁴ The communications systems and infrastructure available allows owners, charterers and ships masters to know what the current situation is with regard to the port call on a 24 hour 7 days a week basis
- High quality auxiliary services from ship chandlers, ship repair industry, electronic technicians, laundry, ships spares delivery, hotels and transportation for on signing and off sign crew and easy arrangement for the delivery of cash to master makes the port an ideal stop over for owners who require prompt services in the short duration that a bunker call usually is.

2.6.2 Weaknesses

A survey was conducted by IBIA South Africa in June 2006, (Appendix 1) initially among their membership to ascertain a list of the factors they felt had caused the shrinkage of the bunker business in South Africa. There were 16 factors identified and a survey was sent out to the greater shipping community to ascertain the top 10 factors industry felt were the chief problem areas. The response to this survey were received both verbally and in writing with the following percentages make up of those replying

Ships agents 46%

Bunker Traders 33%

⁵³ Dag Olav Halle of DNV Petroleum Services in his report on Marpol Annex VI Implementation of the 19 July 2005

Marketing report feedback received by South African ships agencies on their travels throughout the world.

Barge owners 7% Ship owners 7% Oil Majors 7%

The survey scores were derived by taking the top four reasons given by each participant and weighting these with a reverse value from 4 to 1 and then adding up the accumulative scores to obtain the top ten reasons. These are listed below but where the area overlaps or could be considered as the same root cause, for example poor service levels in port, bunker callers not a priority for the NPA and lack of competent pilots, they are seen to be related items and consequently grouped together.

- High port costs. A cost comparison for an 18000GRT ship calling at Singapore, Gibraltar and Durban gives the following port costs. Singapore US\$2000; Gibraltar US\$1821; Durban US\$11723. These figures were supplied by ISS Ships Agents at the respective ports, with the exchange rate being taken as R14.00 to the Pound and R7.30 to the US Dollar, which prevailed at the time of the inquiry. Part of the reason for the large discrepancy is due to the other ports being able to supply bunkers at the outer anchorage and therefore not requiring the service of tugs.
- Unreliable product supply. The port suffers from a feast or famine scenario with bunkers not being readily available on too regular a basis. Figures supplied by Engen reflect that so far in 2006 the port has not been able to offer spot fuel oil for 30 days and spot distillates on 10 days. Figures taken back to 2002 reflect that there has been no availability of spot MFO or distillates on 113 days or 11% of this period⁵⁵.
- Poor service levels from the port. The contention is that there are regular delays in obtaining pilot service. Coupled with this is the perception that

⁵⁵ Figures of daily price and availability of bunkers as provided by Engen over this period reflect those days when either MFO or distillates have not been offered to the market. The reasoning being given as not available.

bunker callers are not a priority for the NPA and that the port lacks sufficient competent pilots

- Oil Majors do not perceive bunkers as a priority. It has been regularly stated by all of the representatives of the oil majors at the various bunker discussion forums that their business is white fuels and that bunker fuel is of less value than the crude oil from which it is derived. The general lack of communication from the Majors and SAPREF when there is a shortage of bunker product also bears testimony to this fact⁵⁶
- Poor service from the oil majors: this is both from the bunker brokers point of view in trying to obtain product and from the ship's agency point of view when bunkers are fixed directly with an oil major. It is a common occurrence for the oil major to delay advising bunker control of the stem,⁵⁷ which in turn makes it difficult for the agent to obtain priority for his ship.
- Expensive MFO, MDO and MGO prices. Durban supplies only 180cst fuel. It is priced low, but it does not match the price of Singapore or Rotterdam 380cst⁵⁸. Our distillate prices are not competitive with Singapore or Rotterdam's pricing and we are regularly in excess of \$40 per ton more expensive.⁵⁹
- Port restrictions. The port has a maximum draft at the entrance of 11.9 meters and whilst it is possible to enter on a slightly higher draft if tidal conditions permit, this is not ideal⁶⁰. There is also a limit to the length and width of the ships that the port is able to accommodate, this presently stands at 244 meters in length and 35 meters beam. Again

⁵⁷ ISS – Voigt ship file records of this problem on ships where the major has stemmed direct
 ⁵⁸ Daily market prices as published by Fairplay and Bunker World give the cost of bunkers at Fujairah,
 Houston, Rotterdam and Singapore. Durban prices as supplied by OW Bunkers and Cockett Marine are compared to these.

⁵⁹ OW Bunkers & Cockett Marine daily bunker prices record our costs and those of Rotterdam and Singapore

⁵⁶ Various written communications from ASABOSA members to the organisation's secretary and the bunker champion for Durban are evidence of this fact. Communications are circulated by the organisation to the members and are available on request

⁶⁰ Harbour Master requires any ship seeking to enter on a rising tide to sign an indemnity which can be contrary to the owners hull insurance conditions. Confirmed in communication received from owners of the MT Maersk Pearl

there is some leeway on this which is dependent on the actual ship, the pilot on duty and the prevailing weather conditions. There is a further restriction on night time berthing and sailing with the port not servicing ships in excess of 200 meters in length if they are not regular port callers. This is a safety matter and the final say rests with the duty pilot. Deeper ships transversing our oceans are unable to take advantage of Durban for bunkers as a result of these restrictions. The drive for economies of scale⁶¹ and building longer, wider and deeper ships means that this will happen more often.

In addition to the above weaknesses identified by the IBIA survey, the following factors are also of great relevance.

- Slow pumping rate via shore pipeline. One pipeline serves the Island View and New Pier berths and if there are a number of ships all using the bunker line then the rate at which bunkers can be pumped slows. The average pump rate is around 150mt/hour⁶². Ships Masters' in order to get a longer time in port have been known to request slower rates on the pretext of safety with a requested rate of 100mt/hour being a regular occurrence⁶³.
- Too few barges and control over the type of barge used lies with the Majors. The development of the D to G berths for multipurpose cargoes, the changing of New Pier 1 to containers, the new cable protectors, as well as safety requirements at New Pier 2 and the developments at Island View which have made these berths a premium and not readily available for bunker ships, has meant that more and more of the port requires bunkering by barge⁶⁴. The Majors dictate which barges are acceptable on the basis that if they do not accept the barge then responsibility for quality of the product changes ownership at the shore

⁶⁴ SAPREF Wendi Landi communication to ASABOSA 12 October 2006

⁶¹ Dr. Jean-Paul Rodrigue, Dept. of Economics & Geography, Hofstra University.

⁶² SAPREF Bunker Control figures as advised by Wendi Landi, SAPREF Bunker Manager

⁶³ Pumping rate requested by ships calling under the ISS-Voigt Agency over a protracted period of time

manifold. On approved barges the shore pipeline risk changes hands at the ship's manifold. This makes using barges not approved by the Majors unattractive to owners, as in the event of any quality complaints that they may have they must first act against the barge company and they in turn will try to claim against the Majors. The Majors are also insisting on double hulled barges from 2008 to meet with IMO requirements, despite SAMSA's permission for existing barges to continue operating on the basis that the port is considered an inland waterway.⁶⁵

- Limited storage capacity for bunker product allows international players to influence the market by waiting for the storage to reach near capacity in anticipation of a drop in price from the majors⁶⁶. The majors in turn need to move the product, as lack of storage will result in them not being able to continue refining and so they look for export opportunities. This then leads to a shortage of product on the local spot market as owners try to obtain bunkers which are now in limited availability. SAPREF exports approximately 20% of their bunker fuel⁶⁷. Engen however tries to sell all of its bunker fuel to bunker callers at Durban and Richards Bay.⁶⁸
- Marpol Annex VI Recommendations due out in 2007 are expected to call for a further reduction in the sulphur content of bunker fuel. Our present import of crude is mainly from the Arabian Gulf. This has a higher level of sulphur than bunker fuels presently supplied in South America and Singapore. It does however have the advantage of producing more bunker fuel than what would be obtainable from lower sulphur content fuel such as Bonny Light or Angolan crude⁶⁹

65. Captain R Zanders of SAMSA comments at the ASABOSA Industry bunker meeting October 2005

⁶⁶ A Dallas of Shell comments at the bunker forum meeting 14 August 2006

⁶⁷ Confirmed by A Dallas, Shell representative at the bunker forum meeting 14 August 2006

⁶⁸ Confirmed by F Kotze, Engen representative at the bunker forum meeting June 2006

⁶⁹ Comments made by the representatives of the majors at the 12 October 2006 bunker forum meeting

2.6.3 Opportunities

- Increase in world fuel consumption means more bunkers produced⁷⁰
- World bunker consumption is increasing at a rate of 2% per annum and this trend is expected to continue⁷¹.
- Durban was rated as the 13th biggest bunker port in the world in 2001⁷² and whilst it has not seen the growth that ports ranked around it have seen, i.e. Gibraltar, there is still potential for growth if one looks at the fact that Africa currently only accounts for 6% of the world bunker trade⁷³. The World Bank has predicted continued growth for Africa, with the exception of Zimbabwe. Nedbank Guide to the Economy 7 September 2006 suggests real growth levels for 2007 & 2008 at levels in excess of 3.8%. If this growth materialises then there will be a further demand for shipping and opportunity to supply bunkers.
- IMO regulations⁷⁴ stating that by 2008 double hull barges must be in place is an opportunity for the port to be provided with barges with increased carrying capacity and quicker pumping rates⁷⁵.
- Government's considered intervention to ensure a greater participation of BEE companies in the mineral and energy field ⁷⁶, coupled with the potential to provide independent storage facilities could assist in negating the current need by SAPREF to export approximately 20% of their MFO and thereby reduce the feast or famine effect.

⁷⁰ European Commission – Study/C.1/101/2002. Advice on impact of Reduction in sulphur content of

marine fuels marketed in the EU ⁷¹European Commission – Study/C.1/101/2002. Advice on impact of Reduction in sulphur content of marine fuels marketed in the EU

72 European Commission – Study/C.1/101/2002. Advice on impact of Reduction in sulphur content of

marine fuels marketed in the EU

⁷³ Bunker World February 2006. Challenges and opportunities in the African market

⁷⁴ Marpol Annexure VI

⁷⁵ This is borne out by the fact that both Grindrods and Smit Amandla are now in the process of building new barges with pumping capacity of 1000mt an hour

⁷⁶ Michael Hamlyn Business Report August 30 2006 comments attributed to former minerals and energy minister, now Deputy President Phumzile Mlambo-Ngcuka at the parliamentary hearing held on the 29th August 2006

trying to manage their specific operation as cost effective and rationally as possible.

The relationships between the various parties that make up any supply chain are different and it is these varying relationships that affect the operation and the dynamics between the various parties. An understanding of the different possible relationships needs to be gained so as to then place each party within the bunker supply chain in perspective to the other players

- Integrated hierarchy a fully vertically integrated company that is responsible for the entire supply chain operation from raw material to dispatch of final product. An example would be a farmer who breeds the sheep, shears them for their wool, knits the jerseys from the wool which he then sells in his farm stall to the customer.
- Semi-hierarchy the companies in the supply chain are all owned by the same holding company but run themselves as separate entities. The important distinction between these two forms of vertical integration⁸⁷ is that the latter allows for an exchange process between different companies
- Co-contracting this describes a relationship between organisations that
 have long term relationships but do not merge. They tend to have transfer
 of equity, technology and people, which in turn leads to a reduction in
 freedom of action, but improves their ties with the other company and so
 reduces the Forrester effect.
- Coordinated contracting this relationship consists of a prime or lead contractor who then sub-contracts other parties into the operation. There is an interchange of equipment, goods, specifications, planning and control, and payment.

-

⁸⁷ Pycraft et Al 2003 Operations Management

- Coordinated revenue links this is geared towards licensing and franchising and there is an exchange of financial agreement, performance monitoring, logistics and capacity.
- Medium and long term trading commitment. This is where companies have traded with one another for long periods of time with no formal contract binding them together. The main exchanges in this type of relationship are design, performance, capacity commitment and blanket orders.
- Short-term trading commitment this is in situations where there is only commitment to the current order with the one party ordering the service and the other supplying. These relationships tend to be based on most competitive price offered for a one off service.⁸⁸

2.8 Strategy

If a solution to the problem is to be found then there is a need to develop a strategy that will best develop any proposed solution. The Sweeney generic strategies described in Pycraft's Operations Management, suggests the current strategy being adopted by some of the role players and where they need to move to in terms of strategy development, if there is to be an improvement in customer service from the bunker operation.

The four listed generic strategies are described as follows

- The Caretaker strategy: often employed by organisations who believe, rightly or wrongly that they have little or no competitors in their particular market. The focus is on the operation working efficiently and reliably but with no input in terms of investment or change.
- The Marketer strategy: this is adopted by companies who experience an increase in competition and respond to this increase by improving or extending their level of service to their customers. In the bunker industry

.

⁸⁸ Pycraft et Al 2003 Operations Management

this could be by improving quality levels and increasing service levels. The essence of this strategy is that there are no fundamental changes, but the operation is expected to adapt through improved planning and control, developing better work place practices and quality management systems.

- The reorganizer strategy: this requires a change in the way things are
 done by investing in new technology and new methods of doing the work.
 Pycraft suggests that this leads to enhanced flexibility, which in turn allows
 for a quick response to changes in marketing strategy.
- The innovator Strategy: this is a combination of the marketer and the reorganizer strategy. It requires a high degree of integration between product, operations and marketing and if achieved it means that the operation is able to give high levels of customer service.

2.9 Conclusion

In chapter three the individual relationships between all the parties who make up the bunker supply chain will be analysed on the basis of the above types of relationships to identify possibilities to change these relationships in order to improve the supply chain.

The aim is to look at the relationships, then the strategies of each party as they currently are and to see that if by using the Platt-Gregory procedure it is not possible to develop a more proactive strategy and if so what would be needed to achieve the goal.

The recorded delay times as obtained from ISS-Voigt and John T Rennies for bunker ships calling at Durban (Appendix 5) provide an excellent base for reviewing the current operation will be related back to the identified party in the supply chain. It is hoped that by suggesting changes in the relationships between the parties in the supply chain that it will be possible to reduce the delays and improve overall efficiencies.

Chapter 3

3.1 Introduction

Fuel oil was first used to propel ships in the 1850s⁸⁹. In the early 1900's liquid fuel was seen as a way of enhancing speed and operating flexibility and with the advent of World War 1 there was a substantial increase in the use of fuel oil at sea. (This was due to the efforts of Winston Churchill, Admiral Jackie Fisher of the Royal Navy and Marcus Samuel of Shell). In the 1920's 70% of ships still relied on coal, but this gradually decreased with more and more vessels using steam turbine and diesel propulsion engines. The oil crisis in the 1970's saw a decline in bunker demand and also an improvement in the operating efficiencies of marine engines. This trend has continued through to today with there being a strong focus on improvements to ships technology, not just with respect to the engines but also on how to reduce water resistance using antifouling paints and polishing propellers. There has also been a strong drive towards environmental considerations with sulphur reduction being just one of the factors under consideration. World bunker sales are now back at the levels they were prior to 1973. This is mainly due to an increase in world trade, as ships now burn far less fuel than they did in the past.90

The Jones Report commissioned by ASABOSA, states that Durban in the late 19th and early 20th century, with her ideal geographical position and the availability of coal from the Northern Kwa-Zulu Natal area, was able to take advantage of the east west trade routes and offer bunker facilities for ships passing. This was further developed with the superseding of coal by fuel and the Suez crisis of 1956-57 and 1967-1975 which were boom times for the port with respect to bunker callers. The fact that there are two of the countries largest

⁸⁹ European Commission – Study/C.1/101/2002. Advice on impact of Reduction in sulphur content of marine fuels marketed in the EU

⁹⁰ European Commission – Study/C.1/101/2002. Advice on impact of Reduction in sulphur content of marine fuels marketed in the EU ⁵

refineries in Durban has also allowed the port to continue to develop as a bunker port.

The refining of crude oil into useful products results in there being a residue product that cannot be easily absorbed into the local industry, but which is ideally suited for use as ships bunkers⁹¹. The trade in ship bunkers offers the oil majors a ready and profitable vent for what is essentially considered by them to be a waste product.

3.2 Bunker Market Determinants.

What trade a ship will embark on and what the major trade routes are is determined by market forces. Factors that affect the volume of sea trade on any given trade routes are varied, but with the change in world trade so too is there a change in world bunkers, the volume used and the ports where they are stemmed. The following factors are those which have a bearing on bunkers volumes consumed and these all can have a positive or a negative impact on the bunker consumption. 92

- Changes in volume of sea trade in terms of tons per nautical mile
- Growth of world shipping tonnage, the changes in the size of ships built.
- The scrapping of older ships

3.3 Bunker Supply Chain relationships.

In Chapter two we established that the supply chain is dependent upon the ship owner who is responsible for triggering the whole process; if he does not opt to

Jones T 2005 The Provision of Services to Bunker Callers in the Port of Durban – A Survey of the Economic Impact on the Durban Metropolitan Economy

⁹² European Commission – Study/C.1/101/2002. Advice on impact of Reduction in sulphur content of marine fuels marketed in the EU European Commission – Study/C.1/101/2002. Advice on impact of Reduction in sulphur content of marine fuels marketed in the EU

buy bunkers at Durban then the whole supply chain lies dormant. The relationship that the owner has with each party in the supply chain needs to be identified and in order to do this it is necessary to also explain the function of each link of the supply chain.

- Owner bunker broker. This is usually the first link in the supply chain. The owner decides he needs to bunker at a specific port and he contacts a broker to find out the cost of bunkers and their availability. ⁹³This relationship can either be integrated-hierarchy if the company is big enough to feel it benefits from an in house brokerage; semi-hierarchy where the holding company is involved in shipping and feels that having a company within the group that specializes in bunker brokering would be beneficial; medium-/ long-term trading commitment where the ship owner has dealt with an independent broker for a long time; or short-term trading contract where the owner advertises on the spot market that he is looking for a bunker stem and he takes the stem from the party offering the most competitive rate.
- Owner- Agent. Having decided to bunker at a port the owner must now find an agent to attend to his ship's call and coordinate the bunker operations. The function of the agent in the operation is vital as he is the owners representative and acts as the owner in absentia throughout the operation⁹⁴. The relationship with the Agent is similar to that with the bunker broker, i.e. integrated-hierarchy, semi-integrated hierarchy, medium-/long-term trading commitment or short-term trading commitment
- Owner- Port Authority. In South Africa the port authority is the NPA and
 the owner on deciding to bunker at a South African port enters into a
 contract with the NPA who are then responsible for providing a safe berth
 and prompt service to the owner's ship. This relationship in the supply
 chain is usually done through the agent who in fact enters into the contract

Bunker Callers to the Port of Durban- A Research into How to Gain Back This Lost Business .R G

⁹³ Standard practice as confirmed by bunker brokers working in the South African market

⁹⁴ Tutorship Port Agency, functions and responsibilities of an agent

on behalf of the owner as soon as he nominates the ship to the NPA and asks for service to bring the ship into the harbour. The owner's relationship with the NPA is either a medium-/long-term trading relationship, if the ship is on a liner service that calls at the port regularly or a short-term trading commitment if he is operating a tramp service and the ship just happens to be passing this way. The agent's relationship with the port is a long-term trading relationship as the NPA have the monopoly on the port services and there is no other party that the agent can enter into negotiations with for the services the NPA offer.⁹⁵

- Owner-Majors. The owner does not have a relationship with the particular major the bunker broker has procured the bunker stem from, unless he has decided to deal directly with the Majors in-ouse bunker broker. In most cases the bunker broker is the party who has the contract with the major. If the owner is of the opinion that the major has not performed he needs to take this up with his broker who in turn will take the issue up with the majors⁹⁶.
- Owners-SAPREF & owners bunker barge. SAPREF bunker control is responsible for the delivery of the bunkers to the ship either by shore pipeline or by supplying the product to the barge. They are also responsible for the stock of bunkers kept at site 3 in Island View. Again the owner does not have a direct relationship with SAPREF bunker control, but is contracted to them via the bunker broker. Any failure by SAPREF bunker control to perform efficiently is a breach of the contract that the owner has entered into when he agreed to buy bunkers at the port. The relationship here with SAPREF bunker control is either one of medium -/ long-term trading commitment or short-term trading commitment

The above relationships would suggest that the owners' relationship with each party in the supply chain is disjointed and that the supply chain is not a seamless

⁹⁵ NPA Harbour Regulations

⁹⁶ Communication received from bunker Control after the supply of off spec bunkers to ships in October 2006

operation. The best way to describe the supply chain relationships would be coordinated contracting. The relationships between the other parties in the supply chain suggest that this is a problem as there is no clear flow or continuity in the relationships.

- Agent Bunker broker. Unless there is an integrated or semi-hierarchy relationship between the parties then there is no formal relationship or obligation between these two parties. The broker will let the agent know he is placing the stem with SAPREF and the agent will chase the broker to ensure that this is done. There is no other communication on the operation with each party working in isolation
- Agent Major. If the major is not acting as the broker then there is no relationship formal or otherwise between these two parties
- NPA Major, Broker, or Sapref. The NPA has a relationship with the owner through the agent. They do have contractual relations with SAPREF on the use of land and facilities which enable them to supply bunkers to ships as well as other operational functions. There is however not any relationship within the supply chain operation that would assist in speeding up the process of bringing the ship in, bunkering her and sailing her. The NPA depends on the agent to update them as to when their services will be required and the berth vacated ⁹⁷.

The above relationships between the various parties in the supply chain suggests that they are disjointed with no clear contractual responsibilities between the parties and no one party being ultimately responsible to the ship owner for the overall operation. Instead the owner is seen as the prime contractor when they should in fact only be seen as the customer.

_

⁹⁷ This is standard port operating procedure as laid out by the port regulations.

3.4 Bunkering Decision

Owners and charterers on working out voyage calculations and where to take bunkers will take into consideration the quality and availability of bunkers at the various ports along the planned voyage⁹⁸. Thereafter the decision on where and how much to bunker can be broken down into three options

- Bunker at load port for a round trip; this decreases cargo intake
- Bunker at load port to reach discharge port; maximize cargo intake
- Bunker at intermediate point of voyage; lengthening the overall voyage in terms of distance and time

3.5 Ships Routing

In order to establish where the majority of our bunker callers are coming from and going to, as well as the size of these ships, a breakdown of the ships over a three month period was taken and the following criteria was extrapolated

An overall sample of 136 ships (Appendix 2) was identified as bunker callers from the NPA SAFREP lists. These were then split into groups according to their gross registered tonnage (GRT). The reason for this is that the GRT is the basis used by the NPA to calculate their revenue from a port caller⁹⁹.

- 0 5000mt. Five ships in this range called of which three had either come from or were going to another African port
- 2. 5001 10000mt. There were 18 ships in the gross tonnage range with a total of 8 of these either coming from or going to a South American port

-

⁹⁸ Standard operating practices as confirmed by ship operating companies Atlas Trading and Shipping and Island View Shipping

⁹⁹ NPA Harbour Tariff issued annually on the 1st April

97-1-978

- 10001 -15000mt. 17 ships reflected in this range but only 3 of these had a South American port in their routing
- 15001 20000mt. This is the biggest category of callers by far at 43 ships of which 21 had either started or expected to complete their voyage at a South American port.
- 5. 20001 25000mt. The second biggest category of callers with most of these ships either being Handy, handymax or Panamax in size. Again we see that a sizeable proportion of these are routed to or from South America, 9 in total.
- 6. 25001 30000mt. There is sixteen ships in this group with five of them falling into the South American callers. Of interest is that over a quarter of them had stated orders as their next port of call.
- 7. 30001mt and over. There were a total of 13 ships in this range, none of which were looking to call or had called at a South American port.

3.6 Voyage costs basis Durban bunker option

Port calls of ships in the 15000- 20000mt reflect the biggest volume of trade, either coming from South America or going back to there. If the average gross tonnage for the ships that called in that range is taken it works out to be 16442mt. From this the port costs for a bunker call at Durban can be calculated and the daily hire costs for a ship of this size can be obtained from the various publications around that show the charter rates for all sizes of ships. For the purposes of this calculation we have used the present daily hire rate of \$17000.00, which is indicated as the average price by L Dens Shipbrokers 12 September 2006 Market Comment.

If we are to maintain the exchange rate of R7.00 to the USD as suggested earlier, when making a comparison of costs then the additional cost to be added to the bunker call of 12 hours would be R59472.00

The total costs applicable for a ship to call Durban for a bunker call are as follows

Lost time 12 hours daily hire fee R59472.00
Port costs R75215.00
Agency costs R10040.00
Total R144727.00

3.7 Revenue saved or earned by using Durban

The cost of bunkers in South America is on average \$10.00 a ton more expensive than in Durban¹⁰¹. The average bunker quantity of IFO taken is 600mt¹⁰². For a ship sailing full or wanting to maximize cargo uplift at South America they would only be looking to take sufficient bunkers to get them to Durban, with the balance of the fuel needed to get them through to either the port of discharge, or Singapore as the next option, being taken at Durban. The distance from ports in the Buenos Aires range to Durban is 4540 nautical miles. The distance from Durban to Singapore is a further 4843 nautical miles. It is usual practice for ships to steam at economical speeds and the average consumption for a handy size ship would be 25 mt per day at 13 knots.¹⁰³ In effect this means that the ship would take 16 days to reach Singapore from Durban and with the accepted safety margin of 3 days additional fuel¹⁰⁴, she would need to have on board 475mt additional fuel if she was looking to sail direct from load port to Singapore.

¹⁰¹ OW Bunkers daily bunker price lists

 $^{^{102}}$ Jones T 2005, The provision of services to bunker callers in the port of Durban – A survey of the economic impact on the Durban metropolitan economy

¹⁰³ Figures as provided by Atlas Trading and Shipping, a ship operating company trading grains out of South America on a time charter basis

¹⁰⁴ Standard ship operating practice as confirmed by Island View Shipping and Atlas Trading and Shipping, both companies heavily involved in the operating of ships on time charter and voyage charter basis.

If the ship opts to bunker at Durban she can load an additional 475mt of cargo at load port. Present freight rate for grain products is around \$40.00¹⁰⁵ a ton which equates to \$19000.00. The ship would also be saving \$10.00 per ton on the fuel that she did not have to uplift at Argentina¹⁰⁶ making an additional saving of \$4750.00.

Total revenue saved in Rand terms

Additional freight earned \$19000 @ R7.00 R133000.00

Bunker price differential R33250.00

Total R166250.00

Less total costs R144755.00

Nett gain R21495.00

3.8 Supply

Bunker ships will only call if there is sufficient bunker fuel available to them and correspondence received by agents and forwarded through to ASABOSA indicates that there is presently a substantial amount of business that is being turned away due to no bunkers being available ¹⁰⁷. This is also backed up by the Fairplay Daily News report 8th August 2006 which reports that 11 ships had cancelled calls due to no product being available.

At present the supply of bunker fuels is in the hands of the majors. They sell this product via their in house brokers as well as through the various bunker brokers

¹⁰⁵ Freight market indicators as provided by Atlas Trading and Shipping a major grain trader out of South America, but also available through publications such as –give details

¹⁰⁶ World bunker prices as supplied by OW Bunkers

¹⁰⁷ ASABSOA correspondence received from agents advising that owners have opted to bunker elsewhere due to no fuel being available

both based in South Africa as well as internationally¹⁰⁸. The sale can be done on a contract basis where the majors undertake to provide bunkers to an owner for a stated period of time at an agreed price. If the product is not available then the major has the responsibility to provide bunkers at the next or nearest port of call at the contract price¹⁰⁹. It is therefore in the interests of the major to ensure they have sufficient bunker stock available to meet their contractual obligations. This was in fact the case in Durban over part of July, August and September 2006 when Shell and BP had sufficient stock to meet their contractual obligations, but they are unable to provide product for the spot market¹¹⁰.

The spot bunker market is roughly 50% of the South African market¹¹¹. It works on the owner looking to take advantage of the prevailing price as and when he needs fuel. He will look to see what the prevailing prices are and hope to obtain a cheap rate from one of the players in the market. It is this market that causes the majors the most problems, as customers will hold off on stemming bunkers if they feel there is a possibility of the price coming down. The problem then comes in with the storage tanks becoming full and the majors needing to export bunker fuel in order to keep the refinery running¹¹².

Stock management is a problem and the majors have readily admitted to this fact¹¹³. The SAPREF refinery is designed and operated to maximize petrol and diesel production and the majors will not forego white fuel production in order to provide bunker fuel¹¹⁴. Bunker fuel is seen as a by product and market volumes are dictated by the refinery production, not market demand.¹¹⁵

¹⁰⁸ Confirmed by the representatives of the majors at the bunker meeting held in Durban 14 August 2006 contractual agreements kindly explained by F Kotze of Engen

Email communication from SAPREF to ASABOSA Secretary at beginning of refinery shutdown Confirmed by the representatives of the majors at the October 2006 bunker forum meeting

¹¹² A. Dallas Shell representative at the 14 August 2006 bunker forum meeting

¹¹³ A. Dallas Shell representative at the 14 August 2006 bunker forum meeting ¹¹⁴ Confirmed by F Kotze Engen Representative at bunker forum meeting June 2006

Email communication received by ASABOSA from SAPREF confirming this stand point 31st May 2006

After the extended shutdown of the country's refineries in December 2005 Engen's Mike Stead advised at the conference on future fuels¹¹⁶ that in future the refineries would look to having only one refinery down at a time. In July 2006 two of the countries three refineries that are able to supply bunker fuel were again experiencing shutdowns and the impact on the bunker industry has been high.¹¹⁷

A fourth refinery would assist in ensuring that when the annual shut downs come about the country still has sufficient refining capability to meet the demand. This refinery would need to refine crude oil into petroleum products. A further possible solution is that a freeing up of the bunker market to allow the participation of independents who would be able to import bunkers when local supplies dry up, which would help stabilize the market supply. The problem of this is that the local majors will compete with them direct on price when they do have stock and any independent would not be competitive as a consequence of the cost of importing products. The interests of the country should be taken into consideration and government intervention could be used not only to force the majors hand but also to introduce Black Economic Empowerment into the oil industry which according to the Minster of Mineral and Energy is currently not at the desired level 118

3.9 Delays by supply chain participants

Earlier calculations show that if the ship's port call can be kept to less than 12 hours then the owner is able to make the bunker call a profitable call. Communications received through ASABOSA from owners propose that a port stay of less than eight hours would be seen as optimum and would prove attractive to owners as this is what is being achieved at Singapore.

Ingrid Salgado. Cape Argus 11. Ws report – Last year's shortage of fuels hold a lesson

¹¹⁷ Communications received from ship owners indicating they would not be bunkering at Durban due to no bunkers being available

Michael Hamlyn Business Report August 30 2006 comments attributed to former minerals and energy minister, now Deputy President Phumzile Mlambo-Ngcuka at the parliamentary hearing held on the 29th August 2006

are the costs of the voyage and what are the expected returns¹²¹. If Durban is to fit into his voyage calculations then he needs to know that there is an available supply of bunker fuel at the port. The risk of the ship sailing towards Durban and requiring fuel to complete the voyage only to find that there is none available is far too great for the owner to take. They will always hedge on the side of safety. The reason for this is simple, a ship with no fuel cannot continue sailing and will require the services of a salvage tug to bring her to a safe port. The resultant costs of a Lloyds open form salvage award far outweigh any slight gain on freight achieved by opting to bunker in Durban. This means that a reputation for not always having bunkers will impact on the owners thinking and may dissuade them from calling, despite what the port is able to offer in terms of service and efficiencies.

4.2.2 Agency function

The owner appoints an agent to attend to the ship and the responsibility of the agent is to advise the port and bunker control of the expected arrival time of the ship and to update all parties on a daily basis 122. Currently there is a shortage of bunker berths available at Durban. This is due to the upgrading that is being carried out at the Island View berths and a decision was taken at the IVLBF (Island View Liquid Bulk Forum) that bunker vessels would not be a priority at these berths as working ships needed to be accommodated 123. This in effect means that bunkering by pipeline is restricted to Island View 1 and 9 as well as the New Pier berths 101, 102, 103 and 104, depending on cargo work. At present there is a considerable amount of work being done at the 101 to 104 berths which the NPA are developing into the Pier 1 container terminal 124. This has resulted in bunker control not being able to work there, especially at night as

123 Minutes from the IVLBF meetings in 2005 confirm this action be taken

¹²¹ Institute of Chartered Shipborkers Tutorship course material on dry bulk chartering

¹²² ISS-Voigt ISO 9001-2000 operational procedures

NPA & SAPO are busy with this project which is expected to be completed in 2007

there is no lighting¹²⁵. This in effect means that more and more of the port require bunkering by barge.

4.2.3 National Port Authority Function

The port berth planning office needs to remain flexible with the limited available berths and will only advise the agent of the proposed berth the day before if the ship is arriving early the next morning, or on the morning of the day the ship is arriving for afternoon or evening callers¹²⁶. A major problem with the berth allocation is when the ship on the berth is delayed, as this has an impact on the next ship that has been allocated that berth.¹²⁷

4.2.3.1 Pilot service

The port operates on a slot system for pilot service and caters for four ship movements per two hour period 128. On average the port has 30 ship movements per day 129. The main congestion periods are 0600hrs and 1400hrs which are the stevedore shift change over times and consequently targeted by ships that are looking to shift berth 130. Using the port slot berthing records (appendix 6) over a three week period a total of 522 port movements were recorded of which 212 were not at the original required time. A total of 26 bunker ships were identified over this same period of these 21 experienced a delay either on arrival or departure. The average delay as recorded by the NPA Port Control was 1hour 16

126 NPA Berth Planners office standard operating procedure.

Wendi Landi email to ASABOSA advising bunkering difficulties and raised at the 12 October 2006 bunker forum meeting.

¹²⁷ ASABOSA members have confirmed this is the case in discussions at the slot berthing meetings and bunker meetings.

¹²⁸ Slot berthing system was implemented in 2004 after numerous meetings between the NPA, ASABOSA, CLOF and ASL

¹²⁹ Averages obtained from the NPA records of the slot pilot system as shared with ASABOSA on a monthly basis

¹³⁰ NPA slot berthing meetings with ASABOSA in 2004 confirmed these times

the ship's agent has ascertained in advance that the ship's manifold connection is of the correct standard, ASA 52¹³⁶. Delays when ships do not have the correct connection type are becoming less as most modern ships now comply¹³⁷. The average pump rate achieved is 150mt/hour for IFO and approximately 50mt/hour for marine diesel and gas oil¹³⁸. These are not pumped simultaneously, with the usual practice being to supply the fuel oil first and then the distillate.

On completion of the bunker operation Bunker Control require an hour to complete their documentation 139.

4.2.5 Sailing

The port, customs and immigration require a minimum of two hours notice of when the ship expects to sail¹⁴⁰. It is preferable to give the port far more warning than this, so that they are able to plan properly. If for any reason the sailing is to be delayed then notice of the amended sailing time must be given a minimum of two hours before the initial planned sailing. ASABOSA members have provided a long list of factors that delay the sailing of the ship, but the more common and avoidable ones are as follows

- delay to completion of bunkers due to shore tank changeover
- delay to completion of bunkers due to ship's tank near capacity
- delay to completion of bunkers due to slow shore pumping rate
- delay to completion of bunkers due to ship requesting a slower pumping rate than initially agreed
- delay to completion of bunkers awaiting shore staff to disconnect pipe
- delay to completion of bunkers awaiting shore staff to return with paperwork

¹³⁶ SAPREF Bunker instructions issued to ships agents giving the requirements for bunkering

¹³⁷ Confirmed by SAPREF Durban bunker control

¹³⁸ Confirmed by Wendi Landi at the bunker forum meeting 12 October 2006

¹³⁹ SAPREF bunker procedure

¹⁴⁰ NPA communication to industry advising that a minimum of two hours notice is required for pilot booking.

- Crew not returned from shore leave.
- Ship not ready to sail due to mechanical failure
- Ship not ready to sail due to awaiting stores to arrive.

A delay or amendment to the sailing time places the ship at the back of the queue for pilot service and results in a longer delay to the sailing than what the initial cause for the delay cost.

4.3 Bunker Barge Option

The new double hulled barges proposed by Grindrod and KZN Bunkers will have a carrying capacity of 4500mt of fuel oil and will be able to achieve pumping rates of 1000mt per hour¹⁴¹. Smit Amandla has still to confirm their barge developments, but it would be safe to assume they will meet the specifications of their competitors in this market. If any other competitors wish to enter the market, they too would need to provide barges that at the very least meet the performance levels of the current incumbents.

When a ship is coming into port the engine room staff is not as occupied as the deck staff and once the ship has some lines ashore the captain will ring finished with engines, thus freeing up the engine room staff until such time as the gangway is down. If the option of barging was looked at it would be possible for the barge to come alongside as soon as the ship was in position at the berth. The barge personnel are of necessity multitasked and will be responsible for tying the barge up alongside the ship, lowering the pipe from the barge onto the ship so that the ships engineering staff can connect it to the ship's manifold, pumping the product onto the ship, taking samples, lowering the pipes back onto the barge once bunkering has completed and attending to the paperwork before disconnecting and sailing.

Bunker Callers to the Port of Durban- A Research into How to Gain Back This Lost Business .R G

¹⁴¹ Grindrod in house magazine and press reports confirm details of proposed bunker barges.

There are considerable savings available here to the ship by using the barge option. First and foremost is the faster pumping rate. Older ships will not wish to receive bunkers at a rate of 1000mt/hour but there will be pressure on ship's crews to receive at rates far higher than the current shore pipeline can pump at and this in itself will cut the time the ship is in port. Secondly there is not the time delay waiting for the gangway to be lowered before being able to connect up the pipes. Thirdly the paperwork is carried out on board the barge, so there is no need for bunker personnel to travel back to bunker control to obtain and complete the documentation before driving back to the ship to have the Chief Engineer sign it off.

Research of seventy one bunker callers reveals that there is an average delay between the gangway going down and the bunker pipes being connected of 2 hours 58 minutes. If this is coupled with a further delay of 2 hours 54 minutes on completion of bunkering for paperwork to be completed, (the need for bunker staff to travel back to bunker control, attend to paper work and return to the ship) and the pilot to board, then there should be scope in this lost time for efficiencies to be implemented so as to decrease the overall time spent in port. An example of this would be if the paperwork can be done simultaneously to the disconnecting of the bunker pipe

Communications received from agencies in Singapore indicate that they achieve average pump rates of around 250mt per hour on older bulk carriers¹⁴². This rate is also the lowest pumping rate indicated on the barge specifications currently available at Gibraltar and Singapore. It is not an unreasonable rate at which to pump and is considered low on modern container and bulk carriers which are geared to receiving at 1000m3 per hour¹⁴³. Previous research by Professor Trevor Jones established that the average bunker caller was stemmed for 600mt

142 ISS Ships Agency Singapore correspondence confirms this fact

¹⁴³ New barges such as that launched in January 2006 by Frateli Cosulich Brokers in Singapore are being built to pump at rates of 1500mt to meet the needs of container ships

IFO and 35mt marine diesel or alternatively 31 mt gas oil¹⁴⁴. If these figures are utilized, then it is possible for a ship to complete her bunker requirements within four hours of berthing.

The pilot service would still require a two hour notice period and ships also require time to ensure that everything is ready for sailing. These checks are usually performed in advance of pilot cancelling time and should be carried out two hours before the request for pilot attendance in order to avoid any penalties for late notice of cancellation. It would be possible for a ship receiving prompt attention to complete her port stay and be underway within eight hours of her arrival. 145

4. 4 Port Costs

The above savings in time equate to financial savings in hours of hire saved. In chapter 3 we calculated the port costs on the basis of a 12 hour port stay. By being able to use barges we are able to complete the operation within eight hours which effectively adds a further \$2833.00 onto the saving of using Durban as a bunker port.

The factor that was identified in the IBIA survey as the crux as to why Durban was not considered an attractive bunker port was the port costs¹⁴⁶. Table 3.1 shows that the main cost factors to a bunker call are the cost of the tugs and the cost of the pilot. There was a rebate on pilotage which was phased out in 2004¹⁴⁷. The initial rebate was 50% of the pilot cost, which if table 3.1 is referred to would mean a discount of R7586.08.

¹⁴⁴ Jones T 2005 The provision of Services to Bunker Callers in the Port of Durban – A Survey of the Economic Impact on the Durban Metropolitan Economy

¹⁴⁵ ISS-Voigt Shipping recorded delays to bunker ships over 2006 reflect an average delay of 2 hrs 59 minutes from completion of bunkers to pilot on board

¹⁴⁶ IBIA South Africa survey undertaken in 2006 and attached as appendix 1

¹⁴⁷ NPA annually published tariff books of April 2004 no longer has the rebate for pilotage.

A study on Californian ports in the 1990's showed that the doing away of the sales and use tax (SUT) had a negative impact on the local bunker market 148. The SUT tax was raised at 7.67% on the bunker price. Research by the Legislative Analyst's Office in January 2001 found that whilst at the time of the reintroduction of the SUT tax there was a general fall off of bunker business at all American ports due to the country experiencing a recession, the drop off at Californian ports was more severe. The SUT tax was temporary rescinded for bunker fuels in 1993 and whilst there is no conclusive proof that the bunker market has grown since this, it is of interest to note that the Legislative has recommended that the rebate be made a permanent one. This would suggest that there is merit in the exemption and the rebate previously allowed on the pilot should be revisited by the NPA.

The cost of the tug service is the biggest cost factor for ships calling at Durban. If the distance steamed by the tug is looked into, it will be seen that there is cross subsiding of the cost of tugs, with the ships calling at the BMA, Island View and Point berths subsidizing the cost of the tugs for ships berthing at the New Pier and Maydon Wharf berths¹⁴⁹. A comparison of tug cost for the same size ship at the different ports on the coast shows large discrepancies in the cost of this service¹⁵⁰.

Richards Bay	R34533.00
Durban	R33654.72
East London	R24824.00
Port Elizabeth	R21701.02
Cape Town	R24041.56
Saldanha Bay	R40969.34

¹⁴⁸ Ibele Mark A. January 2001. Sales Taxation of Bunker Fuel

¹⁴⁹ NPA Tariff under tug charges shows that the cost of the tug is per service as opposed to distance or time related. It therefore stands to reason that a ship berthing at the harbour entrance is using a tug for far less time than a ship berthing at Maydon Wharf 15.

¹⁵⁰ NPA annually published tariff

From the above example of costs it can be seen that ports with the least steaming distance between the harbour entrance and the berths are cheaper than those where the distance is considerable. If bunker ships are charged on the basis of distance as opposed to a standard tug charge, then there is scope for the cost of the tugs to be considerably reduced. The NPA will however need to review their figures as the benefit gained by bunker ships may negatively impact on other shipping movements within the port.

A further possible way to reduce the cost of the tug service is to allow modern ships equipped with bow thrusters to use this equipment for berthing and or sailing. Safety factors may require that a tug be in attendance on berthing, especially as the ships need to be facing the harbour entrance if berthed at an Island View berth. This then means that on sailing they are already facing the correct way and the bow thruster would fulfill the same function as the tug in assisting the ship to come off the quay. This would of necessity have to be ship specific as the first and foremost function of the NPA is to ensure the efficient and economic functioning of the port¹⁵¹. This would be jeopardized if they allowed every ship to sail unassisted simply on the pretext that she had bow thrusters.

4.5 Agency Costs

The current agency tariff within South Africa has also suffered as a consequence of the strengthening Rand against the US Dollar, as the agency fees virtually overnight became expensive. The world wide increase in competition among agency companies has seen the agency fees decline as companies embark on a cost strategy to maintain market share 152. The average agency fee for a bunker caller is between \$500 and \$800 in Singapore 153 and Gibraltar, whilst the average fee, (agency fees are subjected to discounting), as found by Professor

¹⁵¹ National Ports Act 2005

¹⁵² ISS Ships Agency London Head Office General Manager for bulk, Allan Vermaak reporting on agency costs in New Castle Australia

¹⁵³ ISS Ships Agency bunker callers quoted agency fees at Gibraltar and Singapore

Jones of R10040.00 if converted to a US Dollar fee works out at \$1434.00. At the ASABOSA tariff recommended scale, (no discounting), it is over \$2000.00, which is the entire port fee for a bunker call at Singapore. Clearly the agency fee will also need to be reviewed and with the improvement in the ship's turnaround time a smaller hourly fee could be investigated or simply the agency fee charged at other bunker ports should be applied. ASABSOA have now employed the services of a consultant to review their tariff structure in an effort to simplify it and make it more relevant to the world market. 154

4.6 Conclusion

The cost of bunkering at Durban can be reduced, both in terms of time and in charges levied. The effort needed to do this is not great and the rebates offered to bunker callers should be made up by the increased number of ships that will be tempted to utilize the port for bunker calls. The major stumbling block remains the availability of product. The majors have confirmed that they presently export 20% of the bunker fuel produced 155 and if this could be sold to a third party it could act as a reserve. The market should be opened up to allow open competition, with the majors simply selling the product to local brokers who in turn will store and sell the bunkers at market dictated prices. The supply chain dynamics and the relationships between all of the parties is unwieldy and an investigation into how to change the current status quo so as to achieve better customer service is needed. In chapter 5 the Platts-Gregory procedure will be reviewed with the proposal of looking at backward integration along the supply chain being considered as a possible solution to the current delays in the system.

54

¹⁵⁴ ASABOSA National Council meeting August 2006

¹⁵⁵ Bunker forum meeting 14th August 2006 NPA Salisbury Boardroom

Chapter 5

5.1 Introduction

In the previous chapters we have identified the strengths and weaknesses that prevail in the current bunker market and what actions would need to be taken if Durban was to become a cost effective bunker port that made it attractive to owners in terms of additional revenue they could earn in freight. It is now necessary to look at what the identified weaknesses are and to see if the proposed changes as to how the current bunker operation is carried out will overcome these weaknesses and result in greater efficiencies and hence cost savings to owners.

5.2 Platts-Gregory procedure

5.2.1 Stage 1

(a) Opportunities and threats:

In Chapter two we identified the opportunities and threats to the bunker industry as follows

Opportunities

- The bunker market is a growing market worldwide and the potential for growth in Africa is big, due to the low base we are coming off of and the prediction that economic growth for the continent will be at around 3.8% for the next couple of years.
- The IMO regulations on double hulled barges and the Majors stance here has forced changes in the local market which will benefit the owners
- There is a strong desire by government to develop black economic empowerment in the fuel industry and with government buy in to the

bunker industry new players could be brought in at the expense of the current status quo

 The demand for low sulphur fuel which is seen as a scarce commodity and the development of West African oil fields which have low sulphur fuel is an opportunity for the cost effective importing of low sulphur bunker fuel in times of local refinery shutdowns and shortages.

Threats

- Marpol low sulphur regulations will mean that local refineries will need to change their refining systems. This is viewed as an expensive option and a conversion to coking residual product would be cheaper.
- Refining capacity in other centers is being targeted as profitable and with increased refining capabilities comes cheaper bunkers. There is a danger South Africa will not be able to match these prices and will either increase exports of bunkers or convert to coking plants
- 380cst fuel is cheaper and modern engines are designed to burn this product¹⁵⁶. It is available in South America and Singapore, but not here.
 This may result in a further decline in our bunker volumes.

(b) What the market wants

The ship owner requires a reliable supply of quality bunker fuel at a competitive price. The price is not only of the actual bunkers, but is of the entire port call. This in effect means that they require a turn around of the ship in a time that allows them to make profit on the port stay by taking additional cargo at load port. Earlier calculations show that the maximum port stay should be 12 hours and any reduction on this makes the call even more attractive.

Numerous shipping related magazines such as Tradewinds and Fairplay on reporting of new building confirm the fact that new ships are geared towards the higher CST fuel. This was also confirmed by Island View Shipping's Mark Koen at the bunker meeting held in October 2005

Bunker Callers to the Port of Durban- A Research into How to Gain Back This Lost Business .R G

(c) How the operation performs

The market, although price competitive, is unable to offer a reliable supply of bunkers. The delivery of bunkers is through a disjointed supply chain with no party being directly answerable to any of the others in the supply chain. There is a lack of efficiency and if the bunkering is conducted by pipeline the rate of pumping is slow. There are also delays in documentation which compounds the problem. Overall the present supply chain is unable to perform the bunkering of a ship within the twelve hour cut off time frame that owners would target 157.

5.2.2 Stage 2

The current operation as described in chapter 4 shows that a large proportion of the time that the ship spends at the port is lost time. In fact there is more time spent waiting for various services than the actual time spent on bunkering. The reasons for this are possibly the length of the supply chain, the number of different players in it, their varying relationships with the other players in the supply chain and the different strategies adopted by each of them, and the fact that they do not all necessarily view the bunker business as their prime priority.

The National Port Authority (NPA) has numerous functions as described in chapter 3 of the National Ports Act¹⁵⁸. The main function is to own, manage, control and administer ports to ensure their efficient and economic functioning, and in doing so the Authority must fulfill a multitude of tasks.

Of relevance to this research is the functions described under 11. (1)

- (g) regulate and control-
- (ii) the entry of vessels into ports, and their stay, movements or operations in and departures from ports.
- (n) provide or arrange for tugs, pilot boats and other facilities and services for the navigation and berthing of vessels in the port.

158 Republic of South Africa National Ports Act 2005

Bunker Callers to the Port of Durban- A Research into How to Gain Back This Lost Business .R G

¹⁵⁷ Recorded times as provided by ISS-Voigt Shipping and John T Rennies and attached as appendix 6

The NPA has to service all ships calling at the port and the present system of berthing is on the basis of first come, first served¹⁵⁹. There are exceptions to this rule with passenger ships and foreign navy ships being accommodated at the head of the queue. There also has to be some practical considerations where the berthing order of ships is left to the discretion of the harbour master's office.

The NPA strategy could be seen as being mostly that of a caretaker strategy although they are starting to embark on a reorganizer strategy with the development of new berths, the proposal to widen the channel and the master plan concepts that they have been showing to industry over the last two years.

The majors have repeatedly stated that their business is white oils and that bunker fuel is not their main priority. Their focus is on what white fuels they are able to achieve from their slate. The sale or export of the residual as bunkers is to facilitate their ability to refine more crude¹⁶⁰.

The strategy of the majors is very much that of caretaker. They have no opposition in the market and are happy to maintain the current levels of operating.

Ship Agents deal with a wide variety of ships and principals, sometimes as liner agents dealing with one specific owner and sometimes as general agents to a multitude of ship owners and ship types. The bunker industry is only a part of the overall agency operation and in many cases the handling of these ships is left to junior operators, as they are viewed as easy ships to handle and good for training purposes. There is also an anomaly in an agent earns more revenue the longer the port stay. ¹⁶¹

This was agreed in terms of the slot berthing system implemented by the port in conjunction with ASABOSA, CLOF and ASL in 2004.

As per comments repeatedly made by the representatives of the majors at the bunker meetings held in 2006

¹⁶¹ ASABOSA tariff allows for charges based both on commodity handled and number of days in port

The agency market is a very competitive market with agents having to compete for business not only on levels of service but also on price. The nature of the market is such that agencies need to be adopting the innovator strategy if they are to grow in the market.

Bunker brokers have an inherent interest in the bunker industry, as it is their livelihood and the sole reason for their industry being in existence. The number of brokers worldwide¹⁶² would suggest that there is money to be made out of bunkers, despite the claims of the local oil majors that it is a nuisance commodity with a lower value than the crude from which it is derived¹⁶³. The broker although involved in the sale of the bunker fuel has no control over the port call or the delivery of the bunkers as both of these functions fall to the NPA, the agent and the major who the fuel has been purchased through and the barge or pipeline.

The strategy bunker broking companies need to follow is one that caters for a very competitive market and so they too would look to adopt the innovator strategy.

Bunker barges and SAPREF bunker control are specifically there to handle bunkers. They have no other business and if the bunker business in the port declines they, along with the bunker brokers will be badly affected by this decline.

The bunker barge industry is a competitive industry, the port currently has the option of using two barge companies and when the new barges come into effect next year this will increase the number of barge operators to three. They also experience competition from the pipeline supply which is a cheaper option as barging presently comes at a \$5.00 per ton premium. This is expected to increase once the double hull barges come into operation 164. The strategy that

¹⁶² IBIA has 45 member companies listed as brokers

¹⁶³ IBIA has 178 companies listed as suppliers of bunkers

¹⁶⁴ Barge operators have indicated that the cost of funding the new barges will necessitate an increase in the current cost structure

needs to be adopted by this segment of the industry is at the very minimum a reorganizer strategy.

The pipeline being linked to the majors would appear to be maintaining the strategy of caretaker. There is investment, but this is restricted to maintaining the current operation as opposed to looking to change the operation.

The major role players responsible for ensuring that a bunker ship comes in and out in under 12 hours are not the parties most affected by the decline in the bunker industry.

5.2.3 Stage 3

The relationships between the various parties in the bunker operation could be reviewed in an effort to stream line the supply chain and to improve efficiencies. It would be fair to assume that the majors and the NPA would not (and should not) be party to any vertical integration, but there is logic in either the bunker broker or the agent extending his control further up or down the supply chain

The parties with the most to gain or to lose from the bunker business are the bunker broker and the actual bunker suppliers, either in the form of the barges or the shore pipeline operators. In view of the pipeline operation being slow and limited to only certain berths, it will not be considered ere as a viable option in looking to improve the turn around time of the ship. The broker is the party who initiates the bunker operation and so the focus should be on the broker vertically integrating down the supply chain. This would mean taking over the control of the agency function and the barge function and incorporating them into the brokerage. In other words the broker would tender for the owners business on an all in cost basis, with the broker then appointing the agent and the barge or pipeline to perform the work. He is then in a better position to ensure that these two parties give a high level of service as he is able to appoint the agency and barge company best suited to do this work

The relationship that the broker enters into with the agent and the barge could either be through a semi-hierarchy relationship, where there is a holding company that the brokerage, the agency and the barge or co-contracting where there is a greater level of interaction between the three parties for their mutual benefit or coordinated contracting relationship where the broker subcontracts the other two parties to fulfill the function of agent and bunker deliverer.

The advantage to the broker of entering one of the above relationships is they would have control over the time the ship is in port. They would be able to look at the option of offering the ship owner an all in price for the bunkers, which would include the agency, port costs and barging. This could be extended to guaranteeing a turn around time of under the 12 hours if the port efficiencies could be improved.

5.3 Port Efficiencies

Improvements to service levels and speed of response are perhaps the best way to reduce the costs of calling at Durban. They have the added value of not arising from one party discounting their fee, but from all parties raising their level of service. The IMO regulations relating to double hulled bunker barges is an ideal opportunity for the port to change over from a shore pipeline supply of bunkers to a completely barge supply operation. The ability of the barges to pump at rates far higher than what the shore pipeline can achieve means that there is an instant saving in time required to receive bunkers. It is also extremely attractive to owners with modern ships that can receive bunkers at higher rates than those used in the model, as they effectively now control their length of time in port. It is not unreasonable to work on port stays of four to six hours for a bunker call for ships receiving bunkers at 500m3 per hour and greater.

The research of the agency recorded delays¹⁶⁵ show that there is a delay to most ships calling at the port and for the bunker ships identified. This delay is currently in excess of four hours. From records taken from ships agency files it reflects that there is often a delay in the attendance to ships between the hours of 0400 to 0630hr and from 1630hrs to 1830hrs, which are the traditional pilot change over times and also those noted as when the most movements are requested¹⁶⁶. If the NPA own slot berthing records are viewed¹⁶⁷ it is evident that there are no movements after 0400hrs until 0600hrs in the morning and 1600hrs and 1800hrs in the evening. If it were possible to reduce these delays and ensure prompter attention then greater efficiencies could be obtained.

The Ports Act says that the NPA is to regulate and control vessel's entry into the port, their stay and departure. It also goes on to state that the NPA must provide or arrange for tugs, pilot boats and other facilities and services. It does not specifically state that the NPA must provide the pilots. It might therefore be possible to look at negotiating with the NPA to allow for the pilot service to become part of the bunker operators' service. This would mean that the pilot is employed directly by the bunker broker in a contractual relationship similar to those they enter into with the agency and the barge.

If the proposed discounting of the tugs is coupled to the quicker turn around of the ship it would be possible to increase the saving in costs to equate to eight hours of hire time for the ship. This additional four hours of saving on port costs and hire for the ship would make the option of maximizing cargo lift at load port and bunkering at Durban to complete the voyage a reality.

165 Appendix 5

167 Appendix 6

Bunker Callers to the Port of Durban- A Research into How to Gain Back This Lost Business .R G

NPA slot berthing statistical information

Port Costs basis distance travelled by the tug and a reduced port stay to 8 hours

Port costs R61102.00

8 hours time lost on hire R39648.00

Reduced Agency fee R7000.00

Total costs R107750.00

The revenue earned in additional freight plus cheaper bunkers would remain the same at R166250.00. If we convert these figures back to USD it equates to the following saving to the owner

Total revenue earned in USD \$23750.00

Total costs incurred in USD \$15393.00

Total saved \$8357.00

This equates to just under half a day's hire being saved. If this is coupled with the high level of service offered by all service providers within the Durban port, then there should be an attraction to using the port for bunkering of ships.

5.4 Port Costs

The ports of Rotterdam, Singapore and Gibraltar all offer a discount on the port dues for bunker ships ¹⁶⁸. Currently the port of Durban offers a discount on the Port dues of 65%, provided that the ship completes her port call and sails within 12 hours of her arrival ¹³⁹. There are numerous levies attached to calling at Durban in the form of VTS, Light Dues and the SAMSA levy. These add up to a substantial amount of the port cost at a combined total of R15046.00.

¹⁶⁸ IBIA port reports

¹⁶⁹ NPA annually published tariff book

VTS R4275.00 **Light Dues** R7318.00 SAMSA Levy R3453.00 Total R15046.00

If the National Port Authority could take these costs into consideration when they review their tariff structure for bunker ships there should be some leeway to discount the VTS and the Light Dues (The SAMSA Levy is collected by the NPA on behalf of SAMSA but they have no say on the levy charged) as they are for services as opposed to being operational costs. The NPA has indicated at the various bunker meetings a willingness to review service charges if they are conducive to encouraging business¹⁷⁰. They are however not in a position to discount on operational costs.

The cost of tugs is by far the highest port related charge and if the distance steamed by the tug is used as a basis for the charges raised, then there is an opportunity for the NPA to charge the tug costs for bunker ships at the same rate as the tug charges in Port Elizabeth. This in itself would allow for a reduction of R11953 for the GRT used as our model.

The pilot fee is an operational fee and it may not be possible to offer the discount on this as was done in the past. The amount that the owner gained from the discount was not significant but the fact that the port offered discounts on bunker ships was a useful marketing tool. If the pilot charge is to remain the port will still be able to make mileage out of the other discounts that it could offer on strictly service related costs.

5.5 Bunker Supply

¹⁷⁰ Nisha Jones NPA representative Bunker Forum meeting 14 August 2006

Reduction in time spent in port and the streamlining of the supply chain will have no effect if the majors continue to experience problems with stock management. Figures obtained from Engen show that 11% of the time the majors are not able to offer bunkers. Coupled to this is the problem created when the majors have too much stock and then need to export it in order to continue with their stated primary function of producing white fuels¹⁷¹.

Engen's representative at the bunker forum meetings have stated that Engen try their best to ensure that all bunkers produced are sold to the local market. Shell and BP have however stated that they export approximately 20% of the bunker fuel they produce.

If the local majors were no longer acting as brokers and suppliers of a product they consider a nuisance factor, but instead simply sold the bunkers they produced to the market then opportunities would be opened up for local black economic empowerment companies to become involved in the trading and supplying of bunkers. They could look to bringing in international suppliers of bunkers in joint ventures. Their experience and global networks would allow for an efficient stock management function of the local product. The economies of scale they would be able to offer would mean that if they have to bring in additional top up stock it would not negatively affect the price. The proposed refinery in Luanda would also prove an asset due to the shorter sailing distances involved.

5.6 Conclusion

The port of Durban is able to offer a high level of service from a safe anchorage, large tugs and experienced pilots right the way through to the supply of good quality fresh water and provisions. The infrastructure of the country allows for

comments by the majors at various times over the last year at the regular bunker meetings confirm that this is their standpoint

owners to send spares to the ship that are cleared quickly and efficiently. Crew signing on and off of ships is facilitated easily with the assistance of immigration and the fact that there are adequate safe and cost effect hotels for them to utilize until the ship arrives or they are scheduled to board their departing flight. The port is a good place to take bunkers and carry out any other owner's matters. This can be marketed to the world shipping community as a worthwhile product as owners worldwide readily admit to the fact that they are impressed by the level of agency service offered in South African and they do take advantage of a port call here to carry out a myriad of requirements.

The factor that has come through clearly from owners is that they cannot take a chance on a port that cannot guarantee bunkers. There is numerous correspondence from owners to agents advising they have cancelled a port call due to a lack of bunkers, as well as correspondence from owners stating they cannot factor the port into their voyage calculations as they are not guaranteed bunkers. From a port's point of view we cannot advertise and market for a service that is unreliable. It is essential that some means of ensuring that the country's refineries and the majors work to resolving the supply problems that they have experienced over the last few years. The port of Durban and the country as a whole need the majors to commit to either providing a reliable source of bunkers, or to allowing others to do so. They have repeatedly stated it is a waste product of no value, but whilst this may be true to them, it is not true to the country as a whole. It is a valuable waste product through which we can create jobs, develop black economic empowerment and reverse the decline in the bunkering industry in South Africa by turning our ports once again into major bunkering hubs.

References

- Association of Ships Agents and Brokers of Southern Africa 2004 2006, *Minutes and correspondence*, Durban
- Bunker World, country market reports and surveys August 2000 through to November 2004. Retrieved February 2006, from www.bunkerworld.com
- Du Plessis, H August 10, 2006 Fuel woes could hit city's port business Cape Argus, Cape Town, August 10, 2006 p.2
- European Commission Study/C.1/01/2002, Advice on Impact of Reduction in Sulphur Content of Marine Fuels Marketed in the EU, Directorate General Environment.
- Fundamentals of Port Management September 2, 1999 Retrieved February 3, 2006, from http://pachomel.pacific.net.sg
- Maritime Gibraltar Port website 2005, *Gibraltar Port....At Your Service* Retrieved January 25, 2006, from http://www.gibraltarport.com/html files/bunkering.cfm
- Grayston, I 2005, International Bunker Industry Association South Africa, Retrieved November 11, 2005
- IBIA Port focus- South Africa August 2005. Retrieved August 17, 2006 from http://www.ibia.net
- IBIA Special Feature Report on BP's Perspective on World Fuel Oil Market October 25, 2004, Retrieved July 17, 2005, from http://www.ibia.net

Ibele, M 2001, Sales Taxation of Bunker Fuel. Retrieved August 22, 2005, from http://www.lao.ca.gov/2001/bunker_fuel/012501_bunker_fuel.html

Jones, T 1997, The Port of Durban and the Durban Metropolitan Economy pp. 42-43

Jones, T 2005, The Provision of Services to Bunker Callers in the Port of Durban – A
Survey of the Economic Impact on the Durban Metropolitan Economy

National Port Authority 2005, *Bunker ship volumes*, Port Control Durban

National Port Authority 2006, *Import and export figures for Durban*, Harbour Revenue

Department

Port of Brisbane Report 2004, *The Economic Contribution of the Port of Brisbane*. Retrieved August 22, 2005 from http://www.portbris.com.au

Port set to be world's busiest February 2004. Retrieved July 15, 2006 from http://www.sedb.com/edcorp/sg/en_uk/index/in_the_news/publications/singapore_invest

Pycraft, M Singh, H & Phihlela, K 2003, Operations Management Southern Africa edition. Pearson Education, South Africa.

Saunders, M, Lewis, P &. Thornhill, A 2003, Research Methods for Business Students, Third Edition, Pearson Education, England.

Singapore – The Regional Hub 2001. Retrieved August 22, 2005 from http://singapore.usembassy.gov/ep/2001/MaritimeHub2001.html

Legislation

Republic of South Africa National Ports Authority Act 12 2005

Glossary

Agency Fee: The money earned by a ships agency company for attending on behalf of a ship owner to the ship. The fee is dependent on the nature of the port call and the length of tie the ship is in port.

Agent: A Company or Person who acts on behalf of the ship owner.

ASABOSA: The Agency Association to which most agents in the country are members. It was formed to give agents a common voice in discussions with the port authority and to ensure that the rights of ship owners and charterers were protected.

Beam: The width of the ship at its widest part

Berthing Gangs: NPA employs labour who are responsible for pulling the ship's mooring lines ashore and making them fast to the bollards on the wharf when the ship is berthing and to release the mooring ropes from the bollards when the ship is sailing.

BMA: Bluff Mechanical Appliance. It is the coal loading facility at the entrance to the port

Bunker Broker: A broker who sells bunkers on behalf of the majors to ship owners and charterers

Bunker Control: They are responsible for the delivery of the bunkers either directly to the ship or onto the barge that then goes to the ship and delivers the bunkers. Bunker Control is part of SAPREF and is answerable to the majors.

Bunker Gang: The team responsible for connecting up the pipes from the shore to the ship so that the bunkers can be pumped on board. They are employed by bunker control

Bunker Ships: Ships calling at a port for the sole purpose of taking bunkers

Bunkers: Fuel used by ships. Word id derived from days of coal fired engines when the bunker was the storage place for the coal.

Chandelling Industry: The supply of ship stores is carried out by the ship chandler. These supplies are fairly large in quantity, as they need to be sufficient to feed a crew of twenty odd people over a period of a month or so. They also supply all the cleaning equipment, paint, tools, and anything else that the ship may decide it needs

Charter Price: On the open market a ship owner can charter out his ship for a daily hire fee. An indicative fee for a ship of 18000mt GRT would be around \$18000.00 per day at the current market rates.

Charterer: A person or company who hires a ship either on a time charter rate (daily fee for an agreed amount of time) or voyage charter (freight rate per ton)

Comes in various types and grades, HFO (Heavy Fuel oil), IFO (Intermediary Fuel Oil) and MFO (Marine Fuel Oil) are all forms of the fuel used for running the main engine of the ship whilst on sea passage. MDO (Marine Diesel Oil) and MGO (Marine Gas Oil) are used for the ships generators and in the main engine when the ship is looking to manoeuvre in and out of ports or canals.

Cost Call: When a ship is not calling at the port to load or discharge cargo she s not making any revenue from the port call and it is therefore referred to as a cost call. Examples of cost calls are bunker calls, calls to carry out repairs or to disembark an injured crew member.

- 81 -

CST this refers to the quality of the HFO, IFO & MFO. The higher the figure the poorer

the grade. In South Africa we can supply from 120cst up to 180cts, 120cst is a blend of

IFO and MDO. Places such as Singapore now offer 380cst.

Deck Staff: Navigation Officers and deck crew consisting of a Bosun, and four to six

able seamen. On berthing one officer is at the bow with some of the crew, one officer is

at the stern with the balance of the crew, whilst the Captain and Chief Officer are in the

bridge with a seaman on the wheel.

Distillates: Marine diesel and marine gas oil are referred to as distillates

Draft: The depth of water a ship draws, it varies as to the amount of cargo the ship has on

board. Every ship has a maximum draft to which she is allowed to load. It is calculated

according to her construction and the required freeboard needed to ensure she will always

stay safely afloat. This is shown on the ships sides by the Plimsoll line.

Engine room staff: The engineers and greasers responsible for ensuring the engine

works. Usually consists of one engineer and one greaser working down there at any given

time, although they will increase this when the ship is looking to come into or sail from

port.

Fairplay: A shipping magazine published on a monthly basis and seen to be an

authoritative voice in the industry

Freight Rate: Price in US Dollars per metric ton that a ship owner offers to cargo

interests for transporting their goods between two predetermined places. Rate is

determined by prevailing market forces

Grain products: Maize, wheat, soya

Gross Tonnage (GRT): The gross registered tonnage or gross tonnage of a ship is considered to be the revenue earning capacity of the ship. It is a measure of all the enclosed spaces within a ship and it is a volumetric measurement.

Hire: The revenue earned by an owner through chartering out his ship on a time charter. It is a daily rate given in US dollars.

IBIA: International Bunker Industry Association. Its members are bunker brokers who arrange for the purchase of bunkers on behalf of ship owners at a designated port. It is an international body and whilst the South African branch members pay their fees directly to the international body they do have a local committee that tries to resolve issues pertaining to the South African members.

IMO: International Maritime Organisation, a division of the United Nations responsible for the safety of live at sea as well as the protection of the marine environment from events such as pollution by ships.

Independents: Companies with the financial ability to import fuel oil for ships as opposed to relying to the refining process undertaken by the majors

IVLBF: Island View liquid Bulk Forum, a body formed to look after the interests of the oil and chemical tankers that call at the Island View berths in Durban. It consists of ship owners, agents, the NPA, the majors and the chemical pipeline operators, being Island View Storage and PD Terminals.

Length Overall: The length of a ship from the front of the bow to the back of the stern. It is the ships maximum length.

Light Dues: a fee raised by the NPA to cover the costs of maintaining the lighthouses and bouts around our coast and in our harbours

Lloyds Open Form: A salvage agreement form, which salvage operators will insist the owner signs prior to them taking up the tow of a ship in distress. The difference in potential revenue for the salvage operator if they succeed in getting the owner to agree to Lloyds open form, as opposed to them simply hiring a tug for a couple of days, is substantial

Made fast: This is a nautical term meaning that the ship is made secure to the berth or a tug by means of mooring ropes or in the case of a tug by a steel wire.

Marpol Annex VI: An effort by the IMO to reduce the sulphur content in marine fuels as these are seen as a cause of pollution contributing to global warming

Maydon Wharf: These are the berths up at the far end of the harbour furthest away from the port entrance

Movements: This term is used to describe the process of ships coming into the port, sailing from the port or shifting berths. It is derived from the movement book which is used to record all instructions given by the pilot during the course of the operation

New Pier: Consist of the Durban Pier one container terminal and the Durban Container Terminal

NPA: National Port Authority, they are the landlords of all port land and are responsible for ensuring the most efficient commercial use of that land. The NPA also control the functions of Pilotage and tugs that are used for the berthing, sailing and shifting of ships into and out of the ports

Oil Majors: Term used to define the group of Shell, BP, Engen and Chevron, who are responsible for the importing of crude oil that is refined at the coast and who supply bunker fuel to the local market.

Pilot Services: Ships coming into or sailing from ports or shifting from one berth to another require the service of a Pilot. The Pilot is employed by the NPA, they have experience in the port where they are pilots and act as assistants to the Captain of the ship, who always has the final say.

Point Berths: These are situated to the city side of the port as you come into the harbour

Port Charges: The costs that a ship will incur in coming into a port, carrying out her business and then sailing. These include but are not limited to Port Dues, Light Dues, VTS, SAMSA Levy, Pilotage, Tugs, Berthing Gangs, Running Lines, and Agency Fees etc

Port Dues: A fee levied by the NPA against each ship calling at the port. It is to cover the cost for the use of the port and is based on the ship's gross tonnage and the number of days she spends in the port.

Principals: In the context of this dissertation it refers to ship owners or charterers to who the agent must report and act on behalf of.

Product: Term send to group the various commodities in the marine fuel market

Pump rate: The speed at which the ship can receive the bunkers from the shore pipe as well as the speed at which punker control can pump the product from the shore tanks to the ship

SAFREP Reports: These are issued daily by the port giving details of all the ships that arrived or sailed over the preceding 24 hours.

SAMSA: South African Maritime Safety Association. A body responsible for all maritime matters around our coast and for carrying out port State control inspections to ships calling at our ports to ensure that they are seaworthy and complying with

international safety regulations. They cover their operational costs by raising a levy against all ships calling at South African ports.

SAPREF: South African Petroleum Refineries. This consists of Shell and BP who have a joint refinery process in Durban and who store their bunker fuel in the same tank. Bunker Control is then responsible for delivering this to the ships and is answerable to SAPREF. Engen whilst not part of SAPREF works in close conjunction to them and also uses Bunker Control for the delivery of their bunkers to the ships.

Shore tank changeover: The bunkers are stored in various tanks and when a tank is close to empty it is necessary for Bunker Control to change over. The bunkering speed before they change over is far slower than normal as there is very little product in the tank.

Slot system: The day is divided into two hourly slots during which time the port is able to handle four ship movements. These can either be ships looking to enter the port, sail from the port or to shift from one berth to another. The limitation on the number of slots is due to the constraints of the harbour entrance which can only safely allow one ship to enter or to leave at a time.

Spot: A shipping term that refers to the cargo, ship or bunkers being readily available and waiting for business

Voyage Routing: A ship owner will decide prior to the ship arriving at the load port which route the ship will proceed from the load port to the port of discharge and any necessary stops along the way for bunkers

VTS: Vessel Tracking System, a RADAR based system of monitoring all ships approaching the port, all ships at the anchorage and all ships in the harbour. It is a safety system operated by the NPA and the cost is recovered against each ship that calls at the port

White Oils: Refined products such as jet fuel, paraffin, petrol, gas oil, etc that come from the refining of crude oil.

Working cargoes: Ships calling to load or discharge cargo at a specific port

Glossary

Agency Fee: The money earned by a ships agency company for attending on behalf of a ship owner to the ship. The fee is dependent on the nature of the port call and the length of tie the ship is in port.

Agent: A Company or Person who acts on behalf of the ship owner.

ASABOSA: The Agency Association to which most agents in the country are members. It was formed to give agents a common voice in discussions with the port authority and to ensure that the rights of ship owners and charterers were protected.

Beam: The width of the ship at its widest part

Berthing Gangs: NPA employs labour who are responsible for pulling the ship's mooring lines ashore and making them fast to the bollards on the wharf when the ship is berthing and to release the mooring ropes from the bollards when the ship is sailing.

BMA: Bluff Mechanical Appliance. It is the coal loading facility at the entrance to the port

Bunkers: Fuel used by ships. Word id derived from days of coal fired engines when the bunker was the storage place for the coal.

Comes in various types and grades, HFO (Heavy Fuel oil), IFO (Intermediary Fuel Oil) and MFO (Marine Fuel Oil) are all forms of the fuel used for running the main engine of the ship whilst on sea passage. MDO (Marine Diesel Oil) and MGO (Marine Gas Oil) are used for the ships generators and in the main engine when the ship is looking to manoeuvre in and out of ports or canals.

CST this refers to the quality of the HFO, IFO & MFO. The higher the figure the poorer the grade. In South Africa we can supply from 120cst up to 180cts, 120cst is a blend of IFO and MDO. Places such as Singapore now offer 380cst.

Bunker Broker: A broker who sells bunkers on behalf of the majors to ship owners and charterers

Bunker Control: They are responsible for the delivery of the bunkers either directly to the ship or onto the barge that then goes to the ship and delivers the bunkers. Bunker Control is part of SAPREF and is answerable to the majors.

Bunker Gang: The team responsible for connecting up the pipes from the shore to the ship so that the bunkers can be pumped on board. They are employed by bunker control

Bunker Ships: Ships calling at a port for the sole purpose of taking bunkers

Chandelling Industry: The supply of ship stores is carried out by the ship chandeller. These supplies are fairly large in quantity, as they need to be sufficient to feed a crew of twenty odd people over a period of a month or so. They also supply all the cleaning equipment, paint, tools, and anything else that the ship may decide it needs

Charter Price: On the open market a ship owner can charter out his ship for a daily hire fee. An indicative fee for a ship of 18000mt GRT would be around \$18000.00 per day at the current market rates.

Charterer: A person or company who hires a ship either on a time charter rate (daily fee for an agreed amount of time) or voyage charter (freight rate per ton)

Cost Call: When a ship is not calling at the port to load or discharge cargo she s not making any revenue from the port call and it is therefore referred to as a cost call. Examples of cost calls are bunker calls, calls to carry out repairs or to disembark an injured crew member.

Deck Staff: Navigation Officers and deck crew consisting of a Bosun, and four to six able seamen. On berthing one officer is at the bow with some of the crew, one officer is

at the stern with the balance of the crew, whilst the Captain and Chief Officer are in the

bridge with a seaman on the wheel.

Draft: The depth of water a ship draws, it varies as to the amount of cargo the ship has on

board. Every ship has a maximum draft to which she is allowed to load. It is calculated

according to her construction and the required freeboard needed to ensure she will always

stay safely afloat. This is shown on the ships sides by the Plimsoll line.

Distillates: Marine diesel and marine gas oil are referred to as distillates

Engine room staff: The engineers and greasers responsible for ensuring the engine

works. Usually consists of one engineer and one greaser working down there at any given

time, although they will increase this when the ship is looking to come into or sail from

port.

Fairplay: A shipping magazine published on a monthly basis and seen to be an

authoritative voice in the industry

Freight Rate: Price in US Dollars per metric ton that a ship owner offers to cargo

interests for transporting their goods between two predetermined places. Rate is

determined by prevailing market forces

Grain products: Maize, wheat, soya

Gross Tonnage (GRT): The gross registered tonnage or gross tonnage of a ship is

considered to be the revenue earning capacity of the ship. It is a measure of all the

enclosed spaces within a ship and it is a volumetric measurement.

Hire: The revenue earned by an owner through chartering out his ship on a time charter.

It is a daily rate given in US dollars.

IBIA: International Bunker Industry Association. Its members are bunker brokers who arrange for the purchase of bunkers on behalf of ship owners at a designated port. It is an international body and whilst the South African branch members pay their fees directly to the international body they do have a local committee that tries to resolve issues pertaining to the South African members.

IMO: International Maritime Organisation, a division of the United Nations responsible for the safety of live at sea as well as the protection of the marine environment from events such as pollution by ships.

IVLBF: Island View liquid Bulk Forum, a body formed to look after the interests of the oil and chemical tankers that call at the Island View berths in Durban. It consists of ship owners, agents, the NPA, the majors and the chemical pipeline operators, being Island View Storage and PD Terminals.

Independents: Companies with the financial ability to import fuel oil for ships as opposed to relying to the refining process undertaken by the majors

Length Overall: The length of a ship from the front of the bow to the back of the stern. It is the ships maximum length.

Light Dues: a fee raised by the NPA to cover the costs of maintaining the lighthouses and bouts around our coast and in our harbours

Lloyds Open Form: A salvage agreement form, which salvage operators will insist the owner signs prior to them taking up the tow of a ship in distress. The difference in potential revenue for the salvage operator if they succeed in getting the owner to agree to Lloyds open form, as opposed to them simply hiring a tug for a couple of days, is substantial

Made fast: This is a nautical term meaning that the ship is made secure to the berth or a tug by means of mooring ropes or in the case of a tug by a steel wire.

Marpol Annex VI: An effort by the IMO to reduce the sulphur content in marine fuels as these are seen as a cause of pollution contributing to global warming

Maydon Wharf: These are the berths up at the far end of the harbour furthest away from the port entrance

Movements: This term is used to describe the process of ships coming into the port, sailing from the port or shifting berths. It is derived from the movement book which is used to record all instructions given by the pilot during the course of the operation

New Pier: Consist of the Durban Pier one container terminal and the Durban Container Terminal

NPA: National Port Authority, they are the landlords of all port land and are responsible for ensuring the most efficient commercial use of that land. The NPA also control the functions of Pilotage and tugs that are used for the berthing, sailing and shifting of ships into and out of the ports

Oil Majors: Term used to define the group of Shell, BP, Engen and Chevron, who are responsible for the importing of crude oil that is refined at the coast and who supply bunker fuel to the local market.

Pilot Services: Ships coming into or sailing from ports or shifting from one berth to another require the service of a Pilot. The Pilot is employed by the NPA, they have experience in the port where they are pilots and act as assistants to the Captain of the ship, who always has the final say.

Point Berths: These are situated to the city side of the port as you come into the harbour

Port Charges: The costs that a ship will incur in coming into a port, carrying out her business and then sailing. These include but are not limited to Port Dues, Light Dues, VTS, SAMSA Levy, Pilotage, Tugs, Berthing Gangs, Running Lines, Agency Fees etc

Port Dues: A fee levied by the NPA against each ship calling at the port. It is to cover the cost for the use of the port and is based on the ship's gross tonnage and the number of days she spends in the port.

Principals: In the context of this dissertation it refers to ship owners or charterers to who the agent must report and act on behalf of.

Product: Term send to group the various commodities in the marine fuel market

Pump rate: The speed at which the ship can receive the bunkers from the shore pipe as well as the speed at which bunker control can pump the product from the shore tanks to the ship

SAMSA: South African Maritime Safety Association. A body responsible for all maritime matters around our coast and for carrying out port State control inspections to ships calling at our ports to ensure that hey are seaworthy and complying with international safety regulations. They cover their operational costs by raising a levy against all ships calling at South African ports.

SAFREP Reports: These are issued daily by the port giving details of all the ships that arrived or sailed over the preceding 24 hours.

SAPREF: South African Petroleum Refineries. This consists of Shell and BP who have a joint refinery process in Durban and who store their bunker fuel in the same tank. Bunker Control is then responsible for delivering this to the ships and is answerable to SAPREF.

Engen whilst not part of SAPREF works in close conjunction to them and also uses

Bunker Control for the delivery of their bunkers to the ships.

Shore tank changeover: The bunkers are stored in various tanks and when a tank is

close to empty it is necessary for Bunker Control to change over. The bunkering speed

before they change over is far slower than normal as there is very little product in the

tank.

Slot system: The day is divided into two hourly slots during which time the port is able

to handle four ship movements. These can either be ships looking to enter the port, sail

from the port or to shift from one berth to another. The limitation on the number of slots

is due to the constraints of the harbour entrance which can only safely allow one ship to

enter or to leave at a time.

Spot: A shipping term that refers to the cargo, ship or bunkers being readily available and

waiting for business

Voyage Routing: A ship owner will decide prior to the ship arriving at the load port

which route the ship will proceed from the load port to the port of discharge and any

necessary stops along the way for bunkers

VTS: Vessel Tracking System, a RADAR based system of monitoring all ships

approaching the port, all ships at the anchorage and all ships in the harbour. It is a

d=safety system operated by the NPA and the cost is recovered against each ship that

calls at the port

White Oils: Refined products such as jet fuel, paraffin, petrol, gas oil, etc that come from

the refining of crude oil.

Working cargoes: Ships calling to load or discharge cargo at a specific port

APPENDIX 1

IBIA Summary of Bunker Shrinkage Survey



THE INTERNATIONAL BUNKER INDUSTRY ASSOCIATION

5 July 2006

Dear Sir / Madam

Summary of Bunker Shrinkage Survey

Survey conducted by IBIA Southern Africa

The consistent decline of the South African bunker market from the peak in 1997 has been of concern to the whole bunker industry for a number of years. Since the issue was first minuted and termed the "bunker shrinkage issue" at an IBIA executive committee meeting in March 2004, IBIA has attempted to bring the issue into the spotlight.

It was decided at the AGM in November 2005 by all IBIA members present that the problem should be formally addressed and the way forward should be to conduct a survey to ascertain the causes of the shrinkage. Consideration was given to employ a professional agency in London to carry out this research but it was abandoned due to the excessive cost (IBIA was quoted PNDS20 000).

Before a survey questionnaire could be drafted it was agreed that IBIA members present compile a list of the top reasons they believe are the root causes of the bunker market shrinking in South Africa. Out a sample of about eight replies the survey questionnaire was drafted listing all the reasons the IBIA committee thought were most pertinent.

The survey questionnaire was sent to ASABOSA, IBIA International (in order to get international respondents input) and all the major participants in the bunker market in South Africa (including all the major oil companies). This is the result of that survey completed 30 June 2006.

IBIA Southern Africa would like to take the opportunity to thank all those that took the time to complete the questionnaire and Colin Nicholson, the IBIA Secretary for his efforts in collating and administering the survey. We trust you will find the results helpful and informative.

SURVEY METHODOLOGY

Written and verbal surveys completed, comprising:

46% ships agent/s
33% bunker trader/s
7% barge operator/s
7% ship owner/s
7% oil major/s

The survey results therefore should be a representative sample of opinion of the whole industry. As input was received from all role players, we believe the results represent a balanced view.

Respondents we asked to give a ranking of the relative importance of the listed "shrinkage reasons" per port.

The full list of the causes of shrinkage are given below but only the scores of the top ten causes are listed in this summary. Respondents were asked to rank the reasons from the most important to the least important reason.

The survey scores where derived by using the following method: only the reasons that where ranked from first to fourth most important where used. Out of those results a weight was given of between 1 to 4; with 4 points if a respondent ranked it first, 3 if he/she ranked it second, 2 if he/she ranked it third and 1 if he/she ranked it fourth. The accumulated points indicate the relative importance of the said reason compared to all the other reasons provided.

CAPE TOWN

16 Survey questions

Port calling costs are too expensive
RME 25 is not available
A delivered price is not quoted
Unreliable product supply
No off shore bunkering
Poor service levels at the port
The Cape Town route is avoided in favour of Suez, due to high charter rates
Draft restrictions
Oil majors do not perceive bunkers as a priority
Non availability of 380 cst
Lack of competent pilots
Bunker only callers is not a priority for the NPA
Each of the 3 terminals are scheduled by different berth planners resulting a in lack of
co-ordination
Slow barge delivery service
Expensive MFO & MGO prices
Poor service by the Oil majors

	TOP 10 SHRINKAGE REASONS CAPE TOWN	SCORE
1	Unreliable product supply	283
2	Port calling costs are too expensive	238
3	Oil majors do not perceive bunkers as a priority	117
4	RME 25 is not available	72
5	Bunker only callers is not a priority for the NPA	54
6	Expensive MFO & MGO prices	45
7	Draft restrictions	36
8	No off shore bunkering	36
9	Poor service levels at the port	36
10	Poor service by the Oil majors	27

Commentary

It is abundantly clear that in Cape Town the industry sees unreliable product supply and high port calling costs as paramount causes of declining bunker market share. The famous "feast or famine" reputation of Cape Town over many years has clearly had an impact in terms of chasing bunker business away in the minds of the respondents.

Of note, especially compared to the Durban results, is the much higher score unreliable supply achieved. It could be interpreted as unreliable product supply is even more of a problem in the minds of the industry in Cape Town than the situation in Durban (where two refineries ensure better product supply continuity).

DURBAN

14 Survey questions

Port calling costs are too expensive
RME 25 is not available
A delivered price is not quoted
Unreliable product supply
No off shore bunkering
Poor service levels at the port
Draft restrictions
Oil majors do not perceive bunkers as a priority
Non availability of 380 cst
Lack of competent pilots
Bunker only callers is not a priority for the NPA
Slow barge delivery service
Expensive MFO, MDO & MGO prices
Poor service by the Oil Majors

	TOP 10 SHRINKAGE REASONS DURBAN	SCORE
1	Port calling costs are too expensive	242
2	Unreliable product supply	191
3	Poor service levels at the port	171
4	Bunker only callers is not a priority for the NPA	90
5	Oil majors do not perceive bunkers as a priority	81
6	RME 25 is not available	72
7	Poor service by the Oil Majors	54
8	Lack of competent pilots	36
9	Expensive MFO, MDO & MGO prices	36
10	Draft restrictions	18

Commentary

The top two reasons are the same as Cape Town, clearly showing the primary causes of shrinkage from the South African bunker industry. However the No.1 reason is not unreliable supply but port call costs. The top six reasons are the same as that of Cape Town with small differences in rank position and weighting. Additional causes that make the top ten are a lack of competent pilots which is clearly identifiable reason and therefore easier to address.

RICHARDS BAY

13 Survey questions

Port calling costs are too expensive
RME 25 is not available
A delivered price is not quoted
Unreliable product supply
No off shore bunkering
Poor service levels at the port
Oil majors do not perceive bunkers as a priority
Non availability of 380 cst
Lack of competent pilots
Bunkering is not a priority for the NPA
Slow barge delivery service
Expensive MFO & MGO prices
Poor service by the Oil majors

	TOP 10 REASONS FOR SHRINKAGE RICHARDS BAY	SCORE
1	Port calling costs are too expensive	251
2	Poor service levels at the port	200
3	Expensive MFO & MGO prices	154
4	Unreliable product supply	152
5	Bunkering is not a priority for the NPA	102
6	Oil majors do not perceive bunkers as a priority	52
7	RME 25 is not available	51
8	Lack of competent pilots	26
9	No off shore bunkering	13
10	Non availability of 380 Cst	13

Commentary

Interestingly, the unreliable product supply does not feature that strongly in Richards Bay. The fact the poor service levels ranks no. 2 may be due to the fact that it is a cargo port and the NPA place greater resources and preference to cargo ships as apposed to bunker ships. Expensive bunker prices did not make the top 5 in Durban and Cape Town but is the third most important factor in Richards Bay; this may be ascribed to the freight premium charged to bring product from Durban.

It is IBIA Southern Africa's hope that these survey results will help stimulate debate and add momentum to the lobby to address the concerning decline in the South African bunker market.

It is our expectation that it will bring the most important causes of the decline into the spotlight. If these results will help focus effort and channel energy into addressing the problem of high port call costs and the question of unreliable product availability - the two chief culprits - then it's purpose will have been achieved.

Shrinkage is a complex issue with many variables affecting the aggregate bunker demand so it is imperative that we need to isolate a few of the most important causes and not waste time and energy on "shot-gunning" the problem. When that happens, the people most involved and most able to effect change get shot! If we do that we will just be adding to the problem and more debate will just create more hot air that usually never end's in action. If we, as an industry, can make a collective effort in the right direction we are sure that a meaningful difference will be made.

Since the South African bunker market is not simply a victim to changing shipping patterns, global trends or competitor port activities (such as the bunker Goliath that is Singapore), we believe there are concrete steps that can be taken to help address the situation – at worse slow the decline and at best reverse the negative trend. There has to be economically sensible ways that will help attract the hundreds of ships that are passing us by every month!

IBIA is currently working closely with ASABOSA to jointly act as a catalyst that we hope will result in solutions being found for the problem of the *stunted growth* of this industry. We hope that out of these discussions and meetings a working group with teeth will be formed, tasked with implementing a time bound, concrete strategy to address the issues as mentioned.

We have sent this survey to you as an open invitation to solicit your commentary, your own interpretation and most of all your input. Kindly address all responses or questions to Mr. Colin Nicholson at colinnic@iafrica.com

Yours sincerely.

Andre Baard Chairman

IBIA Southern Africa

Baard.

APPENDIX 2

SAFREP Report Sample

						_	-		
SAFR	EP Report			-	NDA				Port of Durba
72.33	El Report				NPA /				101001201
			_		H //				
Panort D	Date: 21 Nov 2005 07	.47					Pariod: 1	0 Nov 2005 00:00	0 to 19 Nov 2005 23
			TT7/ 000 / T T	(XX 0.0 4.0 TXX 1.15.5.4 T XX 1.4	2157 1 99 3 60 40		1 Ci lou.	19 110 4 2003 00.00	
ommeni	is: Zoth August2005	\ IWES:	HW 0334 L	W 0943 HW 1554 LW	2157 1.88 IVI 0,40m				No. of Items:
уре	Vessel	Callsign	GRT	Agent	Port of Reg.	Port Limits	Breakwater	Last Port	Next Port
	BELUGA EMOTION	V2OQ6	9611	MAINPORT AFRICA	ANTIGUE	18 Nov 2005 20:00	19 Nov 2005 01:00	SINGAPORE	VICTORIA.
	MOL BRAVERY	3FXX4	41114	MOL	PANAMA CANAL	16 Nov 2005 02:00		SINGAPORE	SANTOS- SP
arrival	UNI PROMOTE	H3UJ	17887	Green Africa	PANAMA CANAL		19 Nov 2005 03:15	SINGAPORE	SINGAPORE
	SEA MILD	3FCF4	22145	ISS VOIGT SHIPPING	PANAMA CANAL			MUNDRA	PUSAN / BUSAN
	SMITWIJS SINGAPORE	PHHB	2673	GAC SHIPPING	DUTCH	19 Nov 2005 01:00	19 Nov 2005 04:42	SINGAPORE	LAGOS
Arrival	MSC FLORIDA	ELUP0	51364	MSC	MONROVIA		19 Nov 2005 07:00	PORT ELIZABETH	PORT ELIZABETH
Arrival	ATHLOFOROS	9HPD7	15266		MALTA	18 Nov 2005 23:30	19 Nov 2005 07:10	NACALA	SEMARANG
	ID CONTENDER	H9YW		King & Sons		The second secon	CAN Service Assessment of the Control of the	BEIRA	RICHARDS BAY
Arrival		PC 210, 141 6 5	8416	Mentor Shipping	PANAMA CANAL	18 Nov 2005 20:30	19 Nov 2005 10:06	1000000	WARRING AND STREET
Arrival	CHELSEA BRIDGE MORNING DEW	C6IW8	47242	GAC SHIPPING	NASSAU- NEW PROVIDEN		19 Nov 2005 10:11	SINGAPORE	ARGENTINA REUNION
Arrival	The state of the s	3EMFZ	41197	Diamond Shipping	PANAMA CANAL	19 Nov 2005 03:00	19 Nov 2005 12:10	PORT ELIZABETH	The state of the s
Arrival Arrival	PACIFIC QUEST NEDROMA	A8BI2 7THS	31403	Bridge Marine	LIBERIA	15 Nov 2005 15:15	19 Nov 2005 12:16	SINGAPORE	CAPE TOWN ABIDJAN
Arrival	DOLLO DE SECURITORIO DE LA CONTRACTORIO DELICA DE LA CONTRACTORIO DE L	9HXD7	15908	Star Shipping	MALTA	19 Nov 2005 12:00	19 Nov 2005 13:12	RANGOON	COLOMBO
Arrival	ASIA STAR		16043	Polaris	MALTA	19 Nov 2005 14:30	19 Nov 2005 15:35	ABIDJAN	SEPETIBA- BAHIA DE- R
	MARUBA CATHAY ATLANTIC TRADER	DQZS	23809	Austral Maritime Services	GER	19 Nov 2005 15:15	19 Nov 2005 19:00	PORT KELANG	SALALAH
Arrival Arrival	DOLPHIN COAST	V2IR ZR3170	16165 1619	Safmarine	LEER	18 Nov 2005 00:00	19 Nov 2005 20:19	SALALAH	RICHARDS BAY
Arrival	DELMAS ALOE			Fuel Firing Services	DURBAN	19 Nov 2005 20:00	19 Nov 2005 20:30	DURBAN	
*	CIELO DI ROMA	P3ZQ8	18792	John T Rennies	CLP	19 Nov 2005 16:00	19 Nov 2005 21:00	DUBAI	LUANDA
Departure Departure	EPIC EPIC	IBCK 9HYR2	25382	King & Sons	VALLETTA	15 Nov 2005 11:30	19 Nov 2005 03:36	YANBU	YANBU FREMANTLE- WA
	VIBBKE		16543	Oceanic Seagull Maritime	MALTA	18 Nov 2005 11:45	THE STREET SECTION AND ADDRESS.	SINGAPORE	
Departure		C6UI9	16940	Barwil	BAHAMAS	17 Nov 2005 16:15		SINGAPORE	VIGO
Departure	SS WILSON PONGOLA	WNPD	15836	John T Rennies	NEW YORK	17 Nov 2005 17:15	The state of the s	5 W. S. A. S.	MOMBASA
Departure	GALAECIA	V2PE2	7959	OCEAN AFRICA	ANTIGUE	16 Nov 2005 07:10			MAPUTO HIGH SEAS
Departure		EBXD	840	Del Shipping & Trading	SPAIN	16 Nov 2005 07:00			
Departure	GENCO PROGRESS DOLPHIN COAST	ELUQ8 ZR3170	18038	ISS VOIGT SHIPPING	HONG KONG	16 Nov 2005 17:15		The state of the s	RICHARDS BAY
Departure	FAITH 1	HOOZ	1619 46551	Fuel Firing Services	DURBAN CANAL	17 Nov 2005 07:00		RICHARDS BAY	RICHARDS BAY
Departure Departure		3FXX4	41114	Green Africa	PANAMA CANAL	15 Nov 2005 09:00	11. THE RESIDENCE OF THE PARTY OF	PLANE A PLANE SPECIAL SOCIAL	CAPE TOWN
				MOL	PANAMA CANAL	16 Nov 2005 02:00			SANTOS- SP
Departure	Annual of the Control of the Control	V2OQ6 9VAL8	9611	MAINPORT AFRICA	ANTIGUE	18 Nov 2005 20:00			VICTORIA
Departure	urban - SAFREP Report	9VAL8	22714	THEMBELA	SINGAPORE	11 Nov 2005 20:00	19 Nov 2005 19:38	MOSSEL BAY	CAPE TOWN

ILIA GEM AFRICAN JAGUAR BI RYU GANG NORD BULKER DCEANMATE NIKOS N NORD OCEAN CAPE JAFFA ASTRA P FEAM SPIRIT	31144 MINA SAQR 16041 MOMBASA 6582 MONGOLIA 29357 MULDWARKA 22009 MUMBAI 23186 MUMBAI 30058 MUMBAI 16978 OWENDO 17666 PARADIP 22215 PARADIP	EAF III SS	ORDERS FREEMANTLE ABIDJAN SANTOS BUENOS AIRES SANTOS SANTOS ORDERS ARGENTINA	A A S S S S S
SIREN	17199 PARANAGUA	S	BEDI	
ARIES	6509 PARANAGUA	S.	BOMBAY	ł
ANGELIKI	15797 PARANAGUA	S	SINGAPORE	F
A PROLOGUE	17277 PARANAGUA	S	SINGAPORE	F
NORNA	21749 PARANAGUA	S	SINGAPORE	F
NEDROMA	16013 PARANAGUA	S	SUDAN	Α
NINA	8205 PARANAGUA	S	, ~TULEAR	
CLIPPER LANCASTER	17209 POINTE NOIRE	Α	ORDERS	
KOPER	13696 POINTE NOIRE	Α	YANBU	
CIELO DI PARIGI	23843 PORT ALLEN		PORT DICKSON	
SEA HOPE	17061 PORT GENTIL	Α	CHINA	F
CONFIDENCE	17594 PORT GENTIL	Α		
SELINDA	17784 PORT GENTIL		0011417017	٠.,
WAPPEN VON	5145 PORT KELANG	F	CONAKRY	٨
CSCL LONGKO	25535 PORT KELANG	F	TEMA	Α
MAJOR BASIL	16591 PORT LOUIS 5815 REUNION	A	ORDERS	
ANNE ISLAND GEM	17065 RICHARDS BAY	A A	BANANA ORDERS	
SIGLOO NORSE	8661 RIO GRANDE	S	KAOHSUNG	F
NIK MARY	RIO GRANDE	S	SINGAPORE	F
GLORY MOUNTAIN	26835 ROSARIO	S	ORDERS	•
DYNAMIC ENERGY	46500 RUWAIS	0	GIBRALTAR	
SPRING	18374 SAIGON	F	LOBITO	
ASTRA	28200 SALDANHA	A	SHANGHAI	F
ERNST OLDENDORFF	16405 SAN LORENSO	S	CHINA	F
SEALIGHT II	25338 SAN LORENSO	S	CHITTAGONG	I
LOK PATRAP	16834 SAN LORENSO	S	MANILA	F·
EBER	11535 SAN LORENSO	S	MAPUTO	Α
LEVANTES	17273 SAN LORENSO	S	MAPUTO	Α
NORDIC BULKER	16605 SAN LORENSO	S	MARIVELES	
PONTKRATIS	16933 SAN LORENSO	S	MOMBASA	Α
MANYASI	16754 SAN LORENSO	S	ORDERS	
NEMA N	15455 SAN LORENSO	S	SEMARANG	
CHONG CHON GANG	9147 SANTOS 12811 SANTOS	S	BERBERA	
SELCON THAMISA NAREE	20232 SANTOS	S	BERBERA CHINA	F
CHIP SAM	6458 SANTOS	S	CHITTAGONG	1
BANGLAR GOURAB	9782 SANTOS	S	CHITTAGONG	i
ATOL	15782 SANTOS	S	CHITTAGONG	i
AIN OUSSERA	18784 SANTOS	S	KARACHI	1
PYTHAGORAS	17055 SANTOS	S	ORDERS	
ALEXIS	15904 SANTOS	S	PORT SUDAN	Α

API OGASSARI DUA GIOS NECTARIOS 'ERA OLDEN TAKA AGAMI OMMODORE JAVAJO PRINCESS JANJIN BRISBANE JALINEE NAREE	20945 SINGAPORE 14331 SINGAPORE 23353 SINGAPORE 11594 SINGAPORE 5589 SINGAPORE 30047 SINGAPORE 22053 SINGAPORE 16252 TAMPA 14792 THAILAND 10598 VALPARAISO	F F F F F F F S	ARGENTINA ARGENTINA LAGOS LUANDA PORT ALFRED RICHARDS BAY SEPETIBA -B SINGAPORE DAR ES SALAAM ORDERS	S S A A F A
IUNIOR S MINSOME WISDOM PHUONG DONG 1 DONETSK VELSON SAN ANTONIO PACIFIC TRADER THALASSINI MAKARIOS DUBULTI CANOPUS KIRAN ATLANTIC NCA MAIDEN PROTECTOR CORAL RANGER IRAN KASHANI	15262 YOKOHAMA 6664 8995 9489 13677 16043 16165 16543 16722 17532 20279 21968 22531 24942 25498 25770 26412	F	PARANAGUA	S .

APPENDIX 3

NPA Durban Daily Port List Sample

		DOOLTION OF CHIEF FOR	THE DOOR OF THE	
		POSITION OF SHIPS FOR 30 MAY 2006	THE PORT OF DURBAN	-
		30 MAY 2006		
				
BERTH	ETA	VESSEL NAME	AGENT	TYPE
POINT				
+				
3,		THOR ENERGY	BARW	LBY
BEXT.				
<u> </u>				
)	*	DIAMOND LAND	K&S	GEN
		ACONKAGUA BAY	SUPER	L/BY
				-
			<u> </u>	
			+	
1		<u> </u>	 	
EXT	- 			-
		COOL EXPRESS	SUP	FRUIT
	×	HARU VERDY	POCO	FRUIT
)/P	1-1	/ · · · · · · · · · · · · · · · · · ·	1	
		POOLSTER / ASTRA	SEACLAD/FRUITCARE	GEN/FRUIT
	*	HUAL DURBAN	JTR	CAR
ER NO 1				
0	1	VILLA DE RIBAMAR	TRT	F/V
1				
2				
3				
1A				
4B			 	
5	1 4	CSCL LONGKOU	SEAC	CONT
6				
7		 	 	
YDON WHARF		-		
O DOM MINKE	- */-	F/V PICO TRESMARED/IANN	DEL/SALAMAT	FISH
	-+~	I TOO I TECHNICAL DITAIN		
				ļ. ————————————————————————————————————
	*		SAL	FISH
	J.	VOYAGER	K&S	GEN
	1	ATLANTIC REEFER	POCO	FRUIT
				<u> </u>
		 	· ·	
	-	 		
			•	
		\		

CONTAINER TERMINAL				
108	1 *	MSC CLORINDA	MSC	CONT
109	*	TUGELA	O/AFRIF	CONT
200		MSC CARMEN	MSC	CONT
201				
202	¥-	MOL ASANTE	MOL	CONT
203	+ 5	, SANTA ALINA	SAFM	CONT
204		CAP CARMEL	HAM	CONT
205		/		
206		DOL COAST	FFS	L/BY
B.C.A.		/		
1		/		
2	7	GLOBAL SANTOSH	TALLSHIPS	COAL
3				
4		7.		,
GRAVING DOCK	1	EUGENIE	SEMA	REPAIRS
OCEANÇO	レン	MADAGASCAR	CTS	L/BY
SRJ1	1	F/V SANAGA 111	TPT	
SRJ1	-+	YOLA	TALL SHIPS	REPAIRS
	<u> </u>	7	17.1211 07.111 0	
EBH	· · · · · · · · · · · · · · · · · · ·	REIER/TUGEN	STURR	REPAIRS
EL DOCK		BLACK MOON	DEL	REPAIRS
F/DOCK		DEAGK WOOM	TOUL TOUR	TLI AITO
DORMAC		тото	TALLSHIPS	REPAIR
ISLAND VIEW	+	1010	IALLOIM	TILL PAIN
1		- 		
2		<u> </u>		
3			-	
		JO SPRUCE	KING&SONS	BNK
4	V	GOLDEN TAP	BARWIL	PRODS
5 6	*	GOLDEN TAP	DARVVIL	PRODS
		PANAGIA LADY	WORLD	PRODS
7	\rightarrow	NCC RIYAD	THEM	PRODS
8	*			
9	4	TEAM SPRIT	PANA .	BNK
OUTER ANCHORAGE				
MSC ANNA	CONT	CSAV PARANAGUA		
FIONA	1	MSC SELIN		
NORDIC HAWK	SBM	WINSOR RUBY		
ATLANTIC TRADER	CONT	OVERSEAS ANDROMAR		
MODERN LINK	CAR	ARISTIDIS		
OS BREEJE	CONT		1	

: ·-

APPENDIX 4

Chevron Typical Results for MFO 180cst

TYPICALS



CALTEX OIL (S.A.)(PTY)LTD PO BOX 714 CAPE TOWN 8000 FAX. No. 021 - 4037855

TO:

ALL TRADERS

FROM:

Sandy Naidoo

TEL: 403 7464

SUPPLY AND TRADING

Caltex Cape Town

TYPICALS

RE:

MFO 180cST

CAPE TOWN

		MAX.
v	42 ppm	500
Al + Si	70 ppm	80
CCR .	17.2 % mm	20
Water	0.1 % vv	1.0
Sulphur	3.27 % wt	4.0
Dens @ 15 deg.C	0.9904 kg/l	0.991
Pour point, deg.C	<-21	30
TSP	0.01 % mm	0.10
Ash	0.013 % mm	0.15
Visc @ 50 deg.C	125.2 cst	90-180
Flash point,deg.C	92	· 60 Min

Please note that these are the typical results.

Thank you and have a great day.

REGARDS

Sandy Naidoo

UPDATED:

06-Jul

DATE:

10-Jul-06

NO. OF PAGES :

1

APPENDIX 5

Ship's Agents Record of Times for Bunker Ships as Provided by ISS-Voigt Shipping and John T Rennies

Agency Records of Bunker Ship Movements & Delays

·			r				bunkering		<u> </u>	
ARRIVED	POB .	Delay	ALL FAST	COMMENCED	delay	COMPLETED	time	РОВ	delay	SAILED
		_ = 5.2.3		BUNKERING		BUNKERING				
02.01 0001 HR	02.01 1024 HR	10hr 23min	02.01 1148 HR	02.01 1239 HR	42 min	02.01 1555 HR	3hrs 16 min	02.01 1625 HR	30min	02.01 1706 HR
03.01 0748 HR	03.01 1040 HR	2hr 52min	03.01 1124 HR	03.01 1525 HR	4hr 1min	04,01 0150 HR	10hrs 15min	04.01 0247 HR	R 1hr 57min	04.01 0343 HR .
10.01 0006 HR	10.01 0200 HR	1hr 54min	10.01 0346 HR	10.01 0510 HR	1hr 24min	10.01 1115 HR	5hr 5min	10.01 1600 HR	R 4hrs 45min	10.01 1634 HR
01.02 0142 HR	01.02 0142 HR	0min	01.02 0254 HR	01.02 0440 HR	1 hr 46 min	01.02 1115 HR	6 hrs 35 min	01.02 1245 HR	R 1hr 30 min	01.02 1315 HR
17.02 0640 HR	17.02 0730 hr	50 min	17.02 1050 HR	17.02 1255 HR	2HR 5 MIN	18.02 0025 HR	11hrs 30 min	18.02 0230 HR	R 2hrs 5min	18.02 0318 HR
09.03 1800 HR	09.03 1850 HR	50 min-	09.03 2010 HR	09.03 2345 HR	3hr 35 min	10.03 0550 HR	6hrs 5 min	10.03 0842 HF	R 2hrs 52 min	10.03 0939 HR
17.03 0650 ḤR	17.03 1440 HR	7hr 50 min	17.03 1610 HR	17.03 1730 HR	1 hr 20 min	17.03 2330 HR	6hrs	18.03 0059 HF	R 1hr 31min	18.03 '0205 HR
18.03 1430 HR	18.03 1455 HR	25 min	18.03 1535 HR	19.03 0630 HR	14 hr 55 min	19.03 1025 HR	3hrs 55 min	19.03 1130 HF	R 1hrs 5min	19.03 1203 HR
29.03 0800 HR	29.03 2127 HR	13hr 27 min	29.03 2230 HR	30.03 0220 HR	3hr 50 min	30.03 0645 HR	4hrs 25 min	30.03 0950 HF	R 3hrs 5min	30.03 1108 HR
29.03.1330 HR	29.03 2351 HR	10hrs 41 min	30.03 0112 HR	30.03 0310 HR	1hr 58min	30.03 1200 HR	7hrs 50min	30.03 1320 HF	R 1hr 20min	30.03 1400 HR
31.03 0524 HR	31.03 1200 HR	6 hr 36 min	31.03 1324 HR	31.03 1635 HR	3hr 11 min	31.03 2150 HR	5hrs 15 min	31.03 2355 HF	R 2hrs 5min	01.04 0050 HR
31.03 2345 HR	02.04 0100 HR	1day 1hr 15mir	02.04 0215 HR	02.04 0300 HR	45min	02.04 0800 HR	5hrs	02.04 1105 HF	R 3hrs 5min	02.04 1144 HR
		-								
01.04 0810 HR	01.04 1000 HR	1 hr 50 min	01.04 1115 HR	01.04 1420 HR	.3hr 5 min	01.04 1930 HR	5hrs 10 min	01.04 2115 HF	R 1hr 45 min	01.04 2153 HR
09.04 0142 HR	09.04 0210 HR	28min	09.04 0324 HR	09.04 0415 HR	51min	09.04 0500 HR	45min	10.04 0745 H	R 2hrs 45min	10.04 0830 HR
08.04 0900 HR	08.04 0930 HR	30min	08.04 1050 HR	08.04 1215 HR	1hr 25min	09.04 0030 HR	12hrs 15min	09.04 0200 H	R 1hr 30min	09.04 0256 HR
16.04 0824 HR	16.04 1045 HR	2hrs 21min	16.04 1206 HR	16.04 1500 HR	2hrs 54min	16.04 2355 HR	6hrs 55min	17.04 0215 H	R 2hrs 20min	17.04 0332 HR
17.04 1900 HR	18.04 1435 HR	19hrs 35min	18.04 1545 HR	18.04 2125 HR	5hrs 40min	19.04 0340 HR	6hrs 5min	19.04 0645 HI	R 3hrs 5min	19.04 0718 HR
18.04 0710 HR	18.04 1900 HR	11hrs 50min	18.04 2030 HR	19.04 0120 HR	4hrs 50min	19.04 0930 HR	8hrs 10min	19.04 1340 HI	R 4hrs 10min	19.04 1455 HR
27.04 2142 HR	28.04 0908 HR	11hrs 26min	28.04 0954 HR	28.04 1330 HR	3hrs 36min	28.04 2230 HR	9hrs	29.04 0353 HI	R 5hrs 23min	29.04 0443 HR
27.04 2300 HR	28.04 2355 HR	55min	29.04 0115 HR	29.04 0215 HR	1hrs	29.04 0715 HR	5hrs	29.04 1140 H	R 4hrs 25min	29.04 1222 HR
25.04 1900 HR	25.04 2018 HR	1hr 18min	25.04 2130 HR	25.04 2300 HR	1hr 30min	26.04 0525 HR	6hrs 25min	27.04 1150 H	R 5hrs 25min	27.04 1240 HR
25.04 1800 HR	25.04 1900 HR	1 hr 50 min	25.04 2020 HR	25.04 2300 HR	2hr 40 min	26.04 0943 HR	10hrs 43 mi	n 26.04 1315 H	R 3hrs 32min	26.04 1400 HR
26 .04 1400HR	27.04 0005 HR	10 hr min	27.04 0118 HR	27.04 0355 HR	2hr 37 min	27.04 0820 HR	4hrs 25 min	27.04 1205 H	R 3hrs 45min	27.04 1230 HR
27.04 1935 HR	28.04 000 HR	4hrs 25 min	28.04 0150 HR	28.04 0600 HR	4hr 10 min	28.04 1315 HR	7hrs 15 min	28.04 1500 H	R 2hrs 45min	28.04 1919 HR
04.05 1345 HF	04.05 1545 HR	2hr 0min	04.05 1705 HR	04.05 2030 HR	3hr 25 min	05.05 0300 HR	6hrs 55 min	05.05 0700 H	IR 4hrs	05.05 0751 HR
12.05 0500 HF	12.05 0657 HR	1hr 57min	12.05 0742 HR	12.05 1050 HR	3hrs 8 min	12.05 1415 HR	3hrs 25min	12:05 1600 H	IR 1hr 45min	12.05 1650 HR
16.05 1900 HF	R 17.05 0733 HR	12hrs 33min	17.05 0840 HR	17.05 1200 HR	3 hrs 20min	17.05 1705 HR	5hrs 5min	17.05 1830 H	IR 1hr 25min	17.05 1911 HR
17.05 2036 HF	17.05 2055 HR	19min	17.05 2155 HR	17.05 2335 HR	1hrs 40min	18.05 0530 HR	5hrs 55min	18.05 0815 H	IR 2hrs 45min	18.05 0850 HR

19.05 0954 HR	19.05 1254 HR	3hrs	19.05 1400 HR	19.05 1725 HR	3hrs 25min	19.05 2030 HR	3hrs 5min	20.05 0200 HR 5hrs 30min	20.05 0300 HR
31.03 2345 HR	01.04 0100 HR	1hr 15min	01.04 0215 HR	01.04 0300 HR	45min	01.04 0800 HR	5hrs 👍	01.04 1105 HR 3hrs 5min	01.04 1144 HR
							,		
02.06 0930 HR	02.06 1025 HR	55min	02.06 1145 HR	02,06 1530 HR	3hrs 45min	02.06 2110 HR	4hrs 40min	03.06 0005 HR 2hrs 55min	03.06 0050 HR
10.06 1412 HR	10.06 1515 HR	1hr 2min	10.06 1640 HR	10.06 2120 HR	4hrs 40min	11.06 0410 HR	6hrs 50min	11.06 0834 HR 4hrs 24min	11.06 0930 HR
02.06 1630 HR	02.06 ⁻ 1900 HR	2hrs 30min	02.06 2045 HR	02.06 2300 HR	2hrs 15min	03.06 0525 HR	6hrs 25min	03.06 0648 HR 1hr 23min	03.06 0715 HR
07.06 0648 HR	07.06 1218 HR	5hrs 30min	07.06 1330 HR	07.06 1430 HR	1hr	07.06 1800 HR	3hrs 30min	07.06 1945 HR 1hr 45min	07.06 2025 HR
13.06 1350 HR	13.06 1410 HR	20min	13.06 1512 HR	13.06 1640 HR	1hr 28min	13.06 2130 HR	4hrs 50min	14.06 0225 HR 4hrs 55min	14.06 0300 HR
16.06 1100 HR	16.06 2100 HR	10hrs	16.06 2236 HR	16.06·2345 HR	1hr 9min	17.06 0140 HR	1hr 55min	17.06 0640 HR 5hrs	17.06 0733 HR
17.06 0312 HR	17.06 0318 HR	6min	17.06 0410 HR	17.06 0530 HR	1hr 20min	17.06 0955 HR	4hrs 25min	17.06 1200 HR 1hr 5min	17.06 1232 HR
22.06 0700 HR	22.06 1045 HR	3hrs 45min	22.06 1200 HR	22.06 1535 HR	3hrs 35min	22.06 2050 HR	5hrs 15min	22.06 2210 HR 1hr 20min	22.06 2316 HR
19.06 1800 HR	19.06 1948 HR	1hr 48min	19.06 2112 HR	19.06 2255 HR	1hr 43min	20.06 0005 HR	2hrs 10min	20.06 0055 HR 50min	20.06 0133 HR
22.06 0600 HR	22.06 0633 HR	33min	22,06 0745 HR	22.06 0940 HR	1hr 55min	22.06 1340 HR	4hrs	22,06 2135 HR 7hrs 55min	22.06 2200 HR
25.06 0810 HR	25.06 1000 HR	1 hr 50min	25.06 1042 HR	25.06 1230 HR	1hr 48min	25.06 1640 HR	4hrs 10min	25.06 1907 HR 2hrs 27min	25.06 1942 HR
25.06 0500 HR	25.06 0633 HR	1 hr 33min	25.06 0805 HR	25.06 0930 HR	1hr 25min	25.06 1425 HR	4hrs-55min	25.06 1835 HR 4hrs 10min	25.06 1912 HR
27.06 0400 HR	27.06 0715 HR	· 3hrs 15min	27.06 0850 HR	27.06 1045 HR	1hr 55min	27.06 1650 HR	6hrs 5min	27.06 2035 HR 3hrs 45min	27.06 2108 HR
28.06 1600 HR	28.06 2000 HR	4hrs	28.06 2140 HR	29.06 025 HR	2hrs 45min	29.06 0845 HR	8hrs 20min	29.06 1200 HR 3hrs 15min	29.06 1248 HR
30.06 2230 HR	01.07 0130 HR	3hrs	01.07 0248 HR	01.07 0525 HR	2hrs 37	01.07 1135 HR	6hrs 10min	01.07 1505 HR 3hrs 30min	01.07 1550 HR
	·								
02.07 1112 HR	02.07 1137 HR	25 min	02.07 1312 HR	02.07 1500 HR	1hr 48min	02.07 1830 HR	3hrs 30min	02.07 1905 HR 35min	02.07 2010 HR
02.07 0700 HR	02.07 1036 HR	3hr 36 min	02.07 1154 HR	02.07 1530 HR	3hr 36 min	02.07 2000 HR	4hrs 30 min	03.07 0140 HR 5hrs 40min	03.07 0220 HR
04.07 1630 HR	04.07 1930 HR	3hrs	04.07 2054 HR	05.07 0145 HR	4hrs 51min	05.07 0800 HR	6hrs 15min	05.07 0910 HR 1hr 10min	05.07 0930 HR
05.07 0130 HR	05.07 0235 HR	1hr 5min	05.07 0400 HR	05.07 0530 HR	1hr 30min	05.07 1355 HR	6hrs 25min	05.07 1900 HR 5hrs 5min	05.07 1929 HR
06.07 1600 HR	06.07 1912 HR	3hrs 12min	06.07 2100 HR	07.07 0140 HR	4hrs 40min	07.07 0735 HR	5hrs 55min	07.07 0945 HR 2hrs 10min	07.07 1014 HR
09.07 1 _. 040 HR	09.07 1045 HR	5min	09.07 1130 HR	09.07 1530 HR	4hr	09.07 2223 HR	6hrs 53 min	10.07 0900 HR 10hrs 37mi	n 10.07 0940 HR
12.07 1230 HR	12.07 1315 HR	45min	12.07 1400 HR	12.07 2240 HR	8hrs 40min	13.07 0345 HR	6hrs 5min	14.07 0045 HR N/A	14.07 0125 HR
14.07 0900 HR	14.07 1434 HR	5hrs 34 min	14.07 1530 HR	14.07 1720 HR	1hr 50min	14.07 2200 HR	6hrs 20min	14.07 2350 HR 1hr 50min	15.07 0034 HR
19.07 0042 HR	19.07 0235 HR	1hrs 43 min	19.07 0345 HR	19.07 0550 HR	2hrs 5min	19.07 1345 HR	7hrs 55min	19.07 1530 HR 1hr 45min	19.07 1600 HR
20.07 0920 HR	20.07 0933 HR	13 min	20.07 1105 HR	20.07 1240 HR	1hr 35 min	20.07 1440 HR	2hrs	20.07 1800 HR 3hrs 20min	20.07 1958 HR
21.07 1533 HR	21.07 1520 HR	-13min	21.07 1620 HR	21:07 1945 HR	3hrs 25min	22.07 0150 HR	6hrs 5min	22.07 0225 HR 35min	22.07 0313 HR
23.07 1330HR	23:07 1833 HR	5hr 3 min	23.07 2024 HR	23.07 2250 HR	2hr 26 min	24.07 0415 HR	5hrs 25 mir	24.07 0600 HR 1hrs 45min	24.07 0844 HR
26.07 1420 HF	R 26.07 1454 HR	34min	26.07 1606 HR	26.07 1700 HR	52min	26.07 2130 HR	4hrs 30min	27.07 0058 HR 3hrs 28min	27.07 0126 HR
01.08 0630 HF	R 01.08 1330 HR	7hrs	01.08 1500 HR	01.08 1645 HF	l 1hr 45min	01.08 2140 HR	4hrs 55min	01.08 0140 HR 4hrs	02.08 0229 HR
10.08 0145 HF	R 10.08 0630 HR	5hrs 15min	10.08 0742 HR	10.08 0920 HF	R 1hr 38min	10.08 1215 HR	2hrs 55min	13.08 0010 HR n/a	13.08 0104 HR
14.08 0615 HF	R 14.08 0910 HR	2hrs 55min	14.08 1024 HR	14.08 1215 HF	R 1hr 51min	14.08 1455 HR	· 2hrs 40min	14.08 2000 HR 5hrs 5min	14.08,2115 HR

21.08 0930 HR 21.08.1210 HR	2hrs 40	21.08 1249 HR	22.08 2040 HR	7hrs 51min	23.08 0345 HR	7hrs 5min	23.08 0805 HR 4hrs 20min	23.08 0842 HR
22.08 2300 HR 22.08 2354 HR	54min	23.08 0125 HR	23.08 2350 HR	22hrs 25min	24.08 0330 HR	3hrs 40min	24.08 0635 HR 3hrs 5min .	24.08 0714 HR
26.08 0224 HR 26.08 0245 HR	21min	26.08 0330 HR	26.08 0630 HR	3hrs	26.08 1055 HR	4hrs 25min	26.08 1245 HR 1hr 50min	26.08 1322 HR
04.09 0845 HR 04.09 2012 HR	11hrs 27min	04.09 2145 HR	05.09 0100 HR	3hrs 15min	05.09 0430 HR	3hrs 30min	05:09 0925 HR 4hrs 55min	05.09 1023 HR
01.10 0045 HR 01.10 0223HR	1HR 38 MIN	01.10 0400 HR	01.10 0530 HR	1HR 30 MIN	01.10 1330 HR	8HRS	01.10 1620 HR 2HR 50 MIN	01.10 1657 HR
14.10 2100 HR 14:10 2140 HR	40MIN	15:10 0105 HR	15.10 0430 HR	3HRS 25MII	N 15.10 1030 HR	6HRS	15.10 1240 HR 2HRS 10MI	N 15.10 1330HR

APPENDIX 6

Port Slot Berthing Records

'	MEASUREMENT OF SERVICE DEL	IVERY 24 AL	JGUST 2006						
NO	VESSEL	TYPE			AGREED				REMARKS
		MOVE		TIME	TIME	TIME	REQID-DIFF	AGREED-DIFF	
1	CONRAD	OUT	202	00:00	00:00	00:00		00:00	
2	CSAV ITIAM	IN	205	WBA	00:00			00:00	
3	POLARLIGHT	OUT						00:00	
4	BANGLAR MAYA	IN			02:00	Commence of the Commence of th	Control of the Contro	00:00	
5	MOL OUEME	IN			02:00	02:00	The second secon	00:00	
6	TAMA STAR	IN			04:00	04:00		00:00	
7	JOLLY BIANCO	OUT			04:00	04:00		00:00	
8	GOKCAN	OUT			05:00	05:00		00:00	
9	HEROIC ACE	OUT		23:00	06:00	06:00	#######################################	00:00	
10	AFRICAN PEARL	SHIFT	MW15-M	04:00	06:00	06:00	02:00	00:00	
11	FLORA DELMAS	OUT	IV9	06:00	06:00	06:00	00:00	00:00	
12	BISCAGLIA	OUT	IV4	06:00	07:10	07:10	01:10	00:00	
13	MALACCA HIGHWAY	IN	R	07:00	07:30	07:30	00:30	00:00	_
14	OCEAN HOPE	IN	106			08:00	00:00	08:00	
15	BOW PIONEER	SHIFT	MW4-SRJ2	06:00	08:00	08:15	02:00	00:15	-
16	F/V TWO BOYS	IN	EBH	06:00	08:30	08:30	02:30	00:00	
17	ROJAREK NAREE	OUT	101	09:00	09:30	09:30	00:30	00:00	· · ·
18	PURPLE BEACH	IN	E	07:00	09:30	09:30	02:30	00:00	
19	SCARLET	IN	IV4	10:00	10:00	10:00	00:00	00:00	
20	S HARVEST	OUT	O/P	10:00	11:30	11:30	01:30	00:00	
21	NED ADELAIDE	OUT	203	11:00	11:30	11:30	00:30	00:00	•
22	LIMPOPO	IN	105	09:00	11:30	11:30	02:30	00:00	
23	TUG UZAVOLU	SHIFT	SHP24-F/D		13:00	12:30	00:00	#######################################	
24	WAPPEN VON MUENCHEN	IN	103	12:00	12:30	12:30	00:30	00:00	
23	EVER GENERAL	IN	203	12:30	13:00	13:00	00:30	00:00	
23	BANGLAR MAYA	OUT	IV2	12:00	13:00	13:00	01:00	00:00	
23	REGULUS	IN	O/P	14:30	14:30	14:30	00:00	00:00	,
23	DON CARLOS	IN	G	12:00	15:00	15:00	03:00	00:00	
23	NYK FLORESTA	DEP	204	16:00	1.8:00	18:00	02:00	00:00	
23	SEAMASTER	DEP	BCA4	18:00	18:00	18:00	00:00	00:00	
23	STOLT TOPAZ	DEP	MW03/04	18:00	19:00	19:00	01:00	00:00	
23	WAPPEN VON BREMEN	DEP	IV7	19:00	20:00	20:00	01:00	00:00	
23		INC	IV7	19:00	19:00 ⁻	19:00	00:00	00:00	
23		INC	204	18:00	20:00	20:00	02:00	00:00	
23		DEP	IV8	22:00	22:00	21:30	00:00	#######################################	
23	SOUTHERN UNITY	INC	IV8	22:10	22:10	21:30	00:00	#######################################	

0	VESSEL	TYPE	BERTH	AUGUST 2	M. P. Salar S. Salar	SERVE	AGREED	SERVED	REMARKS -
	TOTAL THE CONTRACT OF THE SE	MOVE		TIME	TIME		REQID-DIFF	The state of the second state of the second of	
19 7 Table	CAPITAN TASSOS	INC	MW08	18:00	00:30	00:30	############	00:00	
	DON CARLOS	DEP	G	03:00	03:00	02:30	00:00	#######################################	
	MAYA PRINCESS	INC	MW07	01:00	03:00	03:00		00:00	
	GARDENIA ACE	INC	G	04:00	03:10	03:10	#############	00:00	
	MSC MARIA LAURA	OUT	108	06:00	06:30	06:30		00:00	
	AL QAWIYU	SHIFT	BCA4-102	06:00	06:30	06:30	00:30	00:00	
	SILVERFJORD .	INC	F	06:00	06:30	06:30	00:30	00:00	
	CSAV ITIAM	OUT	205	06:00	07:30	08:00	01:30	00:30	-
	MSC JADE	INC	108	07:30	07:30	07:40	00:00 ,	00:10	
0	CAP CAVO	OUT	0	08:00	08:00	08:00	00:00	00:00	
1	SAF NOKWANDA	INC	205	09:00	09:00	09:00	00:00	00:00	
2	SKIER STAR	INC	0	09:00	09:00	09:00	00:00	00:00	
3	TUGEN	SHIFT	ELDOCK-	The state of the s	09:00	09:00	00:00	00:00	
4	CSAV RIO MAIPO	SHIFT	104-C	10:30	10:30	10:30	00:00	00:00	
5	CMA CGM SPRINGBOK	INC	104	10:30	10:30	10:30	00:00	00:00	
6	F/V HAE YANG6	INC	100	12:00	12:00	12:00	00:00	00:00	
7	CAP BONAVISTA	OUT	204	12:00	12:00	12:00	00:00	00:00	
.8	SANTA ADRIANA	INC	204	12:30	12:30	12:30	00:00	00:00	
_	MSC ANNA					_			
9		OUT	109	13:00	13:00	13:00	00:00	00:00	
20	OCEAN TRADER	SHIFT	GDOCK-S		13:30	13:00	00:00	#######################################	
21	MALLACA HIGHWAY	OUT	Q/R	14:00	14:00	14:00	00:00	00:00	
22	DURBAN QUEEN	INC	MW04	15:00	15:00	15:00	00:00	00:00	· · ·
23	AL QAWIYU TUGEN	OUT	102	16:00	16:00	16:00	00:00	00:00	NATE AT LED
23 24	WAPPEN VON MUNCHEN	OUT	EBH 103	18:00 21:00	18:00 21:00	18:00	00:00	00:00	WEATHER
25	OCEAN HOPE	OUT	106	21:00	21:00	21:00	00:00	00:00	
26	MSC ANEALA	SHIFT	MW06-	21:00	22:30	22:30	01:30	00:00	SNR
27	TALIA	INC	R	; 23:00	22:30	22:30	#######################################		CIVIC
28	Tr Deal?			. 20.00	-	-		. 00.00	
29						-	-	:	
30									-
31									
32							1.		
33									
34		i i			/		1		
35									

	MEASUREMENT OF SERV	ICE DELIVE	RY 26 AUGU	ST 2006			"		
NO.	VESSEL	TYPE			AGREED:				REMARKS
	STATE OF BUILDING AND DESCRIPTION OF THE PARTY OF THE PAR	MOVE		TIME	TIME	TIME	REQID-DIEF	AGREED-DIF	Francisco Contractor (1961)
1	ADDU MOON	IN	IV1	00:00	00:00	00:00	00:00	00:00	
2	EVER GENERAL	OUT	203	04:00	08:00		04:00	#######################################	_
	MSC ZURICH	OUT	200		04:00		00:00	00:00	
	FAS GULF	OUT			03:00		01:00		ARRIVED 03
5	CSAV RIO MAIPO	SHIFT	C-200	06:00	06:00	06:00	00:00	00:00	
6	MSC ANGELA	SHIFT			06:00		00:00	00:00	
7	OCEAN TRADER	SHIFT	GDOCK-SR.		07:30-	07:30	01:30		Ρ
7	TUGEN	OUT	EBH	06:00	07:30	07:30	01:30	00:00	P
8	VIVIEN	IN-	MW10	06:00	09:00	09:00	03:00	00:00	Р
9	F/V DONG WONG 619	SHIFT	MW12-ELD		09:00	09:00	01:00	00:00	P
10	F/V TUE BOYS	SHIFT	EBH-ELDO	10:00	10:00	10:15	00:00	00:15	WBA
11	EVER GENERAL	OUT	203	08:00	10:30	10:30	02:30	00:00	02;04;06;08
12	MOL COLOMBUS	IN	203	11:30	11:30	11:30	00:00	00:00	WBA
13	ADDU MOON	OUT	IV1	11:00	11:30	11:30	00:30	00:00	
14	FAS GULF	OUT	101	12:00	12:30	12:30	00:30	00:00	_
15	TALIA	OUT	R	13:00	13:30	13:30	00:30	00:00	8,11,13
16	CMA CGM IMPALA	IN	101	13:30	14:30	14:30	01:00	00:00	1
17	DELMAS KOMATI	IN	106	14:00	14:30	14:30	00:30	00:00	·
18	MOL QUEME	OUT	202	14:00	16:00	16:00	02:00	00:00	7,TBA,10,14 P)
19	MOL QUEME	OUT	104A	16:00	16:00	16:00	00:00	00:00	7,167,10,14 1)
20	MSC ILARIA	SHIFT	N-202	18:00	18:30	18:30	00:30	00:00	-
21	TAMA STAR	OUT	P	18:00	18:30	18:30	00:30	00:00	
22	LPG GAS ENTERNITY	OUT	IV7	18:00	18:30	18:30	00:30	00:00	
23		IN	IP -	19:30	19:30	19:15	00:00	###########	
24	The state of the s	OUT	MW13	20:00	20:00		00:00	-	
25	GREY FOX	IN				20:00	00:00	00:00	
26	RELAINCE II	IN	IV7	20:00	20:00	22:00	00:00	00:00	PILOTS COULD NOT BOARD NO
27	FENG QIAN	IN	G	22:30	22:30	22:30	00:00	00:00	HELICOPTER
28	LIVO GIAN	1111	10	22.50	22.30	22.50		00.00	THEELOOF TER
29		1.		:			1		PILOT 1 STUCK IN RBAY BAD VIS
30							1		
31									·
32									
33									
31									
32					1				_
33									
		-		1		-			
		-		1	+				
						i .			

93	VESSEL	TYPE	BERTH	REQ'D	AGREED	SEDVE	ACREED	SERVED	REMARKS
	MEASUREMENT OF SERVICE DELIV			TIME	TIME		REQ'D-DIFF		
	RELIANCE II	IN	IV7	06:00	06:00			00:00	
	NIKOS A	IN	IV2	06:00	06:00			00:00	
	TUG SOAVE + BARGE	OUT	MW12	06:00	08:30			00:00	SWELL
	FENG QUIAN	IN	G	06:00	09:00			00:00	
	SHEARWATER	SHIFT	MW14	07:00	09:00			00:00	
_	F/V MAR LARGO	OUT	100	08:00	09:30			00:00	
_	F/V HA YIAN 6	OUT	100	08:00	10:00		02:00	00:00	
	NICHOLAS:	IN	IV1	10:00	10:30	10:30	00:30	00:00	
	ZANG SAN	IN	MW06	06:00	11:00	11:00	05:00	00:00	
	MOL COLOMBUS	OUT	203	10:00	12:00	13:00	02:00	01:00	10;11;12;11 AGENT
	THAI BRIGHT	SHIFT	MW05	WBA.	10:30	10:30	#VALUE!	00:00	
	SOLON	IN	MW05	WBA	12:30	12:30	#VALUE!	00:00	
	CMA CGM IMPALA	OUT	101	WBA	12:00	12:00	#VALUE!	00:00	
	ENRICHER	IN	MW13	05:00	14:00	14:00	09:00	00:00	SPACE
	OCEAN TRADER	OUT	SRJ1	12:00	15:00	15:00	03:00	00:00	
	UNI PERFECT	IN	203	WBA	15:00	15:00	#VALUE!	00:00	
	JUTHA SIAM	IN	MW09	15:00	15:00	15:00	00:00	00:00	
	FENG QUIAN	OUT	G	16:00	16:00	16:00	00:00	00:00	
	MSC ANGELA	OUT	109	18:00	18:00	18:00	00:00 - ,	00:00	
	NICHOLAS	OUT	IV1	18:00	18;00	18:00	00:00	00:00	
		IN	MW11	21:00	21:00	21:00	00:00	00:00	
						1	1		
	· ·								
_				1	•	 		-	-
;						+	-		
;				 	-	+	1		
-						+	 		-
					l				<u> </u>
١									-
			_	+			+		- -
				-					
			-		_		 		
				+					
_			- -	 .				+	<u> </u>
_	- .			_	_		-	-	-
_			- 		_				
									-
_			_				1-		
				· · · · · ·			-	-	
			_						
				4	-				
_	·			`					
				1					
	· .				1.		·		

	•		•						
	MEASUREMENT OF SERVICE I	DELIVERY 2	AUGUST 20		_		. ,		`
NO!	VESSEL	TYPE	All the second s		AGREED				REMARKS
		MOVE		TIME	TIME	TIME	REQID-DIFF	AGREED-DIF	
1	MSC TOULOSSE	IN	202					00:00	WBA
	MSC ILARIA		202					00:00	
3	SOLON			- 1	07:00	0.000		00:00	
4	TUG+BARGE	OUT	MW12	07:00	07:00			00:00	
5	MAERSK NORFOLK	IN .	IV	08:00	08:00		00:00	#######################################	
6	F/V BRAVO	1N	MW01	07:00	09:00		02:00	#######################################	
7	AFRICAN PEARL	OUT	M	08:00	09:00		7 11 2 2	00:00	_
8	CSAV RIO MAIPO	OUT	200	08:00	09:00		01:00	00:00	
9	WINDSOR CASTLE	IN	MW05	09:00	10:00	09:15	01:00	#######################################	
10	CSAV:RIO LOA	IN	200	09:00	10:00	09:40	01:00	#######################################	
11	SAF NOKWANDA	OUT	205	10:00	11:30	11:15	01:30	11111111111111111111	
12	LIMPOPO	SHIFT	IV5-103	12:00	12:00	11:30	00:00	***************************************	_
13	WINDSOR LADY	IN	101	11:00	11:30	11:30	00:30	00:00	_
14	SCARLET	OUT	IV4	13:00	13:00	12:50	00:00	<i>#####################################</i>	
14	VEGA FYNEN	IN	205	12:00	13:00	13:00	01:00	00:00	
15	MSC GABRIELLA	IN	N	13:00	13:00	12:30	00:00	 	<u>. </u>
16	REGULAS	OUT	O/P	14:00	14:00	14:00	00:00	00:00	
17	CLAN INTREPID	IN	105	14:00	15:00	14:30	01:00	#######################################	<u></u>
18	COMMODORE	IN	G	15:00	15:00	15:00	00:00	00:00	
19	MSC JADE	IN	108	16:00	16:00	16:00	00:00	00:00	
20	VIVIEN	OUT	MW10	18:00	18:30	18:30	00:30	00:00	
21	GLOBAL SPIRIT	IN	R	18:00	18:30	18:30	00:30	00:00	
22	SANTA ADRIANA	OUT	204	20:00	20:00	20:00	00:00	00:00	
23	OCEAN KLIPPER	OUT	P	22:00	22:00	22:00	00:00	00:00	
24	DELMAS KOMATI	OUT	106	22:00	22:00	22:00	00:00	00:00	
25	DELIVITO NOTATION	1001			1			1-3:3-	
20			-	-	1.	+	-		
26		-			+		1		-
27				_			· ` ` ·		
28	<u> </u>	- 			-		-		
40	<u> </u>				L				

....

29								
-			-				 	
30								
31								
32				,1				
33								
34		70.00						
35								
36		•		,	ŧ			
37								
	· _							

MEASUREMENT OF SERVICE DELIVERY 29 AUGUST 2006

		TELLING CONTROL OF THE PARTY OF			AGREED			SERVED	
		MOVE		TIME	TIME	TIME	REQ'D-DIFF	AGREED-DIF	
1	ROTORUA	OUT		00:00	00:00	00:00	00:00	00:00	PILOT
2	MAERSK NORFOLK	OUT	1V9	01:00	01:00	01:00	00:00	00:00	
3	COMMODORE	SHIFT	G-100	01:00	01:00	01:00	00:00	00:00	
4	STOLT ZULU	1N	IV4	02:00	02:00	02:00	00:00	00:00	
5	BERTA	IN	M	02:00	02:00	02:00	00:00	00:00	•
6	ICE FERN	IN	O/P					00:00	
7	TAHIR KIRAN	IN	BCA4	03:30	03:30		00:00	00:00	
8	MSC LILSAN	IN	108	06:00	06:00	06:00		00:00	
9	ALIANCA BAHIA	IN	204	06:00	06:00	06:00	00:00	00:00	
10	DURBAN QUEEN	OUT.	MW4	08:00	08:00	08:00	00:00	00:00	
11	SKIER STAR	OUT	0	08:00	09:00	09:00	01:00	00:00	
12	VEGA FYNEN	OUT	205	08:00	08:30	08:30	00:30	00:00	
13	DD SUCCESS	IN	D	06:00	09:00	09:00	03:00	00:00	
14	MULUNGISI	IN	0	WBA:	09:30	09:30	#VALUE!	00:00	
15	SA WINTERBERG	IN	205	12:00	12:00	12:00	00:00	00:00	
16	TERRA LUMINA	IN	IV 9	12:00	12:00	12:00	00:00	00:00	
17	NIKOS A	OUT	IV2	13:00	13:30	13:30	00:30	00:00	
18	JO BETULA	OUT	IV5	13:00	13:30	13:30	00:30	00:00	
19	CSCL YANTAIN	IN	106	14:30	14:30	14:30	00:00	00:00	
20	SEA TRADER	IN	IV2	15:00	15:00	15:00	00:00	00:00	WIND PILOT DECLINED
21	GANT VISION	IN	102	18:30	18:30	18:30	00:00	00:00	WIND
22	JIMALTA 2	IN	IV 1	18:30	18:30	18:30	00:00	00:00	WIND
23	SEA TRADER	IN	IV2	MIND	21:00	21:00	#VALUE!	00:00	WIND
24	ICE FERN	OUT	O/P	21:00	21:00	21:00	00:00	00:00	WIND
25	CAPTAIN TASSOS	OUT	MW8	22:00	22:00	22:00	00:00	00:00	WIND
26	WINDSOR CASTLE	OUT	MW5	22:00	22:00	22:00	00:00	00:00	WIND
27	BERTHA	OUT	M	22:00	22:30	22:30	00:30	00:00	
28	TERRA LUMINA	OUT	IV 9	23:00	23:30	23:30	00:30	00:00	
29	GLOBAL SPIRIT	OUT	R	22:00	23:30	23:30	01:30	00:00	WIND
30		·							
31									·

)

	MEASUREMENT OF SERVICE DELIVE	RY 31 AU	GUST 2006	14					
NO.								SERVED REMARKS	13 - 1 PA-18 - 1 1 1 1 1 1 1 1 1 1 1 1 1 1 1 1 1
	CATERIAL CONTRACTOR OF THE SERVICE	MOVE	22 O 10 7 35	TIME	TIME	TIME	REQ'D-DIF	AGREED-DIFF	
1	PURPLE BEACH	OUT		00:01		00:01		00:00	4,4,111
2	BRITISH SECURITY	OUT						00:00	
3	THAI BRIGHT	SHIFT	MW14 - 106		And the second			00:00	
4	MULUNGISI	SHIFT		03:00				00:00	
	MAYA PRINCESS	SHIFT		06:00	06:00	06:00		00:00	
6	ICE FLAKE	SHIFT		06:00	06:00	06:00		00:00	
7	THOR ENDEAVOUR	IN	IV3	07:00	08:00	08:00	01:00 {	00:00	
	PRESTIGE ACE	IN	G	06:00	08:30	08:30	02:30	00:00	
9	OCEAN NEPTUNE	IN	IV8	10:00	10:00	10:00	00:00	00:00	
10	GREY FOX	SHIFT	C - MW10	10:00	10:00	10:00	00:00	00:00	
11	TAI BRIGHT	OUT	106	10:00	12:00	12:00	02:00	00:00	
12	MSC GABRIELLA	SHIFT	N - 109	11:00	12:00	12:00	01:00	00:00	
13	AMAGI	IN	MW3	12:00	12:00	12:00	00:00	00:00	
14	STOLT ZULU	OUT	IV4	13:00	13:00	13:00	00:00	00:00	
15	JAMJUREE NAREE	IN	MW15	06:00	14:00	14:00	08:00	00:00	
16	BOW RIO	IN	IV4	WBA	14:00	14:00	#VALUE!	00:00	
17	F/V BEATA TERESA	IN	MW1	15:00	15:00	15:00	00:00	00:00	
18	MERION DREAM	IN	IV2	15:30	15:30	15:30	00:00	00:00	
19	JUTHA SIAM	OUT	MW9	14:00	15:30	15:30	01:30	00:00	
20	WINDSOR LADY	OUT	101	14:00	18:00	18:00	04:00	00:00	
21	ALANCIA BAHIA	OUT	204	18:00	18:00	18:00	00:00	00:00	
22	KOTA AKBAR	IN	IV9	19:00	19:20	19:20	00:20	00:00	
23	ALGONQUIN	IN	IV1	19:00	19:20	19:20	00:20	00:00	
24	MSC TOOLOUSE	OUT	202	18:00	19:45	19:45	01:45	00:00	
23	ROBETA C	IN	MW2	21:00	21:00	21:00	00:00	00:00	
23	ATLANTIC EXPRESS	OUT	В	21:00	22:00	22:00	01:00	00:00	
23	CSAV RIO LOA	OUT	200	20:00	22:30	22:30	02:30	00:00	
23	SOUTHER UNITY	OUT	IV 5	23:00	23:00	23:30	00:00	00:30	
23	LIMPOPO	SHIFT	103 - 202	21:00	23:30	23:30	02:30	00:00	
23									
23									
23									
23							1		
23			1						
23								·	
23 23									
23							- 1		
23						<u> </u>			
23	·								

. ,

	MEASUREMENT OF SE	RVICE DELI	VERY 01 SEP	TEMBER 2	006				
NO			Contraction of the Contraction o					SERVED	
		MOVE		TIME	TIME	TIME	REQ'D-DIF	AGREED-DIF	
1	DUBURG	IN	200	23:30	00:40	00:40	#######################################	00:00	
2	AN SHAN JIANG	SHIFT	104B - B	23:10	00:40	00:40	#######################################	00:00	-
3	CSAV NINGBO	IN	106	19:00	02:00	02:00	#######################################		
	OCEAN TRADER	IN			02:30	02:30	############		
5	SA WINTERBERG	OUT			04:00	04:00		00:00	
	PRESTIGE ACE	OUT			06:00	06:00		00:00	
7	SEZELA	IN			06:00	06:00		00:00	
8	CEC VISION	IN	MW13		06:00	06:00		00:00	
9	HOKUETSU DELIGHT	IN			07:30	07:30		00:00	
10	ASIAN LEADER	IN	R	23:00	07:30	07:30	#######################################	00:00	REQ TIME 31/08 23:00
11	SOFALA	IN	204A	06:00	07:30	08:00	01:30	00:30	SHIPPING MOVEMENT
12	FRIO HELLENIC	OUT	Р	06:00	06:00	09:00	00:00	03:00	ETD CHANGED
13	SHINANO REEFER	IN	O/P	08:00	08:00	08:00	00:00	00:00	
14	AMAGI	DEP	MW3		09:00	09:00	02:00	00:00	
15	KOTA AKBAR	OUT	IV 9	08:00	09:00	09:00	01:00	00:00	
16	F/V BRAVO	OUT	MW1	08:00	10:00	10:00	02:00	00:00	
17	AL GONQUIN	OUT	IV 1	12:00	12:00	11:30	00:00	***************************************	
18	F/V WAKASHIO MARU	IN	MW4	06:30	11:30	11:30	05:00	00:00	
19	F/V PAI YUAN 306	IN	MW4	10:00	12:30	12:15	02:30	#######################################	
20	RAINBOW	IN	IV5	12:00	13:00	13:00	01:00	00:00	-
21	ICE FLAKE	SHIFT	0 - N	14:00	14:00	14:00	00:00	00:00	-
22	TAHIR KIRAN	SHIFT	BCA4 - JV1	15:00	15:00	15:00	00:00	00:00	
23	GREEN MOUNTAIN	IN	0	15:00	15:30	15:30	00:30	00:00	
23	GREY FOX	OUT	MW10	16:00	16:00	16:00	00:00	00:00	
24	CHANGUNOWA BAY	IN	P	18:00	18:30	18:30	00:30	00:00	
25	SEZELA	TOUT :	205	20:00	20:00	20:00	00:00	00:00	
26	ASIAN LEADER	OUT	R	20:00	20:00	20:20	00:00	00:20	
27	AN SHAN JIANG	OUT	В	21:00	21:00	21:00	00:00	00:00	
28									
29							1		
30							,		
31									
32									
33				-	-			,	
34			 .	<u> · </u>	1	<u>.</u>		 	
35	ļ	-			_	<u> </u>		 	
			_	-	 			-	
-			-		-		_	 	
				+	+		- 		
								<u> </u>	

· ·

NO	MEASUREMENT OF SE			REQ'D	AGREED	CEDVE	ACREED	SERVED F	REMARKS
IVO.	Arbord	MOVE		TIME	TIME			AGREED-DIFF	
1	OCEAN TRADER	TOUT	204	00:01	Contract of the latest	THE RESERVE TO A STATE OF THE PARTY OF THE P	00:00	00:00 F	
	HUAL DURBAN	IN	R	01:00	01:00		00:00	00:00	
	OCEAN NEPTUNE	OUT	IV8	02:00	02:00	02:00	00:00	00:00	<u> </u>
4.	OCEAN STELLAR	IN	IV8	03:30	03:30	03:30	00:00	00:00	<u> </u>
	TAHIR KAHN	OUT	IV1	05:00	06:00	06:00	01:00	00:00	
	LIMPOPO	OUT	202	05:00	06:00	06:00	01:00	00:00	
	MOL SASSANDRA	OUT	105	06:00	06:00	06:00	00:00	00:00	
7 –	CMA CGM JAGUAR	IN	105	WBA	07:30	07:30	#VALUE!	00:00	
8.	SAFMARINE ILLOVO	IN	202	WBA	07:30	07:30	#VALUE!	00:00	
9	ZANG SAN	OUT	MW6	06:00	07:30	07:30	01:30	00:00	
10	NOBLE SW	IN	101	06:00	09:00	09:00	03:00	00:00	
11	CLIPPER LANCELOT	. IN	IV1	WBA	09:00	09:00	#VALUE!	00:00	
	TUG SALVALIANT	IN	EBH	06:00	09:30	09:30	03:30	00:00	
	F/V TWO BOYS	OUT		10:00	10:00	10:00	00:00	00:00	
	ICÉ FLAKE	SHIFT	N-DORMA		10:00	10:00	04:00	00:00	-
	ELIZE	SHIFT	L/DO - 1&J		10:00	10:00		00:00	·
	BOW RIO						01:00		·
		OUT	IV4	11:00	11:00	11:00	00:00	00:00	
17	BOW FLORA	IN	IV4	WBA	11:30	11:30	#VALUE!	00:00	·
18	F/V DONG WON 619	SHIFT	L/D-O/CO	10:00	11:30	11:30	01:30	00:00	
_	HOPE	IN	103	12:00	12:00	12:00	00:00	00:00	
20	LADY MATHILDE	OUT	IV7	13:00	13:00	13:00	00:00	00:00	
21	HATASIA	IN	IV7	WBA	16:00	16:00	#VALUE!	00:00	
22	F/V WAKAHIO MARU 118	OUT	MW9	13:00	13:00	13:00	00:00	00:00	
23	SAPPHIRE ACE	IN	G	14:00	14:30	14:30	00:30	00:00	
24	F/V DAI YUAN IU	OUT	MW3	14:00	14:30	14:30	00:30	00:00	
25	GREEN MOUNTAIN	OUT	0	16:00	16:00	16:00	00:00	00:00	
26		OUT	D	. 18:00	18:00	18:00	00:00	00:00	
27	CLIPPER LANCELOT	OUT	IV1	18:00	18:00	18:00	00:00	00:00	
28		IN	IV7	18:00	18:00	18:00	00:00	00:00	
29	L	OUT	Р	19:00	19:00	19:00	00:00	00:00	
30		JN	D	19:00	19:30	19:30	00:30	00:00	
31 32		OUT	204	21:00	21:00	20:30	00:00	######################################	
33		IN IN	204 IV9	21:00 18:00	21:00 20:00	21:00	00:00 02:00	00:00	SHIPPING MOVEMENT
31		SHIFT	104 - P	21:00	21:00	21:00	00:00		OTHER ING WIOVEWIEN
32		OUT	203	00:01	00:01	23:00	00:00	22:59	+
33		OUT	103	23:30	23:30	23:30	00:00	00:00	1
133			1.00	20.00	~3.00	25.0.0	00.00	- 00.00	1
				2	+	+			

	MEASUREMENT OF SERVICE DE	LIVERY 03	SEPTEMBER	2006					
VO.	WESSEL	ТҮРЕ	BERTH	REQ'D	AGREED	SERVE	AGREED	SERVED REMARKS	機器
	MEASUREMENT OF SERVICE DELIM	MOVE	HERE THE SECTION	TIME	TIME	TIME	REQ'D-DIF	AGREED-DIFF	
1	ATLANTIC TRADER	IN .	203	00:01	00:30	00:30	00:29	00:00	
2	HUAL DURBAN	OUT	R	00:01	01:00	01:00	00:59	00:00	
3	ORANCE HORIZON	IN	R	01:00	02:00	02:00	01:00	00:00	
1	SAPPIRE ACE	OUT	G	04:00	04:00		00:00	00:00	_
5	UBS SAVANNA	IN	C.	06:00	06:30		00:30	00:00	
3	TUG SALVALANT	OUT	EBH "	06:00	06:30		00:30	00:00	
7.	MSC ULSAN	OUT	108	07:00	07:00		00:00	00:15	
3	MAERSK NEUSTADT	IN	108	08:00	08:00		00:00	00:15	
)	BOW. PIONEER	SHIFT	SRJ1 - E/D	08:00	08:00		00:00	00:20	
0	CSAV NINGBO	OUT	106	08:00	09:30		01:30	00:00	
11	SNOW CRYSTAL	IN	Ō	09:30	09:30		00:00	00:00	
	VALERIA	IN	MW9	10:00	10:00	10:00	00:00	00:00	_
	HANSA LAUENBURG	IN	106	11:00	11:00	11:15	00:00	00:15	_
	PATRIOT R	IN	MW10	11:00	11:00		00:00	00:20	_
	DUBURG	OUT	200	13:00	13:00	13:00	00:00	00:00	
	TROYBURG	SHIFT	IV9 - 200	14:00	15:00	15:00	01:00	00:00	_
17	SILVERFJORD	OUT	F	15:00	15:00	15:00	00:00	00:00	_
	SIRIUS	IN	IV9	15:00	15:00	15:00	00:00	00:00	
20	CEC.ACTION	IN	MW5	15:30	15:30	15:30	00:00	00:00	
21	ORANCE HORIZON	OUT	Q/R	16:00	16:00	16:00	00:00	00:00	
22	JOLLY ROSSO	IN	F	18:00	18:00	18:00	00:00	00:00	
23	SAM RATULANGI	TOUT	205	18:00	18:00	18:00	00:00	00:00	
24		OUT	Q/R	18:00	19:30	19:30	01:30	00:00	_
25	NYK ESTRELA	IN	205	WBA	19:30	19:30	#VALUE!	00:00	
26	MULUNGISI	OUT	P	21:00	20:00	20:00	#######################################		
27		IN	103	18:00	21:00	21:00	03:00	00:00	
28		OUT	IV9	22:00	22:00	22:00	00:00	00:00	
29							•		
30						T			
31								·	
32	· · · · · · · · · · · · · · · · · · ·								
33						1	1		
									•
					· ·				
							1 :		
			-						
			:			1			
			-						
			·			· ·	1		
	·			1,,					
						1			-

.

3	MEASUREMENT OF SERVIC VESSEL	HEVELS -	BERTH	REQ'D	AGREED	SERVE	AGREED	SERVED	REMARKS
	MICHAEL SEA	MOVE	BEIX	TIME	TIME	TIME		AGREED-DIF	
N'OF	SWIFT SURE	IN	TIV1	00:01	00:01	00:01	00:00	AND THE PERSON NAMED OF TAXABLE PARTY.	
	MSC GABRIELLA	OUT	109	02:00	04:00	04:00		00:00	,,,,,,
	TROYBURRG	OUT	200	03:00	03:00	03:00	00:00	00:00	·
	GREAT BLOSSOM	OUT	D	06:00	06:00	06:00	00:00	00:00	
	CMA CGM JAGUAR	OUT	105	06:00	06:00	06:00	00:00	00:00	
	TUG SALVIGOR	IN	EBH	06:00	06:00	06:00	00:00	00:00	
	ТОТО	OUT	DORMAC	06:00	06:00	06:00	00:00	00:00	
	MERIOM DREAM	OUT	IV2	07:00	07:00	07::00	00:00	00:00	-
-	STOLT MARKLAND	IN	IV2	08:00	08:00	07:30	00:00	#######################################	
)	CSCL LONG KOU	1N	105	07:00	08:00	08:30	01:00	00:30	
ì	CSCL SILVER FERN	IN	200	09:30	09:30	09:30	00:00	00:00	
2	THOR ENDERVOUR	OUT	IV3	10:00	10:00	10:00	00:00	00:00	
3	MAYA PRINCESS	SHIFT	E - 104B	10:00	10:00	10:00	00:00	00:00	
4	WAPPEN VON BREMEN	SHIFT	102 - D	10:00	11:30	11:30	01:30	00:00	
4	ROBERTO . C	OUT	MW2	11:00	11:30	11:30	00:30	00:00	
5	SWIFT SURE	OUT	IV1	11:00	12:30	12:30	01:30	00:00	
<u></u>	CEC VISION	OUT	MW13	11:00	12:30	12:30	01:30	00:00	
7	HONETSU DELIGHT	OUT	MW8	. 12:00	12:30	12:30	00:30	00:00	
8	ALBERTA	IN	MW2	12:30	13:30	13:30	01:00	00:00	
9	CRIMSON MARS	IN	MW8	13:30	14:00	14:00	00:30	00:00	
0	MAYA PRINCESS	OUT	104B	16:00	16:00	15:30	00:00	#######################################	
1	BIO BIO	OUT .	MW11	14:00	16:30	16:30	02:30	00:00	_
2	IBN MOANTAZ	IN	JV9	18:00	18:00	18:30	00:00	00:30	_
3	PEMBA	IN	MW12	18:00	18:00	18:30	00:00	00:30	
4	NYK ESTRELLA	OUT	205	18:00	18:00	18:30	00:00	00:30	
5	MOL SPRINGBOK	IN	205	18:00	19:00	20:00	01:00 1	01:00	SHIPPING MOVEMENT
6	FU PIN SHAN	IN	102	18:00	19:00	20:00	01:00	01:00	SHIPPING MOVEMENT
7	UBC SAVANNAH	OUT	C	21:00	21:00	20:30	00:00	#######################################	E .
28	MSC MAYA	IN	N	18:00	21:00	21:30	03:00	00:30	TUGS

. .

30					,	
31						
32					·	
33						
34						
35						
36						
37					_	
38						
39		•				
40				1		

MEASUREMENT OF SERVICE DELIVERY 05 SEPTEMBER 2006

	VESSEL VESSEL				·	SERVE	AGREED	SERVED	REMARKS
		MOVE	Partie Contraction Contraction in Printing State Con-		TIME			AGREED-DIP	
1	RAINBOW	OUT	IV5	00:01	00:01	23:30	00:00	23:29	
	ADRITIS	IN			01:00		and the same of th	00:00	
3	IBN MOANTAZ	OUT	IV9	06:00	06:00	06:00	00:00	00:00	
4	MAERSK NEUSTADT	OUT	108	06:00	06:00	06:00	00:00	00:00	
5	WADI HALFA	IN	BCA2	06:00	07:00	07:00	01:00-1	00:00	TUG & PILOT
6	MSC GENEVA	IN	108	08:00	08:00	08:00	00:00	00:00	
7	TUG SALVIGOR	OÙT	EBH	08:00	08:00	08:00	00:00	00:00	
8	STOLT FALCON	IN	MW3	09:00	09:00	09:00	00:00	00:00	· ·
9	FU PIN SHAN	OUT	102	09:00	09:00	09:00	00:00	00:00	
10	PIPER	SHIFT	DOC-SH24	09:00	09:00	09:00	00:00	00:00	
11	SHEARWATER	SHIFT	DOC-MW14	09:00	09:00	09:00	00:00	00:00	
12	MSC ANNA	IN	109	09:00	09:00	09:00	00:00	00:00	
13	BOW PIONEER	OUT	EL/DOCK	12:00	12:00	12:00	00:00	00:00	
14	CEC ACTION	OUT	MW5	12:00	12:00	12:00	00:00	00:00	
15	CONTI ASIA	IN	102	12:00	12:00	12:00	00:00	00:00	
16	SAF ILLOVU	OUT	202	13:00	13:00	13:00	00:00	00:00	
17	SUJITRA NAREE	IN	MW7	11:00	13:00	13:00	02:00	00:00	TUG & PILOT
18	MOL WISH	IN	202	13:00	13:00	13:00	00:00	00:00	
19	FRS ALGOA	ÍΝ	С	13:00	13:00	13:00	00:00	00:00	
20	TUGELA	IN	E	12:00	15:00	15:00	03:00	00:00	TUG & PILOT
21	CEC ACTION	OUT	MW5	15:00	15:00	15:00	00:00	00:00	
22	BOW FLORA	OUT	IV4	15:00	15:00	15:00	00:00	00:00	
23	CHETTINAD TRADITION	OUT	103	15:00	16:00	16:00	01:00	00:00	
24	NOBLE SW	OUT	101	18:00	18:00	18:00	00:00	00:00	
25	STOLT MARKLAND	SHIFT	IV 4 - IV 2	18:00	18:00	18:00	00:00	00:00	
26	AVIONA	· IN	BCA4	18:00	18:00	18:00	00:00	00:00	
27	BALTIC SUN	IN.	O/P	18:00	19:30	19:30	01:30	00:00	
28	CMA CGM KAILAS	IN	106	18:00	20:30	20:30	02:30	00:00	
29	ATLANTIC TRADER	OUT	203	21:00	20:30	20:30	#######################################	# 00:00	
30	CAP CARMEL	IN.	203	WBA	21:30	21:30	#VALUE!	00:00	
31	KAHOK NAREE	IN	MW15	WBA	21:30	21:30	#VALUE!	00:00	

ſ	MEASUREMENT OF SER	VICE DELIV							
NO.		mercan manufacturing and a contraction of the last of	Continues of the Party of the P	The state of the s	AGREED				REMARKS
		MOVE	HOUSE DESIGNATION OF THE PARTY	THE RESERVE AND ADDRESS OF THE PARTY OF THE	THE PERSON NAMED IN COLUMN TWO IS NOT THE OWNER.	TIME	REQ'D-DIFF	AGREED-DIF	
					The second secon	01:30		00:00	
						01:30	02:00		SHIPPING MOVEMENT
Same and a						02:00	#######################################		
						03:30			SHIPPING MOVEMENT
			F		03:00	04:00			SHIPPING MOVEMENT
			109			06:00			TUG & PILOT
		IN	MW5		06:00		#VALUE!		TUG & PILOT
		IN	Q/R		06:00	06:00	00:00	00:00	
	ARISTIDIS .	OUT	IV5		08:00	08:00	00:00	00:00	
	BARGE PENNY	SHIFT	DMAC/104		07:00	07:00	00:00	00:00	
	DREDGGE PINNOCIH	SHIFT	DMAC/104	08:00	08:00	08:00	00:00	00:00	
12	F/V DONG WON 630	IN ·	MW4	08:00	08:00	08:00	00:00	00:00	
13	STOLT MARKLAND	OUT	IV6	12:00	12:00	12:00	00:00	00:00	_
14	MSC SHIELA	IN	B-EXT	12:00	12:00	12:00	00:00	00:00	
15	SEZELA	IN	109	12:00	12:00	12:00	00:00	00:00	· ·
16	TOPEKA	OUT	G	13:00	14:00	14:00	01:00	00:00	TUG DELAY
17	CONTI MALAGA	OUT	205	13:00	14:00	14:00	01:00	00:00	TUG DELAY
	MORNING POWER	IN	G	14:00	15:00	15:00	01:00	00:00	TUG DELAY
	CSAV MORUMBI	IN	205	14:00	15:00	15:00	01:00	00:00	TUG DELAY
20	BOW FIGHTER	IN	IV4	13:00	13:00	16:00	00:00	03:00	TUG DELAY
21	TAMPA BAY	OUT	202	18:00	18:00	18:00	00:00	00:00	
22	BOW LADY	IN	MW3/4	18:00	22:00	22:00	04:00	00:00	P/ BOAT-OOC-19:50 TO 21:40
23	QUEEN FLOWER	IN	F	18:00	22:00	22:00	04:00	00:00	P/ BOAT-OOC-19:50 TO 21:40
24	MOL MONO	IN	202	WBA	19:00	22:00	#VALUE!	03:00	P/.BOAT-OOC-19:50 TO 21:40
25	STOLT FALCON	OUT	IV2	21:00	22:00	22:00	01:00	00:00	P/ BOAT-OOC-19:50 TO 21:40
23			,						
23				1.			-,		
23							,		
23									
23									
23									
23									
23									
23				,			·		
23							ŧ		
23									
23									
23									
23			:						

VESSEL	TYPE	BERTH	EPTEMBER		SERVE	AGREED	SERVED	REMARKS
	MOVE		TIME	TIME	TIME	REQID-DIFF		
ORIENT STRIDE	IN	C	00:01	00:01	00:01	00:00	00:00	200 (190 and 190 and 1
CSAV SAO PAULO	IN	105	01:00	01:00	01:30	00:00	00:30	SHIPPING MOVEMENT
JORGEN LAURITZEN	IN	P	01:00	01:00	01:30	00:00	00:30	SHIPPING MOVEMENT
MORNING POWER	OUT	G	02:00	03:00	04:00	01:00	01:00	SHIPPING MOVEMENT
PATRIOT - R	OUT	MW10	.04:00	04:00	04:00	00:00	00:00	
FED MATTAWA	OUT	MW5	06:00	06:00	06:00	00:00	00:00	
MAERSK WILLOW	OUT	R	07:00	07:00	07:00	00:00	00:00	
TUGELA ·	SHIFT	D-E	06:00	06:00	06:00	00:00	00:00	
DA QING	IN	D	07:00	07:30	07:30	00:30	00:00	
DELMAS TOURVILLE	OUT	106	08:00	08:00	08:00	00:00	00:00	
DORIA	OUT	200	09:00	08:00	09:00	***************************************		
NICOLAS	IN	MW5	07:00	09:00	09:15	02:00	00:15	
QUEEN FLOWER	OUT	F	09:00	09:30	09:30	00:30	00:00	
MAERSK CONSTANIA	OUT	204	12:00	12:00	11:30	00:00	###########	
F/V WAKA SHIRO MARU 8	IN	MW12	08:00	11:30	11:30	03:30	00:00	
MSC ANGOLA	IN ·	200	10:00	11:30	11:30	01:30	00:00	
FAITH 1	IN	204	12:30	12:30	13:30	00:00	01:00	
VEGA DIAMOND	IN	106						
MSC GENEVA	OUT	108	09:00	14:00	14:00	05:00	00:00	
			12:00	15:30	15:30	03:30	00:00	-
ALBERTA	OUT	MW2	18:00	18:00	18:00	00:00	00:00	· · · · · · · · · · · · · · · · · · ·
AVIONA	OUT	BCA 4	18:00	18:00	18:00	00:00 ;	00:00	
MSC MAYA	SHIFT	N - 108	18:00	20:00	20:00	02:00	00:00	
CSAV MORUMBI HA HI HE	OUT	205 205	19:00	20:00	20:00	01:00 :	00:00	
WAPPEN VON BREMEN	OUT	1V8	21:00	21:00	21:00	00:00	00:00	
BALTIC SUN	OUT	O/P	21:00	21:00	22:00	00:00	01:00	
ENTERPRISE	OUT	104A	22:00	22:00	22:00	00:00	00:00	
QUADULUPE	IN	IV8	22:00	22:00	23:00	00:00	01:00	
SOUTHERN UNITY	IN	IV5	20:00	21:30	21:30	01:30	00:00	
S			į.					
2			i					
3			. (-					
1								· .
			i	<u>'</u>				

- [MEASUREMENT OF SERVIC	E DELIVER	O9 SEPTEN	/IBER 2006	i				
NO.	VESSEL	TYPE	BERTH	REQ'D	AGREED				REMARKS
		MOVE		TIME	TIME		REQ'D-DIFF	AGREED-DIF	Francis e Signatura
		IN	R	01:00	01:00	01:00	00:00	00:00	
		IN.	G	18:00	23:00	02:30	05:00	#######################################	WIND
			101	01:00	02:00		01:00	00:00	
			104	02:00	03:00		01:00	00:00	
		ĬŇ	MW11	06:00	06:00	06:00	00:00	00:00	
	VEGA DIAMOND	OUT	106	06:00	06:00	06:00	00:00	00:00	
7.	BOW LADY	SHIFT	MW3 - IV2	01:00	06:00	06:00	05:00	00:00	SHIPPING MOVEMENT
7	CSCL FUSHOO	IN	106	07:00	08:00	08:00	01:00	00:00	
8	F/V WAKASHO MARU 108	IN	MW12.	06:00	06:00	08:00	00:00	02:00	
9	F/V KIN SHAN 6	SHIFT	B - SRJ 2	09:00	09:00	09:00	00:00	00:00	
10	PROTEA	IN	N14/15	09:00	09:00	09:00	00:00	00:00	
11	CRIMSON VENUS	IN	IV3	15:00	15:00	15:00	00:00	00:00	~
12	KUISEB	!N	M	16:00	16:00	16:00	00:00	00:00	
13	BOW FIGHTER	OUT	IV 4	15:00	15:00	15:00	00:00	00:00	.:
14	F/V DONG WON 630	OUT	MW1	15:00	15:00	15:00	00:00	00:00	
15	JAG PRATAP	OUT	IV7	18:00	18:00	18:00	00:00	00:00	·
16	MOL MONO	OUT	202	18:00	18:00	18:00	00:00	00:00	
17	OCEAN D	IN	102	18:00	18:00	19:20	00:00	01:20	
	GAS EMPEROR	-	IV 7						
18		IN		19:00	19:30	19:30	00:30	00:00	
19	MOMBASA STAR	IN	202	19:00	21:10	21:10	02:10	00:00	
20	CMA CGM KIWI	IN .	1V-1	20:00	21:30	21:30	01:30	00:00	
21	DELMAS CAMEROUN	OUT	101	21:00	22:30	22:30	01:30	00:00	·
22	DA QING	OUT	D	20:00	23:30	23:30			· ·
23	<u> </u>								
24									
25									·
26					•				<u> </u>
27							-		
28									
29					·				
30					_				
31				_			<u>:</u>	-	<u>'</u>
32		<u> </u>			-				
31	· · · · · · · · · · · · · · · · · · ·						· ·	-	
32		+	 				 - : -	-	
33		-	 	-			, 1		<u> </u>
			_	_		+		 	
	· · · · · · · · · · · · · · · · · · ·	1		-				+	-
			_				1		
33									

i

١	MEASUREMENT OF SERVICE D	ELIVERY 1	SEPTEMBE	R 2006	1	1	1	
NO.	VESSEL	TYPE	BERTH	REQ/D	AGREED			SERVED REMARKS
	MEASUREMENT OF SERVICE DELI	VIMOVE		TIME	TIME	TIME	REQ'D-DIFF	AGREED-DIFF
1	MODERN DRIVE	OUT	G	00:01	00:01	00:01	00:00	00:00
2	ZE HAI 128	IN	MW2	00:30	00:30	00:30	00:00	00:00
3	SAFM NOMAZWE	OUT	203	00:01	00:30	00:30	00:29	00:00
4	CASV RIO PAULA	OUT	105	00:01	01:40		01:39	00:00
5	DURBAN BRIDGE	IN	203	01:30	01:30	01:30	00:00	00:00
6	HIGH WIND	OUT	IV 4	00:01	02:30	02:30	02:29	00:00
7	LYDIA OLDENDORFF	IN	105	02:40	03:00	03:00	00:20	00:00
	FAITH 1	OUT	204	04:00	04:00	04:00	00:00	00:00
	NED CLEMENT	. IN	204	06:00	06:00	06:00	00:00	00:00
	MSC ANGOLA	OUT	200	06:00	06:00	06:00	00:00	00:00
	CMA CGM KIWI	OUT	IV1	06:00	06:00	06:00	00:00	00:00
	AN LONG JIANE	IN	101	06:00	07:30	07:30	01:30	00:00
	HA NI HE	OUT	205	07:00	07:30	07:15	00:30	############
	CAPE FORBY	IN	200	08:00	08:00	07:50	00:00	#############
15	BOW LADY	OUT	IV2	09:00	09:00	08:30	00:00	######################################
16	KOTA MESRA	IN	205	09:00	09:00	09:00	00:00	00:00
17	SONGO	IN	MW12	09:00	09:00	09:00	00:00	00:00
19	ENTEPRISE	OUT	N	10:00	10:00	09:55	00:00	################
20	BOW FAITH	IN	IV4	11:00	10:30	10:30	##############	
21	FN SEA LION	IN	MW1	08:00	11:00	11:00	03:00	00:00
. 22	OCEAN D	OUT	102	12:00	11:30	11:30	#######################################	
23	MSC DANIELA	IN	MW6	13:00	13:00	12:35	00:00	##############
24	MSC SELIN .	IN	В	14:00	14:30	14:30	00:30	00:00
25	F/V WAKAKA SHIO	OUT	MW12	15:00	15:00	14:30	00:00	###########
26	AN LONG JIANG	OUT	1.01	16:00	16:00	15:30	00:00	##########
27	JORGEN LAURITZN	OUT	P	16:00	16:00	15:45	00:00	##########
28	OCEAN D	OUT	102	18:00	18:00	18:00	00:00	00:00
29	ASTRA	IN	O/P	18:00	18:00	18:00	00:00	00:00
30								·
31								
32								
33							· 1	
				3.			<u>'</u>	
,	<u> </u>							
L_								<u></u>
_						. •		
	· · · · · · · · · · · · · · · · · · ·							
_								
						<u> </u>		
								·

	MEASUREMENT OF SERVICE		SEPTEMBER	2006		4 4			
Ο.	WESSEL	TYPE		REQ'D	AGREED				REMARKS
	HARDERSON OF THE AMERICAN PROPERTY AND ASSESSMENT OF THE ASSESSMENT	MOVE		TIME	TIME	THE POST AND THE PARTY.	REQ'D-DIFF		Harania (Carana)
	SAFM TÜĞELA	IN	The state of the s	00:01	00:01	00:01	00:00	00:00	
	MOMBASA STAR	OUT		23:00	00:01	00:01		00:00	
	WADI HALFA	SHIFT		02:00	02:000	02:00	#VALUE!	#VALUE!	
	JAMJUREE NAREE	IN	-	03:00	03:00	03:00	00:00	00:00	
	SEZELA	OUT	109	06:00	06:00	06:00	00:00	00:00	
_	CAPE FORBY	OUT	200	06:00	06:00	06:00	00:00	100:00	
	LYDIA OLDENDORFF	OUT	105	06:00	06:00	06:00	00:00	00:00	
_	DELFINAKI	SHIFT		06:00	06:00	06:00	00:00	00:00	
	AS SALAAM	OUT	SRJ1	07:00	07:00	07:00	00:00	00:00	
0.	MSC ANNA	IN	109	08:00	08:00	08:00	00:00	00:00	
1	MSC SANTHYA	IN	200	08:00	08:00	08:00	00:00	00:00	
2	CMA CGM LASTROLABE	IN	105	08:00	08:00	08:00	00:00	00:00	
3	NDS PROGRESS	IN	F	06:00	10:30	10:30	04:30	00:00	SHIPPING MOVEMENT
4	F/V CHIEN CHUAN 6	IN	N	08:00	10:00	10:00	02:00	00:00	SHIPPING MOVEMENT
4	F/V SHNU CHANG 6	IN	N	09:00	11:00	11:00	02:00	00:00	SHIPPING MOVEMENT
5	CLIPPER VICTORIA	IN	103	07:00	09:00	09:00	02:00	00:00	SHIPPING MOVEMENT
6	NORDIC BAY	IN	0	10:00	10:00	10:00	00:00	00:00	
7	CRIMSON MARS	OUT	MW8	08:00	10:00	10:00	02:00	00:00	SHIPPING MOVEMENT
8	CSCL FUZHOU	OUT	106	08:00	10:00	10:00	02:00	00:00	SHIPPING MOVEMENT
9	CRIMSON VENUS	SHIFT	IV3 - MW8	12:00	12:00	12:00	00:00	00:00	
0	KOTA MESRA	OUT	205	12:00	12:00	12:00	00:00	00:00	
:1	CRIMMHSCHAU	IN	MW9	08:00	12:00	12:00	04:00	00:00	SHIPPING MOVEMENT
22	MOL CULLINAN	IN	205	15:00	15:00	15:00	00:00	00:00	
23	F/V NOVOS HORIZONTOS	IN	MW4	12:00	15:00	15:00	03:00	00:00	SHIPPING MOVEMENT
4	F/V VICTORY 1	IN	N	12:00	15:00	15:00	03:00	00:00	SHIPPING MOVEMENT
25	SUJITRA NAREE	OUT	MW7	13:00	14:00	14:00	01:00	00:00	SHIPPING MOVEMENT
26	GUADA LUPE	OUT	IV8	13:00	15:00	15:00	02:00	00:00	SHIPPING MOVEMENT
27	GAS EMPEROR	OUT	IV7	15:00	16:00	16:30	01:00	00:30	SHIPPING MOVEMENT
28	DURBAN BRIDGE	OUT	203	15:00	16:00	16:00	01:00	00:00	SHIPPING MOVEMENT
29	SONGO	OUT	MW12	14:00	16:00	16:00	02:00	00:00	SHIPPING MOVEMENT

vi.

1

30	F/V WAKASHIO MARU 108	OUT	MW12	15:00	16:00	16:00	01:00	00:00	SHIPPING MOVEMENT
31	COMMODORE	O.UT	100	18:00	18:00	18:00	00:00	00:00	
32	BOW FAITH	SHIFT	IV4 - IV7	18:00	18:00	18:00	00:00	00:00	
33	TUGELA	SHIFT	E - IV7	18:00	18:00	18:00	00:00	00:00	
34	ATHLOS	IN	101	19:20	19:20	19:20	00:00	00:00	
35	PANAGA	IN	102	19:20	19:20	19:20	00:00	00:00	
36	AFRICN JAGUAR	IN	MW3	20:30	20:30	20:30	00:00	00:00	
37	ORIENT STRIDE	OUT	C	20:00	21:00	21:00	01:00	00:00	
38	NDS PROSPERITY	IN	MW11	18:00	21:00	21:00	03:00	00:00	SHIPPING MOVEMENT
39	MSC MAYA	OUT	108	22:00	22:00	22:00	00:00	00:00	,
40	NIKOLAS	OUT	MW5	20:00	22:20	22:20	02:20	00:00	SHIPPING MOVEMENT
41	ZE HAI 128	OUT	MW2	22:00	23:30	23:30	01:30	00:00	
42	MSC FLORIDA	IN	108 .	23:00	23:30	23:30	00:30	00:00	
43									

MEASUREMENT OF SERVICE DELIVERY 12 SEPTEMBER 2006

	MESSEL	TYPE	Berth	REQ'D	AGREED			Contract the second of the sec	REMARKS
		MOVE	mason subject that	TIME	TIME	TIME	REQ'D-DIFF	AGREED-DIF	
1 ·	LONG AN CHENG	IN	MW13	02:00	02:00	02:00	00:00	00:00	
2	GREY FOX	TN	E	02:00	02:00	02:00	00:00	00:00	
3	JAMJUREE NAREE	OUT	BCA 2	04:00	04:00	04:00	00:00	00:00	
4	ASTRA	OUT	O/P	04:00	04:00	04:00	00:00	00:00	
5	KUISEB	OUT	M	06:00	06:00	06:00	00:00	00:00	
6	BRITISH SECURITY	IN	IV8	06:00	06:00	06:00	00:00	00:00	
7	USNS FISHER	IN	104	08:00	08:00	08:00	00:00	00:00	
8	NED CLEMENT	OUT	204	08:00	08:00	07:30	00:00	#######################################	
9	PANAGIA	OUT	102	06:00	06:00	08:50	00:00	02:50	TUGS
10	ARTEMON	IN	IV3	06:00	07:00	10:12	01:00	PARTY CONTRACTOR CONTR	TUGS
11	TUG FAIRMOUNT	IN	102	07:00	10:00	10:00	03:00	00:00	TUGS
12	ATHLOS	OUT	101	09:00	09:00	10:30	00:00	01:30	B/STAFF
13	KOTA GEMBIRA	IN	204	10:00	11:30	11:30	01:30	00:00	
14	KANOK NAREE	OUT	MW15	10:00	11:30	11:30	01:30	00:00	
15	OCEAN PEARL	IN	IV1	140011th	06:00	13:00	#VALUE!	07:00	BOUY 1 IV OOC - TUGS
16	F/V ESCUALO	IN	N	12:00	12:00	11:30	00:00	#######################################	
17	IMPERLUS	IN:	MW5	14:00	14:00	14:00	00:00	00:00	
18	TUGELA	OUT	203	15:00	15:00	15:00	00:00	00:00	
19	CAP SALINAS	IN	203	15:00	15:00	15:00	00:00	00:00	
20	F/V SAN CARLOS 3	OUT	SRJ 2	15:00	16:00	16:00	01:00	00:00	
21	DIMITRIOSS	IN	BCA2	06:00	11:00	16:00	05:00	05:00	SHIPPING MOVEMENT / TUGS
22	PRIMAVERA	.IN	MW7	09:00	10:00	18:00	01:00	08:00	TUGS & PILOTS
23	STELLENBOSCH	1N	C	12:00	13:00	18:00	01:00	05:00	TUGS & PILOTS
24	TUG FAIRMOUNT GLACIER	IN	102	19:00	19:00	19:00	00:00 · ;	00:00	
25	MSC SHEILA	OUT	В	18:00	20:00	20:00	02:00	00:00	TUGS & PILOTS
26	MSC JAVA	IN	В	18:00	21:00	21:00	03:00	00:00	TUGS & PILOTS
27	TUG FAIRMOUNT GLACIER	TUÖ	102	19:00	20:00	20:00	01:00	00:00	TUGS & PILOTS
28	FU YU SHAN	IN	M	19:00	21:00	21:00	02:00	00:00	TUGS & PILOTS
29	OCEAN PEARL	OUT	IV1	22:00	22:00	22:00	00:00	00:00	

00:00 22:00 00:00 22:00 22:00 109 100 T 30 MSC ANNA 31

APPENDIX 7

Ethical Clearance



RESEARCH OFFICE (GOVAN MBEKI CENTRE)
WESTVILLE CAMPUS
TELEPHONE NO.: 031 – 2603587
EMAIL : ximbap@ukzn.ac.za_____

27 NOVEMBER 2006

MR. RM GARDNER (204517332) GRADUATE SCHOOL OF BUSINESS

Dear Mr. Gardner

ETHICAL CLEARANCE APPROVAL NUMBER: HSS/06751A

I wish to confirm that ethical clearance has been granted for the following project:

"Bunker callers to the Port of Durban - A research into how to regain this lost business"

Yours faithfully

MS. PHUMELELE XIMBA RESEARCH OFFICE

cc. Fact ty Office (Christel Haddon)cc. Supervisor (Prof. W Geach)